



COLLECTION





THE COLLECTION

Fantasy meets function in this range of beautifully crafted and engineered radiators. Each design is a statement, a sculptural addition to contemporary interiors that also delivers outstanding performance.

INNOVATION

We are renowned for creating stylish, sleek & artistically stunning radiators and heating products, guaranteed to add a dash of flawless fashion to your space.

TECHNIQUE

Our products have been designed and developed using state-ofthe-art production techniques, combining beauty with heating efficiency and durability.

INSPIRATION

Our top-class team of designers have been inspired by a range of themes, from nature to architecture to art and beyond.

WARRANTY

Our commitment to quality is backed by a 20-year warranty for the AEON Stainless Steel Collection & a 10-year warranty for the AEON Aluminium Collection.

SYMBOL GUIDE	9
BATHROOM COLLECTION	10
TOWER COLLECTION	96
SIGNATURE COLLECTION	108
LIFESTYLE COLLECTION	158
ALUMINIUM COLLECTION	182
VALVES & ACCESSORIES	192
COMPATIBILITY CHART	204
FULLY ELECTRIC READY HEATED TOWEL RAIL INFORMATION	206
COLOURS & FINISHES	208
BASIC HEAT LOSS CALCULATOR	210
QUALITY & PERFORMANCE	211
DELIVERY & RECEIPT OF GOODS	212
GLOSSARY	213
TERMS & CONDITIONS	214

BATHROOM TOWEL RAILS

ARCANE 12





BOSPORUS 18

CALDER 20











CAPADOCCIA 22

CAT LADDER 24

CENGIZ 26

CLIPPER 28

COFFER 30











COMBE 32

ECONOX 34

ELLIPS 36

F-BAR 38

T-BAR 39











FATIH 40

G-TYPE 42

GALLANT 44

GALLIPOLI 46

HELIO 48

LINX

58











HONEYCOMB 50



KAPTAN

KARNAK 54

LABREN 56









MAZE	
60	

PANACEA BATH 62

PETIT 64

SALUTA 66

SEREN 68











SERHAD 70

SERIF 72

SIESTA 74

STILE 76

S-TYPE 78











TEMPEST 80

TORA 82

TROGON 84

ZENITH

94

TUBO 86

TUDOR 88











VERA 90





WINDSOR





TOWER RADIATORS

ALIEN 98



ECSTASY 100



SPEIRA 102



STANZA 104



TRUVA 106



SIGNATURE COLLECTION

ABACUS 110



ACHERON 112



ARMADA 114



BAMBOO 116



DALYA 118



ELIXIR 120



GRANDEUR 122



LOKUM 124



MARBELLA 126



PANACEA MIRROR

134

MADONNA 128



MARION 129

PODIUM



OTTOMAN 130



SKUALL

140



PANACEA E

SUMELA 142



SUPRA DOUBLE 144



PEGASUS

SUPRA SINGLE 146












SUPRA TRIPLE 147



TARDIS 148



TIRENDAZ 150



TWISTER 152



WAVE 154



ZIGZAG 156



LIFESTYLE COLLECTION

ARAT E 160

MERIDIEN

170



ARAT L 162



MYSTIC L

171

164

IMZA



MYSTIC E 172



KARE 166



RENDE 174



LUNAR 168



SOFI 176



STRIA 178



VENETIAN 180



ALUMINIUM RADIATORS

FLUENT 184

PLANET MOON SESRIEM

188

STARGATE 190

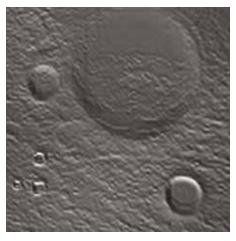

















SYMBOL GUIDE



FINISH GUIDE

GS	Gold Brushed Matt PVD	Р	Polished
BKS	Black Brushed Matt PVD	S	Brushed Matt
BS	Bronze Brushed Matt PVD	W	White RAL 9016
ABS	Antique Bronze Brushed Matt PVD	С	Chrome
cus	Copper Brushed Matt PVD	N	Nickel
RGS	Rose Gold Brushed Matt PVD	G	Gold
GP	Gold Polished PVD	В	Black
ВКР	Black Polished PVD	+	Additional Finish Options Available
ВР	Bronze Polished PVD	RAL	Available in RAL Colours
ABP	Antique Bronze Polished PVD	SP	Alternating Brushed Matt & Polished
CUP	Copper Polished PVD	GSP	Alternating Gold Brushed Matt & Polished PVD
RGP	Rose Gold Polished PVD	BKSP	Alternating Black Brushed Matt & Polished PVD
TG	Anodised - Textured Grey	BSP	Alternating Bronze Brushed Matt & Polished PVD
TS	Anodised - Textured Silver	ABSP	Alternating Antique Bronze Brushed Matt & Polished PVD
AG	Anodised Gold	CUSP	Alternating Copper Brushed Matt & Polished PVD
ТВ	Anodised - Textured Bronze	RGSP	Alternating Rose Gold Brushed Matt & Polished PVD

[©] Pitacs Limited 20

Please note: All pricing stated is excluding VAT. As a continually evolving design development, we reserve the right to change product specifications without prior notice. All mentioned products are subject to misprints. For the consequences of misprints, no liability is accepted. This issue supersedes all previous editions. Prices published 1st August 2021.

Where multiple fuel options are available, price stated refer to a product suitable for Hot Water (H). Electric (E) and Dual Fuel (D) options require additional elements; please contact AEON for a quote







ARCANE	12	KARNAK	54
ATILLA	14	LABREN	56
BOLERO	16	LINX	58
BOSPORUS	18	MAZE	60
CALDER	20	PANACEA BATH	62
CAPADOCCIA	22	PETIT	64
CAT LADDER	24	SALUTA	66
CENGIZ	26	SEREN	68
CLIPPER	28	SERHAD	70
COFFER	30	SERIF	72
COMBE	32	SIESTA	74
ECONOX	34	STILE	76
ELLIPS	36	S-TYPE	78
F-BAR	38	TEMPEST	80
T-BAR	39	TORA	82
FATIH	40	TROGON	84
G-TYPE	42	TUBO	86
GALLANT	44	TUDOR	88
GALLIPOLI	46	VERA	90
HELIO	48	WINDSOR	92
HONEYCOMB	50	ZENITH	94
KAPTAN	52		

20 YEARS WARRANTY

FULLY ELECTRIC READY Options available

ARCANE	12	STILE	76
CALDER	20	VERA	90
FCONOX	34		

12 MONTHS WARRANTY



ARCANE

Encompassing both style and simplicity, Arcane brings industrial chic to the classic towel rail. Sleek horizontal bars emanate luxury and warmth, perfect for the modern bathroom.

					٨	SS 1ATERIAL	SP# FINISH	WORK	10# ING PRESSUR	120 °C E WORKING TEMP	OC OPEN/CLC SYSTEM	SED M	V OUNTING POS.	20 YEARS WARRANTY
PRODUCT NAME	C	IMENSION	IS	PIPE CENTRES	FUEL OPTIONS	PIPES OR SECTIONS	HEAT C				AVAILABLE FI	NISHES		
	Height mm	Length mm	Depth mm	mm	E/H/D		BTU	Watts	Brushed Matt S	Brushed Matt PVD GS, BS, ABS, CUS, RGS	Brushed Matt PVD Black BKS	Polished P	Polished PVD GP, BP, ABP, CUP, RGP	Polished PVD Black BKP
ARC055	560	560	100	500	E/H/D	3	523	153	/	✓	/	1	/	/
ARC085	810	560	100	500	E/H/D	4	696	204	/	/	/	/	/	/
ARC105	1060	560	100	500	E/H/D	5	869	255	/	/	/	/	/	/
ARC125	1260	560	100	500	E/H/D	6	1026	300	/	/	/	/	/	/
ARC155	1660	560	100	500	E/H/D	7	1248	366	/	/	/	/	/	/
ARC056	560	660	100	600	E/H/D	3	572	167	/	/	/	/	/	/
ARC086	810	660	100	600	E/H/D	4	761	223	/	/	/	/	/	/
ARC106	1060	660	100	600	E/H/D	5	951	278	/	/	/	/	/	/
ARC126	1260	660	100	600	E/H/D	6	1124	329	/	/	/	/	/	/
ARC156	1660	660	100	600	E/H/D	7	1363	399	/	/	/	1	1	/

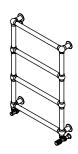


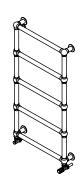
SS	SP+	V	12 MONTHS
MATERIAL	FINISH	MOUNTING POS.	WARRANTY

· ·			· ·												
PRODUCT NAME		DIMENSION	IS	WALL TO FACE	ELECTRIC POWER	PIPES OR SECTIONS	AVAILABLE FINISHES								
	Height mm	Length mm	Depth mm	mm	Watts		Brushed Matt S	Brushed Matt PVD GS, BS, ABS, CUS, RGS	Brushed Matt PVD Black BKS	Polished P	Polished PVD GP, BP, ABP, CUP, RGP	Polished PVD Black BKP			
ARC055HE150	560	560	100	100	150	3	/	/	/	/	/	/			
ARC085HE300	810	560	100	100	300	4	1	/	/	/	/	/			
ARC105HE300	1060	560	100	100	300	5	/	/	/	/	/	/			
ARC125HE400	1260	560	100	100	400	6	/	/	/	/	/	1			
ARC155HE400	1660	560	100	100	400	7	1	/	/	/	/	1			
ARC056HE150	560	660	100	100	150	3	/	/	/	/	/	1			
ARC086HE300	810	660	100	100	300	4	/	/	/	/	/	1			
ARC106HE300	1060	660	100	100	300	5	/	/	/	/	~	1			
ARC126HE400	1260	660	100	100	400	6	1	/	/	/	/	/			
ARC156HE400	1660	660	100	100	400	7	1	/	~	/	/	/			

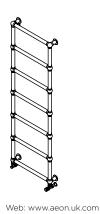
ARCANE TECHNICAL DRAWINGS











Tvailable FINISHES STANDARD FINISHES





We recommend the 3 Bar Safety Valve for all ELECTRIC ONLY (E) products. Dual Fuel is possible either by use of "T" piece and radiator valve or by use of ONE850 or ONE851 (4 way valve)

Atilla is available in Brushed Matt and Polished finishes.

MODEL SHOWN: AT5A15-S (Brushed Matt)



ATILLA

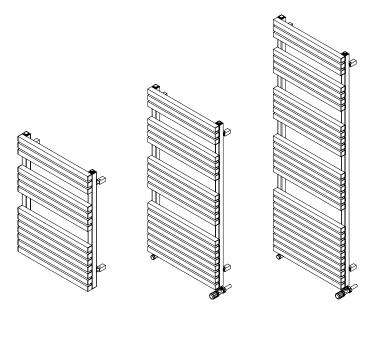
Reassuringly solid.

This contemporary, square towel rail brings warmth where it's needed. An essential element of the kitchen or bathroom, you'll find it co-ordinates beautifully with its surroundings.

				SS MATERIAL	SP	10# WORKING PF		120 °C WORKING TEMP.	OC OPEN/CLOSED SYSTEM	V 20 YEARS MOUNTING POS. WARRANTY
PRODUCT NAME	DIMENSIONS			PIPE CENTRES	FUEL OPTIONS	PIPES OR SECTIONS		Γ OUTPUT Γ ΔΤ 50	AVAI	LABLE FINISHES
	Height mm	Length mm	Depth mm	mm	E/H/D		BTU	Watts	Brushed Matt S	Polished P
AT5A7	710	500	60	470	E/H/D	14	2056	602	/	
AT5A10	1040	500	60	470	E/H/D	20	2937	860	/	/
AT5A15	1480	500	60	470	E/H/D	28	4112	1204	/	/



ATILLA TECHNICAL DRAWINGS





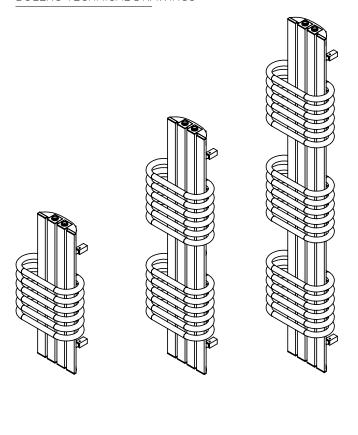
BOLERO

Reminiscent of its passionate Latino namesake, contemporary design blends bold, angular columns with curvaceous tubular bars. A perfect marriage of performance and beauty.

						SS MATERIA		P# NSH	1048 WORKING PRES	120 °C SURE WORKING 1	EMP. OPEN/	CLOSED STEM	W MOUNTING POS.	20 YEARS WARRANTY
PRODUCT NAME		DIMENSION	S	PIPE CENTRES	FUEL OPTIONS	PIPES OR SECTIONS		OUTPUT 1 50			AVAILABLE	FINISHES		
	Height mm	Length mm	Depth mm	mm	E/H/D		BTU	Watts	Brushed Matt S	Brushed Matt PVD GS, BS, ABS, CUS, RGS	Brushed Matt PVD Black BKS	Polished P	Polished PVD GP, BP, ABP, CUP, RGP	Polished PVD Black BKP
BOL1	630	300	150	50	E/H/D	10	1794	526	1	/	/	/	/	/
BOL2	1060	300	150	50	E/H/D	16	3311	971	/	/	/	/	/	/
BOL3	1500	300	150	50	E/H/D	22	4839	1419	/	/	/	/	/	/



BOLERO TECHNICAL DRAWINGS



Trailable FINISHES

STANDARD FINISHES





BRUSHED MATT PVD













POLISHED PVD















We recommend the 3 Bar Safety Valve for all ELECTRIC ONLY (E) products. Dual Fuel is possible either by use of "T" piece and radiator valve or by use of ONE850 or ONE851 (4 way valve)

MODEL SHOWN: BOS125-S (Brushed Matt)

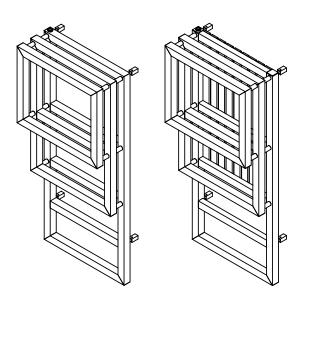
BOSPORUS

A new take on ladder-style heating. The airing shelf offers maximum convenience, while the bold design ensures a strong visual impact. You get the best of both worlds.

						SS MATERIAL	SP# FINISH		10# RKING PRESSUR	120 °C RE WORKING TEN	MP. OPEN/CL SYSTI	OSED.	V MOUNTING POS.	20 YEARS WARRANTY
PRODUCT NAME	1	DIMENSION	IS	PIPE CENTRES	FUEL OPTIONS	PIPES OR SECTIONS	HEAT C AT Δ				AVAILABLE FI	NISHES		
	Height mm	Length mm	Depth mm	mm	E/H/D		BTU	Watts	Brushed Matt S	Brushed Matt PVD GS, BS, ABS, CUS, RGS	Brushed Matt PVD Black BKS	Polished P	Polished PVD GP, BP, ABP, CUP, RGP	Polished PVD Black BKP
BOS125	1200	530	220	490	E/H/D	15	2148	630	/	/	/	/	/	/
BOSZ125	1200	530	220	490	E/H/D	24	4338	1272	/	1	1	/	/	/



BOSPORUS TECHNICAL DRAWINGS



CALDER

With effortless style, this stainless-steel towel rail with square tubes flatters any contemporary or traditional bathroom. With wide rung spacing for an abundance of towel hanging space, this luxury ladder boasts an elegant design.

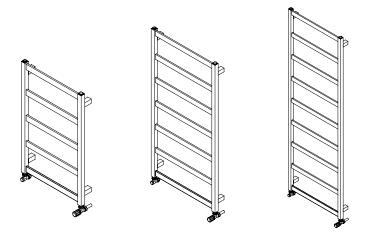
						SS MATERIA		PH NISH	8# WORKING PRES	95 SURE WORKIN	G TEMP. OPEI	C N/CLOSED YSTEM	V MOUNTING POS.	20 YEARS WARRANTY
PRODUCT NAME	С	IMENSION	IS	PIPE CENTRES	FUEL OPTIONS	PIPES OR SECTIONS		OUTPUT AT 50			AVAILABLE RAIL			
	Height mm	Length mm	Depth mm	mm	E/H/D		BTU	Watts	Brushed Matt S	Brushed Matt PV GS, BS, ABS, CUS, RGS	D Brushed Mat PVD Black BKS	t Polished P	Polished PVD GP, BP, ABP, CUP, RGP	Polished PVD Black BKP
CL5085	800	500	30	470	E/H/D	5	669	196	/	/	/	/	/	~
CL5127	1200	500	30	470	E/H/D	7	970	284	1	/	/	/	/	/
CL5189	1800	500	30	470	E/H/D	9	1346	394	1	/	/	1	/	/

Fully El	ectru	c Ru	ady						MA	SS ATERIAL	SP# FINISH	V MOUNTING POS	12 MONTHS WARRANTY
PRODUCT NAME	D	IMENSION	S	WALL TO FACE	ELECTRIC POWER	PIPES OR SECTIONS			AVAILABLI	E FINISHES	5		
	Height mm	Length mm	Depth mm	mm	Watts		Brushed Matt S	Brushed Matt PVD GS, BS, ABS, CUS, RGS	Brushed Matt PVD Black BKS		shed	Polished PVD GP, BP, ABP, CUP, RGP	Polished PVD Black BKP
CL5085HE150	800	500	30	85-95	150	5	/	1	/		/	/	/
CL5127HE300	1200	500	30	85-95	300	7	/	✓	1		/	/	1
CL5189HE400	1800	500	30	85-95	400	9	1	✓	1		/	/	✓


CALDER TECHNICAL DRAWINGS

We recommend the 3 Bar Safety Valve for all ELECTRIC ONLY (E) products. Dual Fuel is possible either by use of "T" piece and radiator valve or by use of ONE850 or ONE851. (4 way valve)

CALDER FULLY ELECTRIC: A 3 Bar Safety Valve (3BV) is provided with this product, which the customer should install once the towel rail is secured to the wall.





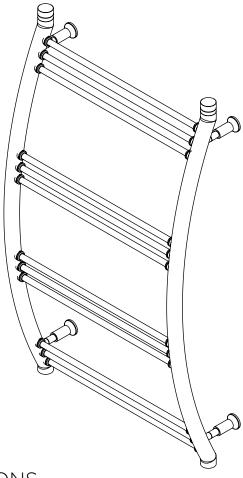


CAPADOCCIA

This stylish towel rail revels in its confident curves and slender proportions, complementing the contours of rounded basins and baths.

						ss MATERIAL	SP+ FINISH		10# KING PRESSU	120°C RE WORKING TEN	IP. OPEN/CL SYSTE	.OSED	W MOUNTING POS.	20 YEARS WARRANTY
PRODUCT NAME		DIMENSION	IS	PIPE CENTRES	FUEL OPTIONS	PIPES OR SECTIONS	HEAT C			AVAILABLE FINISHES				
	Height mm	Length mm	Depth mm	mm	E/H/D		BTU	Watts	Brushed Matt S	Brushed Matt PVD GS, BS, ABS, CUS, RGS	Brushed Matt PVD Black BKS	Polished P	Polished PVD GP, BP, ABP, CUP, RGP	Polished PVD Black BKP
CAP905	900	500	130	468	Н	12	900	264	/	1	1	/	/	/

CAPADOCCIA TECHNICAL DRAWING



CONFIDENT CURVES, SLENDER PROPORTIONS



CAT LADDER

Cat-like grace.

This purr-fectly designed towel rail climbs the wall with effortless style, while radiating enough heat to keep even the fussiest feline warm and content.

						SS MATERIAL	SP+ FINISH	WOR	104 KING PRESSUF	120 °C RE WORKING TEN	IP. OPEN/CL SYSTE	.OSED 1	V MOUNTING POS.	20 YEARS WARRANTY
PRODUCT NAME	D	IMENSION	IS	PIPE CENTRES	FUEL OPTIONS	PIPES OR SECTIONS	HEAT Ο AT Δ				AVAILABLE F	INISHES		
	Height mm	Length mm	Depth mm	mm	E/H/D		BTU	Watts	Brushed Matt S	Brushed Matt PVD GS, BS, ABS, CUS, RGS	Brushed Matt PVD Black BKS	Polished P	Polished PVD GP, BP, ABP, CUP, RGP	Polished PVD Black BKP
CLA5088	800	530	30	500	E/H/D	8	946	277	/	/	/	1	/	/
CLA51010	1030	530	30	500	E/H/D	10	1185	347	1	✓	/	/	/	/
CLA51312	1260	530	30	500	E/H/D	12	1421	416	/	1	/	1	/	/
CLA51514	1490	530	30	500	E/H/D	14	1657	485	1	/	/	1	/	/
CLA51716	1720	530	30	500	E/H/D	16	1892	554	/	/	/	1	/	/



MODEL SHOWN: CLA5312-P (Polished)



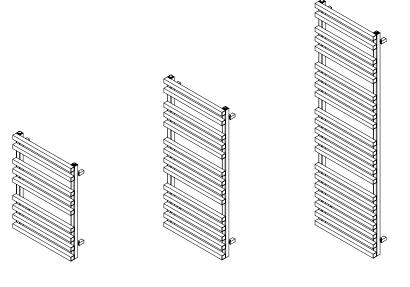
CENGIZ

Strong. Dependable.

The masculine lines and quality craftsmanship of this design empower you to chase away those chills and make your bathroom stand out from the crowd.

						SS MATERIAL	S.P.		10# RKING PRESSU	120 °C RE WORKING TEN	IP. OPEN/CL SYSTE	OSED	W MOUNTING POS.	20 YEARS WARRANTY
PRODUCT NAME	CENTRES OPTION					PIPES OR SECTIONS		OUTPUT IT 50			AVAILABLE FI	NISHES		
	Height mm	Length mm	Depth mm	mm	E/H/D		BTU	Watts	Brushed Matt S	Brushed Matt PVD GS, BS, ABS, CUS, RGS	Brushed Matt PVD Black BKS	Polished P	Polished PVD GP, BP, ABP, CUP, RGP	Polished PVD Black BKP
CEN5C7	690	500	60	470	E/H/D	9	876	257	/	/	/	1	/	/
CEN5C11	1100	500	60	470	E/H/D	14	1323	388	/	/	/	1	/	/
CEN5C17	1650	500	60	470	E/H/D	21	1985	582	/	1	1	1	/	/

CENGIZ TECHNICAL DRAWINGS



We recommend the 3 Bar Safety Valve for all ELECTRIC ONLY (E) products. Dual Fuel is possible either by use of "T" piece and radiator valve or by use of ONE850 or ONE851 (4 way valve)

Cengiz is available in brushed matt and polished finishes.



CLIPPER

Cutting-edge drama inspired by the barber's tool. Unique Twister technology produces alternating polished and brushed steel surfaces, while tapered ends double up as coat or towel hooks.

						SS MATERIAL	SPH FINISH	_	10# RKING PRESSUI	120°C		.OSED	W MOUNTING POS.	20 YEARS WARRANTY
PRODUCT NAME	С	IMENSION	S	PIPE CENTRES	FUEL OPTIONS	PIPES OR SECTIONS	HEAT Ο AT Δ				AVAILABLE FI	NISHES		
	Height mm	Length mm	Depth mm	mm	E/H/D		BTU	Watts	Brushed Matt S	Brushed Matt PVI GS, BS, ABS, CUS, RGS	D Brushed Matt PVD Black BKS	Polished P	Polished PVD GP, BP, ABP, CUP, RGP	Polished PVD Black BKP
CL1505	1500	220	130	50	Н	5	1728	506	/	/	1	1	/	/
CL1507	1500	310	130	50-400	E/H/D	7	2418	708	/	/	/	1	/	/
CL1509	1500	400	130	50-490	E/H/D	9	3118	913	1	1	/	1	/	*
ALTER	RNAT	ING	FINIS	SHES										
PRODUCT NAME		IMENSION	S	PIPE CENTRES	FUEL OPTIONS	PIPES OR SECTIONS	HEAT OU AT ∆T				AVAILABLE FII	NISHES		
	Height mm	Length mm	Depth mm	mm	E/H/D		BTU	Watts	Alterna Brushed Matt SP	& Polished	Alternating PV Brushed Matt & Pol SP, BSP, ABSP, CUS	ished	Alternatin Brushed Matt & F BKSI	Polished Black

506

708

1728

2418

3118

CLIPPER TECHNICAL DRAWINGS



130

50

50-400

50-490

E/H/D

E/H/D

CL1505

CL1507

CL1509

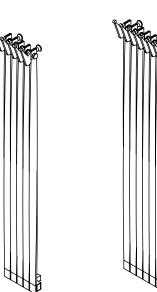
1500


1500

220

310

400





CUTTING-EDGE DRAMA THAT TURNS HEADS

Available FINISHES

STANDARD FINISHES







We recommend the 3 Bar Safety Valve for all ELECTRIC ONLY (E) products. Dual Fuel is possible either by use of "T" piece and radiator valve or by use of ONE850 or ONE851 (4 way valve)

MODEL SHOWN: COF490-P (Polished)

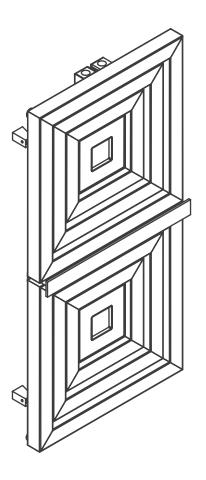
COFFER

Stunning geometric form, reminiscent of childhood mazes. Hang these polished, geometric sequences vertically or horizontally, for a display that heats the room and excites the eye.

				SS MATERIAL	SP FINISH	WORKING PRESSUI	RE W	120 °C ORKING TEMP.	OC OPEN/CLOSED SYSTEM	V 20 Y MOUNTING POS. WARR	
PRODUCT NAME		DIMENSIONS		PIPE CENTRES	FUEL OPTIONS	PIPES OR SECTIONS		OUTPUT AT 50	AVA	AILABLE FINISHES	
	Height mm	Length mm	Depth mm	mm	E/H/D		BTU	Watts	Brushed Matt S	Polished P	
COF490	890	440	70	50	E/H/D	32	2965	868	/	/	
COF511	1090	540	70	50	E/H/D	40	4058	1188	✓	/	



COFFER TECHNICAL DRAWING



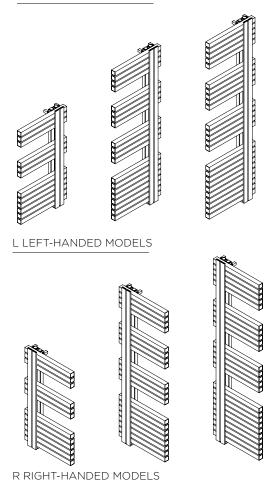
COMBE

Asymmetry at its best.

This unusual design can be hung right or left-handed. It comes in three heights with a choice of brushed or polished steel finishes. The decision is yours.

			MATE	S SE		10# NG PRESSURE	120 WORKING		OC OPEN/CLOSED SYSTEM	MOUNTING POS	20 YEARS 5. WARRANTY
PRODUCT NAME		DIMENSIONS		PIPE CENTRES	FUEL OPTIONS	PIPES OR SECTIONS		OUTPUT 1 50	,	AVAILABLE FINISH	IES
	Height mm	Length mm	Depth mm	mm	E/H/D		BTU	Watts	Brushed I S	Matt	Polished P
COMIOR	920	500	80	50	E/H/D	12	3197	936	/		/
COM10L	920	500	80	50	E/H/D	12	3197	936	/		·
COM15R	1460	500	80	50	E/H/D	20	5328	1560	/		/
COM15L	1460	500	80	50	E/H/D	20	5328	1560	/		/
COM18R	1710	500	80	50	E/H/D	25	6660	1950	/		/
COM18L	1710	500	80	50	E/H/D	25	6660	1950	/		/

COMBE TECHNICAL DRAWINGS










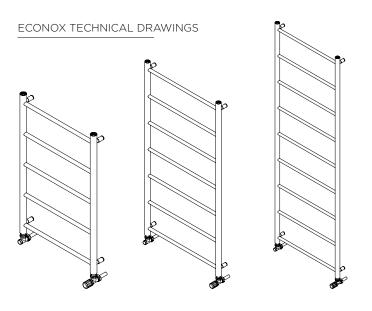
ECONOX

Offering clean lines and a highly polished chrome finish, Econox is an understated, but luxurious heating solution. Designed with small spaces in mind yet leaving plenty of space to warm your towels, this gracious radiator makes an elusive entrance.

						SS MATERIAL	S FIN		8∰ VORKING PRESSU	95°C URE WORKING TE	_		V MOUNTING POS.	20 YEARS WARRANTY
PRODUCT NAME	DIMENSIONS PIPE FUEL CENTRES OPTION Height Length Depth mm E/H/D					PIPES OR SECTIONS		OUTPUT AT 50			AVAILABLE F RAIL ON			
	Height mm	Length mm	Depth mm	mm	E/H/D		BTU	Watts	Brushed Matt S	Brushed Matt PVD GS, BS, ABS, CUS, RGS	Brushed Matt PVD Black BKS	Polished P	Polished PVD GP, BP, ABP, CUP, RGP	Polished PVD Black BKP
EX5085	800	500	32	468	E/H/D	5	495	145	/	/	/	/	/	/
EX5127	1200	500	32	468	E/H/D	7	721	211	/	/	1	/	/	/
EX5189	1800	500	32	468	E/H/D	9	1011	296	1	1	1	1	/	1

Fully Ele	etric	Read) y						SS MATERIAI	SP+ L FINISH		12 MONTHS . WARRANTY			
PRODUCT NAME		IMENSION	S	WALL TO FACE	ELECTRIC POWER	PIPES OR SECTIONS	AVAILABLE FINISHES								
	Height mm	Length mm	Depth mm	mm	Watts		Brushed Matt S	Brushed Matt PVD GS, BS, ABS, CUS, RGS	Brushed Matt PVD Black BKS	Polished P	Polished PVD GP, BP, ABP, CUP, RGP	Polished PVD Black BKP			
EX5085HE150	800	500	32	66-76	150	5	/	/	/	/	/	/			
EX5127HE200	1200	500	32	66-76	200	7	/	/	/	/	/	/			
EX5189HE400	1800	500	32	66-76	400	9	/	/	/	1	/	/			







ELLIPS

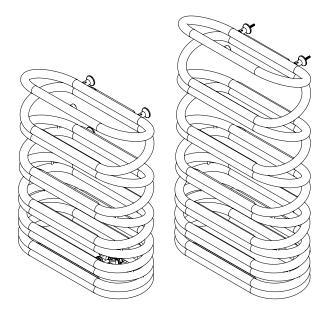
Modern or retro? You decide.

We present this gorgeous alternative to the conventional radiator. Stainless steel, faultless style; this heated sculpture will elevate any interior space.

					1	SS MATERIAL	SPH FINISH	WORK	10#	120°C RE WORKING TEM	P. OPEN/CLC SYSTE	OSED N	V 10UNTING POS.	20 YEARS WARRANTY
PRODUCT NAME	D	IMENSION	IS	PIPE CENTRES	FUEL OPTIONS	PIPES OR SECTIONS	HEAT C	OUTPUT T 50			AVAILABLE FI	INISHES		
	Height mm	Length mm	Depth mm	mm	E/H/D		BTU	Watts	Brushed Matt S	Brushed Matt PVD GS, BS, ABS, CUS, RGS	Brushed Matt PVD Black BKS	Polished P	Polished PVD GP, BP, ABP, CUP, RGP	Polished PVD Black BKP
ELL086	760	600	200	50	Н	11	2516	737	/	/	/	/	/	1
ELL136	1010	600	200	50	Н	13	2974	871	/	/	/	/	/	/



ELLIPS TECHNICAL DRAWINGS



A COMPLEX, INNOVATIVE SILHOUETTE TO ELEVATE ANY SPACE

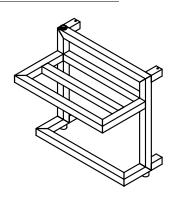
F-BAR

Why shouldn't your towel rail work hard and look beautiful? The F-Bar heats your towels while you bathe. Plenty of room to hang them; plenty of style to frame them beautifully.

						SS MATERIAL	SP# FINISH	WOR	10# KING PRESSU	120 PC IRE WORKING TEN	IP. OPEN/CL SYSTE	.OSED	MOUNTING POS.	20 YEARS WARRANTY
PRODUCT NAME		DIMENSION	IS	PIPE CENTRES	FUEL OPTIONS	PIPES OR SECTIONS		OUTPUT T 50			AVAILABLE F	INISHES		
	Height mm	Length mm	Depth mm	mm	E/H/D		BTU	Watts	Brushed Matt S	Brushed Matt PVD GS, BS, ABS, CUS, RGS	Brushed Matt PVD Black BKS	Polished P	Polished PVD GP, BP, ABP, CUP, RGP	Polished PVD Black BKP
FBA404	420	450	250	420	E/H/D	5	891	261	-	/	/	1	/	/










STANDARD FINISHES







T-BAR

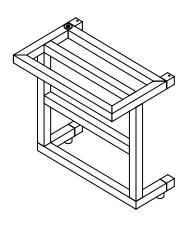
Designed with smaller spaces in mind.

Heating your towels while pleasing your eye, the T-Bar is no compromise.

						SS MATERIAL	SPH FINISH	WOR	10# KING PRESSU	120 °C RE WORKING TEN	MP. OPEN/CL SYSTI	OSED	W MOUNTING POS.	20 YEARS WARRANTY
PRODUCT NAME		DIMENSION	IS	PIPE CENTRES	FUEL OPTIONS	PIPES OR SECTIONS	HEAT C	OUTPUT T 50			AVAILABLE F	INISHES		
	Height mm	Length mm	Depth mm	mm	E/H/D		BTU	Watts	Brushed Matt S	Brushed Matt PVD GS, BS, ABS, CUS, RGS	Brushed Matt PVD Black BKS	Polished P	Polished PVD GP, BP, ABP, CUP, RGP	Polished PVD Black BKP
TBA404	440	460	250	420	Н	5	891	261	/	1	/	/	✓	/



T-BAR TECHNICAL DRAWING







STANDARD FINISHES





BRUSHED MATT PVD













POLISHED PVD







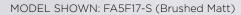









We recommend the 3 Bar Safety Valve for all ELECTRIC ONLY (E) products. Dual Fuel is possible either by use of "T" piece and radiator valve or by use of ONE850 or ONE851 (4 way valve)







FATIH

The shape of things to come.

These sharp, rectangular frames shout precision engineering, while the expansive, stylish design provides ample space for your towels.

						SS	DIF		10	120 °C		2	M	20 YEARS
						MATERIAL	FINISH	WOR	KING PRESSUI	RE WORKING TEN	1P. OPEN/CL SYSTE		MOUNTING POS.	WARRANTY
PRODUCT NAME	D	IMENSION	IS	PIPE CENTRES	FUEL OPTIONS	PIPES OR SECTIONS	HEAT (OUTPUT T 50			AVAILABLE F	INISHES		
	Height mm	Length mm	Depth mm	mm	E/H/D		BTU	Watts	Brushed Matt S	Brushed Matt PVD GS, BS, ABS, CUS, RGS	Brushed Matt PVD Black BKS	Polished P	Polished PVD GP, BP, ABP, CUP, RGP	Polished PVD Black BKP
FA5F8	830	500	90	50-470	E/H/D	14	1527	447	1	1	1	1	1	/
FA5F11	1110	500	90	50-470	E/H/D	18	2012	589	1	✓	1	1	1	1
FA5F17	1670	500	90	50-470	E/H/D	26	3019	884	1	1	1	1	1	/





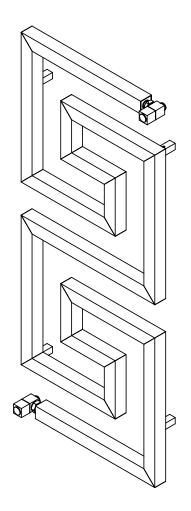
G-TYPE


Get lost in this geometric spiral design.

Crafted in stainless steel, G-Type will make a feature of any bathroom, wet room or lavatory.

						SS MATERIAL	SPH FINISH	WOR	10# KING PRESSU	120 °C IRE WORKING TEN	IP. OPEN/CL SYSTI	.OSED	W MOUNTING POS.	20 YEARS WARRANTY
PRODUCT NAME	[DIMENSION	IS	PIPE CENTRES	FUEL OPTIONS	PIPES OR SECTIONS		OUTPUT 1 50			AVAILABLE F	INISHES		
	Height mm	Length mm	Depth mm	mm	E/H/D		BTU	Watts	Brushed Matt S	Brushed Matt PVD GS, BS, ABS, CUS, RGS	Brushed Matt PVD Black BKS	Polished P	Polished PVD GP, BP, ABP, CUP, RGP	Polished PVD Black BKP
GT1249	1200	490	40	1160	E/H/D	17	1646	482	,	,	,	/	,	,

G-TYPE TECHNICAL DRAWING









GALLANT

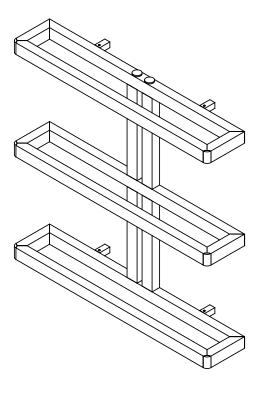
Boutique chic.

This elegant design offers practicality without sacrificing style.

						SS MATERIAL	SP# FINISH	WORK	10# KING PRESSL	120 °C URE WORKING TEN	IP. OPEN/CL SYSTE	OSED	W MOUNTING POS.	20 YEARS WARRANTY
PRODUCT NAME	С	IMENSION	IS	PIPE CENTRES	FUEL OPTIONS	PIPES OR SECTIONS	HEAT C				AVAILABLE FI	NISHES		
	Height mm	Length mm	Depth mm	mm	E/H/D		BTU	Watts	Brushed Matt S	Brushed Matt PVD GS, BS, ABS, CUS, RGS	Brushed Matt PVD Black BKS	Polished P	Polished PVD GP, BP, ABP, CUP, RGP	Polished PVD Black BKP
GA807	750	780	150	50	E/H/D	16	2169	635	/	/	/	/	/	/



GALLANT TECHNICAL DRAWING



STANDARD FINISHES BRUSHED MATT PVD BKS ABS RGS POLISHED PVD ВКР ABP RGP We recommend the 3 Bar Safety Valve for all ELECTRIC ONLY (E) products. Dual Fuel is possible either by use of "T" piece and radiator valve or by use of ONE850 or ONE851 (4 way valve) MODEL SHOWN: GALL3-S (Brushed Matt)

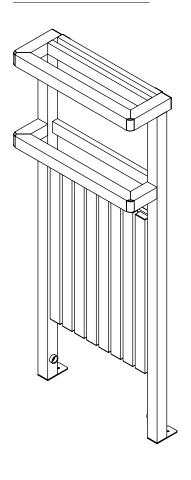
GALLIPOLI

Timeless beauty meets Turkish bathing in this practical, high performance radiator. With a choice of one, two or three integrated towel bars, it's functional and fabulous.

						SS MATERIAL	SP+ FINISH	WOR	10# KING PRESSU	120°C RE WORKING TEM	IP. OPEN/CL SYSTE	.OSED	W MOUNTING POS.	20 YEARS WARRANTY
PRODUCT NAME	C	IMENSION	IS	PIPE CENTRES	FUEL OPTIONS	PIPES OR SECTIONS	HEAT C	OUTPUT T 50			AVAILABLE F	INISHES		
	Height mm	Length mm	Depth mm	mm	E/H/D		BTU	Watts	Brushed Matt S	Brushed Matt PVD GS, BS, ABS, CUS, RGS	Brushed Matt PVD Black BKS	Polished P	Polished PVD GP, BP, ABP, CUP, RGP	Polished PVD Black BKP
GALL1	914	490	170	300	E/H/D	15	2172	636	/	·	/	1	/	/
GALL2	1204	490	170	300	E/H/D	19	2606	763	/	/	/	/	/	1
GALL3	1494	490	170	300	E/H/D	23	3040	890	/	/	/	/	/	1



GALLIPOLI TECHNICAL DRAWING





HELIO

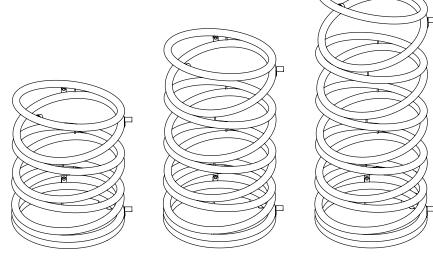
A unique radiator with sensational character.

Energised by a Modern Art influence, the dramatic coil of Helio tells of the energy within. Designed to fit into and heat up any cold corner, it will be a talking point for any home.

						SS MATERIAL	SP+ FINISH	WOR	10# KING PRESSU	120°C RE WORKING TEM	IP. OPEN/CL SYSTE	.OSED	MOUNTING POS.	20 YEARS WARRANTY
PRODUCT NAME	C	IMENSION	IS	PIPE CENTRES	FUEL OPTIONS	PIPES OR SECTIONS		OUTPUT T 50			AVAILABLE F	INISHES		
	Height mm	Length mm	Depth mm	mm	E/H/D		BTU	Watts	Brushed Matt S	Brushed Matt PVD GS, BS, ABS, CUS, RGS	Brushed Matt PVD Black BKS	Polished P	Polished PVD GP, BP, ABP, CUP, RGP	Polished PVD Black BKP
HELO65	645	535	515	50	Н	8	1929	565		/	/	/	/	/
HEL095	885	535	515	50	Н	10	2411	706	/	1	/	/	/	/
HEL125	1205	535	515	50	Н	12	2894	847	/	/	/	1	1	/



HELIO TECHNICAL DRAWING



SENSATIONAL CHARACTER IN A DRAMATIC SHAPE

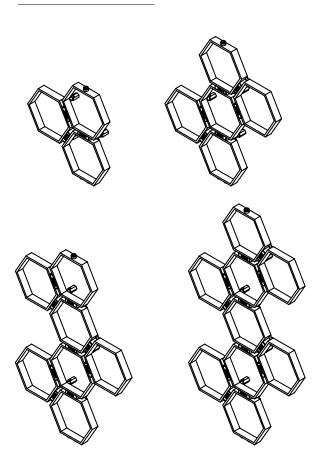
HONEYCOMB

Create a buzz.

This hexagonal design evokes a cheerful, fun-loving mood, bringing the wonderful world of nature indoors.


						SS MATERIAL	SP# FINISH	WOR	8# KING PRESSU	120 °C RE WORKING TEM	IP. OPEN/CL SYSTE	OSED.	V MOUNTING POS.	20 YEARS WARRANTY
PRODUCT NAME	C	IMENSION	IS	PIPE CENTRES	FUEL OPTIONS	PIPES OR SECTIONS		OUTPUT T 50			AVAILABLE F	INISHES		
	Height mm	Length mm	Depth mm	mm	E/H/D		BTU	Watts	Brushed Matt S	Brushed Matt PVD GS, BS, ABS, CUS, RGS	Brushed Matt PVD Black BKS	Polished P	Polished PVD GP, BP, ABP, CUP, RGP	Polished PVD Black BKP
HON3	580	550	40	50	Н	18	666	195	/	·	/	1	/	/
HON5	840	785	40	50	Н	30	1110	325	/	/	/	1	/	/
HON7	1120	785	40	50	Н	42	1554	455	/	/	/	1	/	/
HON9	1400	785	40	50	Н	54	1998	585	/	/	/	/	/	/

HONEYCOMB TECHNICAL DRAWINGS









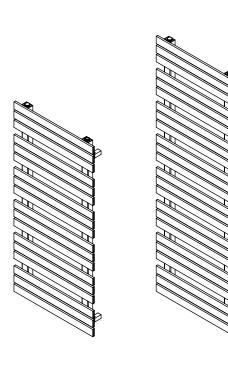
KAPTAN

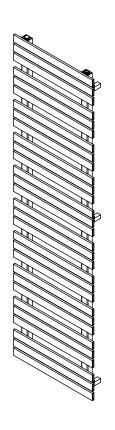
It's a radiator, but not as you know it.

This simple, but stately set of horizontal bars whispers true class, with a satin finish and unrivalled performance. A perfect example of what we do best.

						ss MATERIAL	SPH	WORK	104 KING PRESSU	120 °C URE WORKING TEM	IP. OPEN/CL SYSTE	.OSED	V MOUNTING POS.	20 YEARS WARRANTY
PRODUCT NAME		IMENSION	IS	PIPE CENTRES	FUEL OPTIONS	PIPES OR SECTIONS		OUTPUT T 50			AVAILABLE F	INISHES		
	Height mm	Length mm	Depth mm	mm	E/H/D		BTU	Watts	Brushed Matt S	Brushed Matt PVD GS, BS, ABS, CUS, RGS	Brushed Matt PVD Black BKS	Polished P	Polished PVD GP, BP, ABP, CUP, RGP	Polished PVD Black BKP
KA18	1040	500	40	380	E/H/D	18	2388	699	1	/	1	/	/	1
KA24	1400	500	40	380	E/H/D	24	3183	932	/	/	/	1	/	/
KA30	1760	500	40	380	E/H/D	30	3979	1165	1	/	1	/	1	1

KAPTAN TECHNICAL DRAWINGS











KARNAK

Head to toe luxury.

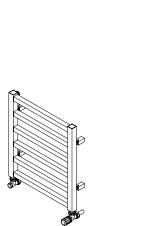
Relax in the tub as Karnak gently warms even of the largest and fluffiest of bath sheets.

Then emerge and bask in the warmth of this radiator's full height.

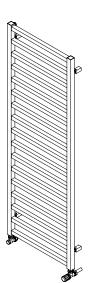
					ı	[SS] MATERIAL	SP# FINISH	WOR	104 KING PRESSU	120 °C URE WORKING TEN	OC 1P. OPEN/CL SYSTE	.OSED	MOUNTING POS.	20 YEARS WARRANTY
PRODUCT NAME	С	DIMENSION	IS	PIPE CENTRES	FUEL OPTIONS	PIPES OR SECTIONS		OUTPUT T 50			AVAILABLE F	INISHES		
	Height mm	Length mm	Depth mm	mm	E/H/D		BTU	Watts	Brushed Matt S	Brushed Matt PVD GS, BS, ABS, CUS, RGS	Brushed Matt PVD Black BKS	Polished P	Polished PVD GP, BP, ABP, CUP, RGP	Polished PVD Black BKP
3K10	1000	310	30	280	E/H/D	12	519	152	/	/	/	/	/	~
3K14	1440	310	30	280	E/H/D	17	735	215	/	/	1	/	/	/
4K5	480	420	30	390	E/H/D	6	351	103	/	/	/	/	/	/
4K14	1440	420	30	390	E/H/D	17	995	291	/	/	1	/	/	/
5K10	1000	500	30	470	E/H/D	12	836	245	/	/	/	/	/	/
5K14	1440	500	30	470	E/H/D	17	1185	347	/	/	/	/	/	/
5K17	1700	500	30	470	E/H/D	20	1468	430	1	1	1	1	/	1

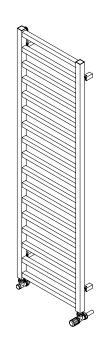
ROBUST SQUARE TUBES OFFER A BOLD ALTERNATIVE





KARNAK TECHNICAL DRAWINGS







STANDARD FINISHES







We recommend the 3 Bar Safety Valve for all ELECTRIC ONLY (E) products. Dual Fuel is possible either by use of "T" piece and radiator valve or by use of ONE850 or ONE851 (4 way valve)


MODEL SHOWN: LA108-S (Brushed Matt)

LABREN

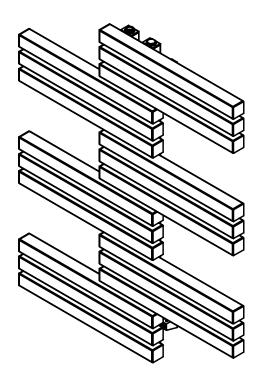
Ultra-modern, ultra-chic.

This symmetrical design is very easy on the eye. The satin finish shimmers in the light, while the high quality system gives off its comforting heat.

				SS	5	SP	10	O #	120 °C	OC	V	20 YEARS
				MATE	RIAL	FINISH	WORKING	PRESSURE	WORKING TEMP.	OPEN/CLOSED SYSTEM	MOUNTING POS	WARRANTY
PRODUCT NAME		DIMENSIONS		PIPE CENTRES	FUEI OPTIO		PIPES OR SECTIONS	HEAT O		AVAILA	ABLE FINISHES	
	Height mm	Length mm	Depth mm	mm	E/H/I	'D		BTU	Watts	Brushed Matt S	Po	lished P
1.4100	075	000	70	00	E /11/	· C	10	4710	1000			



LABREN TECHNICAL DRAWING





LINX

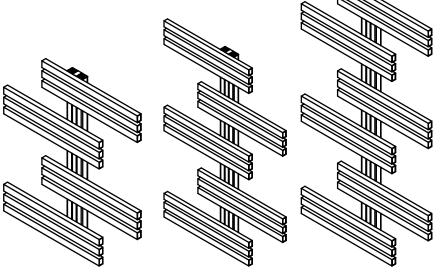
A stealthy beauty, this radiator will still make a bold statement in any room.

With exceptional heating capability, and crafted in quality stainless steel, you will be quietly satisfied with your choice.

						SS MATERIAL	SP+ FINISH	WOR	10# KING PRESSUI	120 °C RE WORKING TEM	P. OPEN/CL SYSTE	OSED I	V MOUNTING POS.	20 YEARS WARRANTY
PRODUCT NAME	D	IMENSION	S	PIPE CENTRES	FUEL OPTIONS	PIPES OR SECTIONS		OUTPUT T 50			AVAILABLE F	INISHES		
	Height mm	Length mm	Depth mm	mm	E/H/D		BTU	Watts	Brushed Matt S	Brushed Matt PVD GS, BS, ABS, CUS, RGS	Brushed Matt PVD Black BKS	Polished P	Polished PVD GP, BP, ABP, CUP, RGP	Polished PVD Black BKP
LNX807	780	700	60	50	E/H/D	12	1441	422	/	/	/	/	/	/
LNX107	1000	700	60	50	E/H/D	15	1810	530	/	/	/	1	/	/
LNX127	1220	700	60	50	E/H/D	18	2183	639	/	/	/	1	/	/

LINX TECHNICAL DRAWINGS





FLAT BARS AND SQUARE TUBING WITH OPEN-ENDED RAILS



MAZE

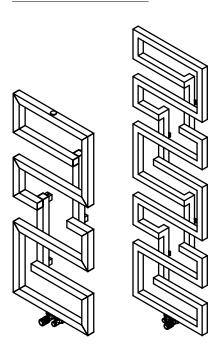
Evolving the trend for square profile stainless steel, Maze gets right to the heart of heating. This abstract, geometric pattern complements the clean lines of contemporary interiors.

						SS MATERIAL	SP# FINISH	WORK	8# KING PRESSUI	120 °C RE WORKING TEM	IP. OPEN/CL SYSTE	OSED 1	V MOUNTING POS.	20 YEARS WARRANTY
PRODUCT NAME		DIMENSION	S	PIPE CENTRES	FUEL OPTIONS	PIPES OR SECTIONS	HEAT C				AVAILABLE F	INISHES		
	Height mm	Length mm	Depth mm	mm	E/H/D		BTU	Watts	Brushed Matt S	Brushed Matt PVD GS, BS, ABS, CUS, RGS	Brushed Matt PVD Black BKS	Polished P	Polished PVD GP, BP, ABP, CUP, RGP	Polished PVD Black BKP
MAZ1250	1150	500	80	50	Н	1069	313	422	/	/	/	1	/	/
MAZ1855	1800	540	80	50	Н	2114	619	530	/	·	/	/	/	/





MAZE TECHNICAL DRAWINGS





PANACEA BATH

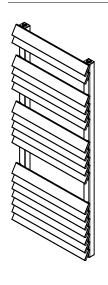
The perfect bathroom accessory.


This chic, louvre-style towel rail will keep the room toasty while you bathe - and give you something lovely to look at.

				SS MATERIAL	SP	8# WORKING PRESS	JURE W	120 °C ORKING TEMP.	OC OPEN/CLOSED SYSTEM	W MOUNTING POS.	20 YEARS WARRANTY
PRODUCT NAME	DIMENSIONS			PIPE CENTRES	FUEL OPTIONS	PIPES OR SECTIONS		OUTPUT AT 50	AVA		
	Height mm	Length mm	Depth mm	mm	E/H/D		BTU	Watts	Brushed Matt S		ished P
PANB704	660	400	75	340	E/H/D	11	1104	323	/		1
PANB1004	985	400	75	340	E/H/D	16	1596	467	/		/
PANB1204	1175	400	75	340	E/H/D	18	1813	531	/		1
PANB1504	1500	400	75	340	E/H/D	22	2229	653	/		/
PANB1704	1680	400	75	340	E/H/D	26	2594	759	/		/
PANB705	660	500	75	440	E/H/D	11	1298	380	/		/
PANB1005	985	500	75	440	E/H/D	16	1878	550	/		1
PANB1205	1175	500	75	440	E/H/D	18	2131	624	/		/
PANB1505	1500	500	75	440	E/H/D	22	2617	766	/		/
PANB1705	1680	500	75	440	E/H/D	26	3053	894	/		/
PANB706	660	600	75	540	E/H/D	11	1493	437	/		/
PANB1006	985	600	75	540	E/H/D	16	2161	633	/		1
PANB1206	1175	600	75	540	E/H/D	18	2449	717	/		/
PANB1506	1500	600	75	540	E/H/D	22	3006	880	/		/
PANB1706	1680	600	75	540	E/H/D	26	3512	1028	/		/
PANB708	660	800	75	740	E/H/D	11	1881	551	/		/
PANB1008	985	800	75	740	E/H/D	16	2726	798	/		1
PANB1208	1175	800	75	740	E/H/D	18	3085	903	/		1
PANB1508	1500	800	75	740	E/H/D	22	3783	1108	/		/
PANB1708	1680	800	75	740	E/H/D	26	4431	1297	~		/



PANACEA BATH TECHNICAL DRAWING





PETIT

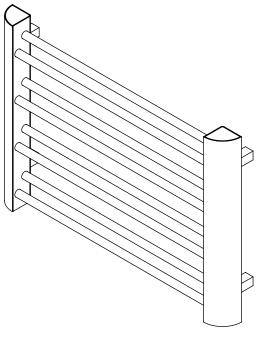
Small is beautiful.

This attractively proportioned towel rail can grace the most bijoux of bathrooms - and boasts an impressive heat output.

						SS MATERIAL	SP# FINISH	WORK	104 KING PRESSI	120 °C JRE WORKING TEM	IP. OPEN/CL SYSTE	.OSED	MOUNTING POS.	20 YEARS WARRANTY
PRODUCT NAME		DIMENSION	IS	PIPE CENTRES	FUEL OPTIONS	PIPES OR SECTIONS	HEAT C				AVAILABLE F	INISHES		
	Height mm	Length mm	Depth mm	mm	E/H/D		BTU	Watts	Brushed Matt S	Brushed Matt PVD GS, BS, ABS, CUS, RGS	Brushed Matt PVD Black BKS	Polished P	Polished PVD GP, BP, ABP, CUP, RGP	Polished PVD Black BKP
PETS46	420	600	50	540	E/H/D	8	716	210	/	,	/	/	/	/



PETIT TECHNICAL DRAWING





SALUTA

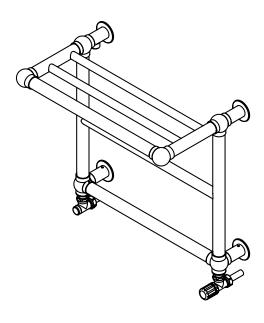
With sleek and elegant styling, this towel rail will enrich the character of any bathroom.

						SS MATERIAL	SP# FINISH	WOR	10# KING PRESSUI	120 °C RE WORKING TEM	P. OPEN/CL SYSTE	.OSED	V MOUNTING POS.	20 YEARS WARRANTY
PRODUCT NAME	DIMENSIONS			PIPE CENTRES	FUEL OPTIONS	PIPES OR SECTIONS	HEAT OUTPUT AT AT 50				AVAILABLE FINISHES			
	Height Length Depth mm mm mm		mm	E/H/D		BTU	Watts	Brushed Matt S	Brushed Matt PVD GS, BS, ABS, CUS, RGS	Brushed Matt PVD Black BKS	Polished P	d Polished PVD GP, BP, ABP, CUP, RGP	Polished PVD Black BKP	
SAL055	500	560	325	500	E/H/D	5	793	232	/	/	/	/	/	/



THIS CLEVER DESIGN ALLOWS YOU TO STACK, ROLL OR HANG YOUR TOWELS

SALUTA TECHNICAL DRAWING





SEREN

Spacious enough to accommodate even the largest family at bath-time, and superbly crafted to ensure a flawless finish, Seren provides a practical and elegant place to keep towels warm.

						SS MATERIAL	SP# FINISH	WOR	10# KKING PRESS	120 SURE WORKING	TEMP. OPEN/	CLOSED STEM	MOUNTING POS.	20 YEARS WARRANTY
PRODUCT NAME	С	DIMENSIONS			FUEL OPTIONS	PIPES OR SECTIONS	HEAT OUTPUT AT ΔT 50				AVAILABLE	FINISHES		
	Height mm	Length mm	Depth mm	mm	E/H/D		BTU	Watts	Brushed Matt S	Brushed Matt P GS, BS, ABS, CUS, RGS		Polished P	Polished PVD GP, BP, ABP, CUP, RGP	Polished PVD Black BKP
SE75	750	550	32	518	E/H/D	14	1599	468	1	/	1	/	1	1
SE76	750	650	32	618	E/H/D	14	1817	532	/	/	/	/	✓	/
SE105	1000	550	32	518	E/H/D	18	2271	665	/	/	1	/	1	1
SE135	1300	550	32	518	E/H/D	22	2439	714	/	/	✓	/	/	/
SE136	1300	650	32	618	E/H/D	22	2862	838	1	/	✓	1	1	/
SE175	1750	550	32	518	E/H/D	30	3651	1069	/	/	✓	/	/	/
SE176	1750	650	32	618	E/H/D	30	4266	1249	/	/	1	/	1	1
COLO PRODUCT NAME	URED		MS ISIONS		PIPE CENTRES	FUEL OPTIONS	PIPES (HEAT OU AT AT			AVAILABLE	FINISHES	
	Height mm		ngth nm	Depth mm	mm	E/H/D			BTU	Watts Bru	shed Matt with Chro	ome Trims	Brushed Matt wi	
SE75	750	5	50	32	518	E/H/D	14		1599	468	/		/	
SE76	750	6	50	32	618	E/H/D	14		1817	532	/		/	
SE105	1000	5	50	32	518	E/H/D	18		2271	665	/		/	
SE135	1300	5	50	32	518	E/H/D	22		2439	714	/		/	
SE136	1300	6	50	32	618	E/H/D	22		2862	838	/		/	
SE175	1750	5	50	32	518	E/H/D	30		3651	1069	/		/	
SE176	1750	6	50	32	618	E/H/D	30		1266	12/19	1		1	

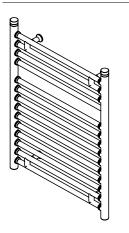


MODEL SHOWN WITH CHROME TRIM



MODEL SHOWN WITH GOLD TRIM

SEREN TECHNICAL DRAWING



SERHAD

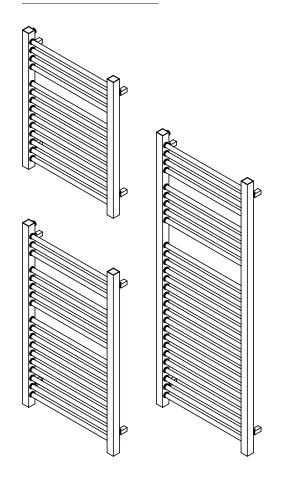
Reliable and bold.

This chic design brings the humble towel rail bang up to date with flair and finesse.

Don't be fooled by its simplicity. This is engineering brilliance.

		SS SPH 1046 MATERIAL FINISH WORKING PRESSURE WO		120 °C JRE WORKING TEI	120 C OC WORKING TEMP. OPEN/CLOSED SYSTEM		W MOUNTING POS.	20 YEARS WARRANTY						
PRODUCT NAME	С	IMENSION	ıs	PIPE CENTRES	FUEL OPTIONS	PIPES OR SECTIONS	HEAT OUTPUT AT ΔT 50		AVAILABLE FINISHES					
	Height mm	Length mm	Depth mm	mm	E/H/D		BTU	Watts	Brushed Matt S	Brushed Matt PVD GS, BS, ABS, CUS, RGS	Brushed Matt PVD Black BKS	Polished P	Polished PVD GP, BP, ABP, CUP, RGP	Polished PVD Black BKP
SRD75	750	580	40	540	E/H/D	14	1592	466	/	/	1	/	/	1
SRDE76	750	680	40	640	E/H/D	14	1718	503	/	~	/	/	/	/
SRD105	1000	580	40	540	E/H/D	18	2036	596	/	/	/	/	/	/
SRD106	1000	680	40	640	E/H/D	18	2145	628	/	~	/	/	/	/
SRD155	1500	580	40	540	E/H/D	28	3299	966	/	/	/	/	/	/
SRD156	1500	680	40	640	E/H/D	28	3392	993	1	/	/	/	,	/

SERHAD TECHNICAL DRAWINGS









SERIF

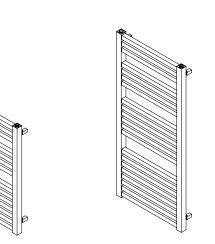
Beautiful stainless steel combined with great design credentials.

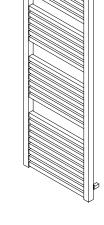
The distinctively architectural feel of this towel rail's chunky rows and dramatic columns give it an enduring, no-nonsense appeal.

				SS MATERIAL	S.P. FINISH	WORKING PRE	ESSURE	120 °C WORKING TEMP.	OC OPEN/CLOSED SYSTEM	V 20 YEARS MOUNTING POS. WARRANTY
PRODUCT NAME		DIMENSIONS		PIPE CENTRES	FUEL OPTIONS	PIPES OR SECTIONS		NT OUTPUT NT ΔT 50	AVA	ILABLE FINISHES
	Height mm	Length mm	Depth mm	mm	E/H/D		BTU	Watts	Brushed Matt S	Polished P
SRF5S8	785	550	40	510	E/H/D	14	1289	378	/	/
SRF5S12	1200	550	40	510	E/H/D	21	1933	567	/	/
SRF5S17	1660	550	40	510	E/H/D	29	2670	783	/	/









ACHIEVE A FUNCTIONAL AND SLEEK VIBE

SIESTA

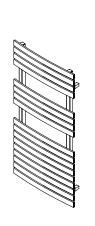
Consider the restorative powers of a well-timed nap.

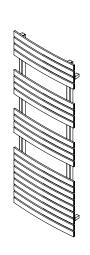
Imagine snoozing, wrapped up in a bathrobe, warmed by the smooth panels of this high-performance towel rail. Bliss.

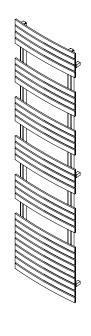
						SS MATERIAL	SP# FINISH	WOR	10# KING PRESSU	[120 °C RE WORKING TEN	IP. OPEN/CL SYSTE	.OSED	V MOUNTING POS.	20 YEARS WARRANTY
PRODUCT NAME		DIMENSION	IS	PIPE CENTRES	FUEL OPTIONS	PIPES OR SECTIONS	HEAT C				AVAILABLE F	INISHES		
	Height mm	Length mm	Depth mm	mm	E/H/D		BTU	Watts	Brushed Matt S	Brushed Matt PVD GS, BS, ABS, CUS, RGS	Brushed Matt PVD Black BKS	Polished P	Polished PVD GP, BP, ABP, CUP, RGP	Polished PVD Black BKP
SIE51017	1060	550	50	440	E/H/D	17	2469	724	/	/	1	1	/	1
SIE51421	1370	550	50	440	E/H/D	21	3076	902	/	/	/	/	/	/
SIE52029	1990	550	50	440	E/H/D	29	4245	1245	/	/	/	/	/	/

LADDER-STYLE STRUCTURE OF BLENDING BOWED BARS

SIESTA TECHNICAL DRAWINGS












MODEL SHOWN: SIE52029-S (Brushed Matt)





STILE

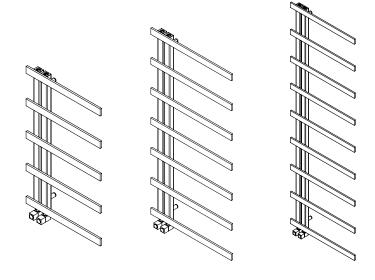
The attractive, chunky rectangular bars make Stile a great all-rounder.

Perfect for his and hers bathrooms, the sleek wide rung spacing allows plenty of space for towels. A modern twist on the classic ladder design, this radiator can be mounted from the left or right hand side to suit you.

						SS MATERIA		PH NSH	8# WORKING PRES	95°C SURE WORKING T	EMP. OPEN/	CLOSED STEM	V MOUNTING POS.	20 YEARS WARRANTY
PRODUCT NAME	D	IMENSION	S	PIPE CENTRES	FUEL OPTIONS	PIPES OR SECTIONS		OUTPUT 1 50			AVAILABLE F RAIL ON			
	Height mm	Length mm	Depth mm	mm	E/H/D		BTU	Watts	Brushed Matt S	Brushed Matt PVD GS, BS, ABS, CUS, RGS	Brushed Matt PVD Black BKS	Polished P	Polished PVD GP, BP, ABP, CUP, RGP	Polished PVD Black BKP
ST5085	800	500	40	50	E/H/D	5	717	210	1	1	/	1	/	1
ST5127	1200	500	40	50	E/H/D	7	1038	304	/	/	/	/	/	/
ST5189	1800	500	40	50	E/H/D	9	1435	420	✓	/	/	/	/	/

Fully El	ectru	c Ru	ady						_		SP# FINISH	W MOUNTING POS	12 MONTHS WARRANTY
PRODUCT NAME	D	IMENSION	IS	WALL TO FACE	ELECTRIC POWER	PIPES OR SECTIONS			AVAILABLE F	FINISHES			
	Height mm	Length mm	Depth mm	mm	Watts		Brushed Matt S	Brushed Matt PVD GS, BS, ABS, CUS, RGS	Brushed Matt PVD Black BKS	Polishe P	ed	Polished PVD GP, BP, ABP, CUP, RGP	Polished PVD Black BKP
ST5085HE150	800	500	40	80-95	150	5	✓	-	/	/		/	/
ST5127HE200	1200	500	40	80-95	200	7	/	1	/	/		/	/
ST5189HE300	1800	500	40	80-95	300	9	1	1	1	1		/	_

STILE TECHNICAL DRAWINGS



We recommend the 3 Bar Safety Valve for all ELECTRIC ONLY (E) products. Dual Fuel is possible either by use of "T" piece and radiator valve or by use of ONE850 or ONE851 (4 way valve)

STILE FULLY ELECTRIC:

A 3 Bar Safety Valve (3BV) is provided with this product, which the customer should install once the towel rail is secured to the wall.



S-TYPE

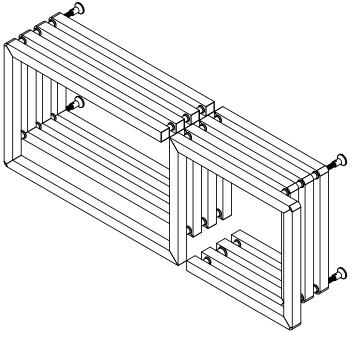
More than meets the eye.

Not only can this fabulous design hang vertically or horizontally to heat your bathroom, it is also a highly practical towel rail and airing shelf.

						SS MATERIAL	SP	H WOF	10# RKING PRESSU	120 °C IRE WORKING TE	MP. OPEN/C SYS	LOSED	V MOUNTING POS.	20 YEARS WARRANTY
PRODUCT NAME	D	DIMENSION	IS	PIPE CENTRES	FUEL OPTIONS	PIPES OR SECTIONS	HEAT O				AVAILABLE I	FINISHES		
	Height mm	Length mm	Depth mm	mm	E/H/D		BTU	Watts	Brushed Matt S	Brushed Matt PVD GS, BS, ABS, CUS, RGS	Brushed Matt PVD Black BKS	Polished P	Polished PVD GP, BP, ABP, CUP, RGP	Polished PVD Black BKP
STY100	400	1000	250	50	E/H	28	3093	907	/	/	/	/	/	1
STY130	500	1350	250	50	E/H	28	3819	1120	/	·	/	/	1	/



S-TYPE TECHNICAL DRAWING





STANDARD FINISHES





BRUSHED MATT PVD













POLISHED PVD
















TEMPEST

Bringing order to the chaos.

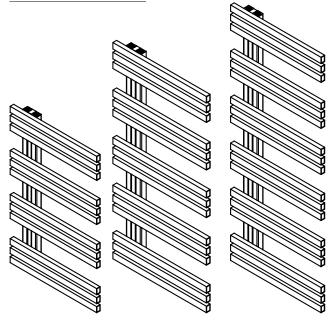
Reassuringly strong, smooth steels bars are lain in triplicate, bringing warmth and serenity to any bathroom.


						SS MATERIAL	SP		10# DRKING PRESSU	120 °C URE WORKING TE	MP. OPEN/C SYS	LOSED	MOUNTING POS.	20 YEARS WARRANTY
PRODUCT NAME	D	IMENSION	S	PIPE CENTRES	FUEL OPTIONS	PIPES OR SECTIONS	HEAT C				AVAILABLE F	FINISHES		
	Height mm	Length mm	Depth mm	mm	E/H/D		BTU	Watts	Brushed Matt S	Brushed Matt PVD GS, BS, ABS, CUS, RGS	Brushed Matt PVD Black BKS	Polished P	Polished PVD GP, BP, ABP, CUP, RGP	Polished PVD Black BKP
TMP805	780	500	60	50	E/H/D	12	1441	422	/	/	1	1	/	· ·
TMP105	1000	500	60	50	E/H/D	15	1810	530	/	/	/	/	/	/
TMP125	1220	500	60	50	E/H/D	18	2183	639	1	/	1	1	/	/



QUALITY SQUARE TUBING AND OPEN-ENDED RAILS

TEMPEST TECHNICAL DRAWINGS





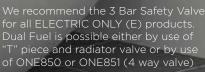
TORA

Find timeless, classic beauty in the simple stainless steel rows and columns of this generously proportioned towel rail. Guaranteed to make any room a better place to be.

TO	RA	CI	assi	С		ss MATERIAL	SP.	_	10# RKING PRESS	120 °C Sure working te	EMP. OPEN/C SYST	LOSED	MOUNTING POS.	20 YEARS WARRANTY
PRODUCT NAME	D	IMENSION	IS	PIPE CENTRES	FUEL OPTIONS	PIPES OR SECTIONS	HEAT C				AVAILABLE F	FINISHES		
	Height mm	Length mm	Depth mm	mm	E/H/D		BTU	Watts	Brushed Matt S	Brushed Matt PVD GS, BS, ABS, CUS, RGS	Brushed Matt PVD Black BKS	Polished P	Polished PVD GP, BP, ABP, CUP, RGP	Polished PVD Black BKP
TOR4072	718	400	32	368	E/H/D	13	1001	293	1	1	/	/	1	1
TOR4103	1044	400	32	368	E/H/D	19	1462	428	/	1	/	/	1	/
TOR4154	1550	400	32	368	E/H/D	25	1926	564	1	1	/	/	1	1
TOR5072	718	500	32	468	E/H/D	13	1250	366	/	1	/	/	1	/
TOR5103	1044	500	32	468	E/H/D	19	1827	535	/	✓	/	1	1	1
TOR5154	1550	500	32	468	E/H/D	25	2408	705	/	/	/	/	1	✓

TOF	RA	Mit	red			SS MATERIAL	SP# FINISH		104 KING PRESSUI	120 °C RE WORKING TEN	MP. OPEN/CL SYSTE	OSED 1	V MOUNTING POS.	20 YEARS WARRANTY
PRODUCT NAME	[DIMENSION	IS	PIPE CENTRES	FUEL OPTIONS	PIPES OR SECTIONS	HEAT O				AVAILABLE F	INISHES		
	Height mm	Length mm	Depth mm	mm	E/H/D		BTU	Watts	Brushed Matt S	Brushed Matt PVD GS, BS, ABS, CUS, RGS	Brushed Matt PVD Black BKS	Polished P	Polished PVD GP, BP, ABP, CUP, RGP	Polished PVD Black BKP
TOR4075M	752	400	120	368	E/H/D	5	499	146	/	/	1	1	/	1
TOR4107M	1032	400	120	368	E/H/D	7	663	194	/	/	1	/	/	1
TOR4118M	1172	400	120	368	E/H/D	8	741	217	/	/	1	1	/	1
TOR41410M	1452	400	120	368	E/H/D	10	1049	307	/	/	1	1	/	1
TOR41712M	1732	400	120	368	E/H/D	12	1240	363	/	/	/	1	/	1
TOR5075M	752	500	120	468	E/H/D	5	625	183	/	1	1	1	/	1
TOR5107M	1032	500	120	468	E/H/D	7	830	243	1	/	1	1	/	1
TOR5118M	1172	500	120	468	E/H/D	8	926	271	/	/	1	1	/	1
TOR51410M	1452	500	120	468	E/H/D	10	1131	331	1	/	1	1	/	1
TOR51712M	1732	500	120	468	E/H/D	12	1335	391	1	/	1	1	/	1
TOR6075M	752	600	120	568	E/H/D	5	748	219	1	1	1	1	/	1
TOR6107M	1032	600	120	568	E/H/D	7	994	291	/	/	1	1	/	1
TOR6118M	1172	600	120	568	E/H/D	8	1113	326	/	/	1	1	/	1
TOR61410M	1452	600	120	568	E/H/D	10	1575	461	/	/	1	1	/	1
TOR61712M	1732	600	120	568	E/H/D	12	1862	545	/	/	/	/	/	1





MODEL SHOWN: TR1450-P (Polished)

84

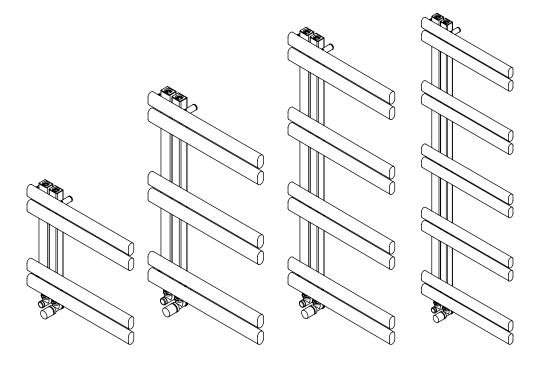
TROGON

Keeping interiors warm and stylish, Trogon is a simple yet elegant compliment to any room. AEON's superior manufacturing techniques ensure the highest quality finish in a brushed or polished clean look.

						SS MATERIAL	SP+ FINISH		8# KING PRESSUF	120°C RE WORKING TEN	IP. OPEN/CL SYSTE	.OSED	W MOUNTING POS.	20 YEARS WARRANTY
PRODUCT NAME		IMENSION	S	PIPE CENTRES	FUEL OPTIONS	PIPES OR SECTIONS	HEAT Ο AT Δ				AVAILABLE F	INISHES		
	Height mm	Length mm	Depth mm	mm	E/H/D		BTU	Watts	Brushed Matt S	Brushed Matt PVD GS, BS, ABS, CUS, RGS	Brushed Matt PVD Black BKS	Polished P	Polished PVD GP, BP, ABP, CUP, RGP	Polished PVD Black BKP
TR0550	460	500	55	50	E/H/D	4	638	187	/	/	/	1	/	/
TR0850	775	500	55	50	E/H/D	6	995	292	1	·	1	1	/	✓
TR1050	1090	500	55	50	E/H/D	8	1351	396	/	/	/	/	/	/
TR1450	1405	500	55	50	E/H/D	10	1708	501	1	/	1	/	/	/
TR1750	1720	500	55	50	E/H/D	12	2065	605	/	/	/	/	/	✓

CANTILEVERED RAILS LOOK FABULOUS IN CONTEMPORARY INTERIORS

TROGON TECHNICAL DRAWINGS





STANDARD FINISHES





BRUSHED MATT PVD















POLISHED PVD





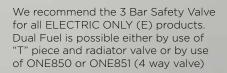


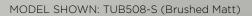












TUBO

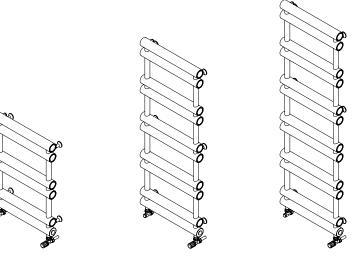
Tempted to play a tune?

This fun combination of wide tubular rows connected to two slim columns is sure to please, and is versatile enough to suit any style of bathroom.

						SS MATERIAL	SP+ FINISH		IO# KING PRESSUF	120 °C RE WORKING TEM	IP. OPEN/CL SYSTE	OSED	MOUNTING POS.	20 YEARS WARRANTY
PRODUCT NAME	С	IMENSION	IS	PIPE CENTRES	FUEL OPTIONS	PIPES OR SECTIONS	HEAT C AT Δ				AVAILABLE F	INISHES		
	Height mm	Length mm	Depth mm	mm	E/H/D		BTU	Watts	Brushed Matt S	Brushed Matt PVD GS, BS, ABS, CUS, RGS	Brushed Matt PVD Black BKS	Polished P	Polished PVD GP, BP, ABP, CUP, RGP	Polished PVD Black BKP
TUB506	705	500	60	430	E/H/D	12	1496	438	/	/	/	/	/	/
TUB508	990	500	60	430	E/H/D	16	1994	584	1	/	/	/	/	/
TUB510	1275	500	60	430	E/H/D	20	2493	730	1	/	/	1	1	1
TUB512	1560	500	60	430	E/H/D	24	2992	876	1	/	/	1	/	1



TUBO TECHNICAL DRAWINGS







TUDOR

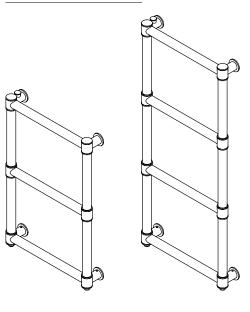
Quality fit for a King.

This towel rail looks simple, but it has been carefully designed for maximum heating performance and capacity. Just don't lose your head deciding where to put it.

						SS MATERIAL	SP+ FINISH		10# KING PRESSU	120 °C RE WORKING TEN	MP. OPEN/CL SYSTE	OSED 1	V MOUNTING POS.	20 YEARS WARRANTY
PRODUCT NAME		IMENSION	IS	PIPE CENTRES	FUEL OPTIONS	PIPES OR SECTIONS	HEAT Ο AT Δ				AVAILABLE F	INISHES		
	Height mm	Length mm	Depth mm	mm	E/H/D		BTU	Watts	Brushed Matt S	Brushed Matt PVD GS, BS, ABS, CUS, RGS	Brushed Matt PVD Black BKS	Polished P	Polished PVD GP, BP, ABP, CUP, RGP	Polished PVD Black BKP
TDR408	800	420	100	370	E/H/D	3	642	188	/	/	/	/	/	/
TDR412	1200	420	100	370	E/H/D	4	857	251	/	/	1	/	/	/
TDR508	800	520	100	470	E/H/D	3	693	203	/	/	1	/	/	/
TDR512	1200	520	100	470	E/H/D	4	926	271	/	/	1	/	/	/
TDR608	800	620	100	570	E/H/D	3	748	219	/	/	/	1	/	/
TDR612	1200	620	100	570	E/H/D	4	1001	293	/	/	/	/	/	/
CCKTDR	Cable Co	onceal Kit f	or Electric	Installation					1	/	1	1	1	/



TUDOR TECHNICAL DRAWINGS



VERA

Featuring an asymmetrical design, Vera has stunning thick rails and good spacing for keeping towels and clothes nice and warm. Made out of luxurious stainless steel, Vera gives you the freedom of a stand-alone heating unit.

						SS MATERIA		P# NISH	8# WORKING PRES	sure wof	95 °C RKING TEMP.	OPEN/	CLOSED TEM	MOUNTING POS.	20 YEARS WARRANTY
PRODUCT NAME	D	DIMENSION	IS	PIPE CENTRES	FUEL OPTIONS	PIPES OR SECTIONS		OUTPUT AT 50			А	VAILABLE F RAIL ON			
	Height mm	Length mm	Depth mm	mm	E/H/D		BTU	Watts	Brushed Matt S	Brushed Mat GS, BS, A CUS, RG	BS, P	ushed Matt VD Black BKS	Polished P	Polished PVD GP, BP, ABP, CUP, RGP	Polished PVD Black BKP
VR5085	800	500	62	50	E/H/D	5	717	210	/	/		1	/	/	✓
VR5127	1200	500	62	50	E/H/D	7	1038	304	/	/		1	/	/	/
VR5189	1800	500	62	50	E/H/D	9	1435	420	/	1		1	/	/	1

Fully Electric Ready

MATERIAL FINISH M

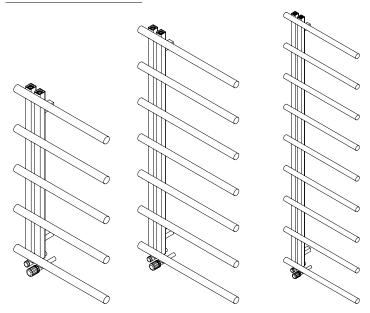
SS

AVAILABLE FINISHES

WARRAN WARRAN

NAME				FACE	POWER	SECTIONS						
	Height mm	Length mm	Depth mm	mm	Watts		Brushed Matt S	Brushed Matt PVD GS, BS, ABS, CUS, RGS	Brushed Matt PVD Black BKS	Polished P	Polished PVD GP, BP, ABP, CUP, RGP	Polished PVD Black BKP
VR5085HE150	800	500	40	80-95	150	5	/	/	/	/	/	/
VR5127HE300	1200	500	40	80-95	200	7	/	/	/	/	/	/
VR5189HE400	1800	500	40	80-95	300	9	/	/	/	/	/	/

VERA TECHNICAL DRAWINGS



WALL TO ELECTRIC PIPES OR



MODEL SHOWN: VR5085-GP (Gold Polished Plated)





STANDARD FINISHES





BRUSHED MATT PVD













POLISHED PVD















We recommend the 3 Bar Safety Valve for all ELECTRIC ONLY (E) products. Dual Fuel is possible either by use of "T" piece and radiator valve or by use of ONE850 or ONE851 (4 way valve)

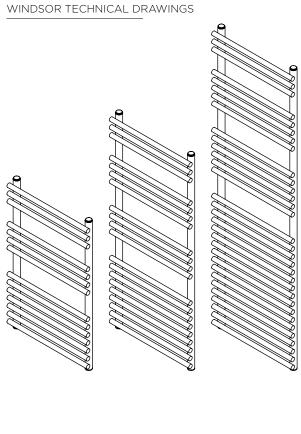
MODEL SHOWN: WIN5W11-S (Brushed Matt)

WINDSOR

It's all about the detail in this exquisitely finished towel rail. And you don't have to be royalty to appreciate the warm, fluffy towels it produces at your merest command.

						SS MATERIAL	SP# FINISH		8 * KING PRESSUI	120 °C RE WORKING TEN	MP. OPEN/CL SYSTE	OSED I	MOUNTING POS.	20 YEARS WARRANTY
PRODUCT NAME		IMENSION	S	PIPE CENTRES	FUEL OPTIONS	PIPES OR SECTIONS	HEAT O				AVAILABLE F	INISHES		
	Height mm	Length mm	Depth mm	mm	E/H/D		BTU	Watts	Brushed Matt S	Brushed Matt PVD GS, BS, ABS, CUS, RGS	Brushed Matt PVD Black BKS	Polished P	Polished PVD GP, BP, ABP, CUP, RGP	Polished PVD Black BKP
WIN5W8	798	500	50	448	E/H/D	14	1288	377	1	/	/	1	/	/
WIN5W11	1150	500	50	448	E/H/D	20	1837	538	/	✓	/	/	/	/
WIN5W16	1612	500	50	448	E/H/D	31	2705	792	/	✓	/	/	/	~
WINE (pair)	Air Vent	Cap (Pair)							1	✓	/	/	/	/







ZENITH

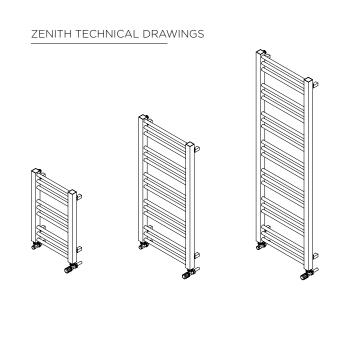
Climb to the summit of bathroom design.

Gently warming your towels to keep out the chill, this heavenly radiator is simply designed and superbly engineered.

						SS MATERIAL	SP+ FINISH		10 % KING PRESSUF	120 °C RE WORKING TEN	IP. OPEN/CL SYSTE	.OSED	MOUNTING POS.	20 YEARS WARRANTY
PRODUCT NAME	С	DIMENSION	IS	PIPE CENTRES	FUEL OPTIONS	PIPES OR SECTIONS	HEAT O				AVAILABLE F	INISHES		
	Height mm	Length mm	Depth mm	mm	E/H/D		BTU	Watts	Brushed Matt S	Brushed Matt PVD GS, BS, ABS, CUS, RGS	Brushed Matt PVD Black BKS	Polished P	Polished PVD GP, BP, ABP, CUP, RGP	Polished PVD Black BKP
ZEN64	560	380	40	340	E/H/D	9	502	147	1	✓	/	/	/	/
ZEN104	1000	380	40	340	E/H/D	15	837	245	1	✓	/	/	/	/
ZEN124	1200	380	40	340	E/H/D	18	1004	294	/	/	1	/	/	/
ZEN154	1500	380	40	340	E/H/D	21	1171	343	/	/	/	/	/	/
ZEN65	560	480	40	440	E/H/D	9	611	179	1	✓	/	/	/	/
ZEN105	1000	480	40	440	E/H/D	15	1018	298	1	✓	/	/	/	/
ZEN125	1200	480	40	440	E/H/D	18	1223	358	1	✓	/	/	/	/
ZEN155	1500	480	40	440	E/H/D	21	1424	417	1	✓	/	/	/	/



A STYLISH MIX OF ROUND AND SQUARE TUBES













104

106

ALIEN 98 STANZA
ECSTASY 100 TRUVA
SPERIA 102

20 YEARS WARRANTY




ALIEN

Other-worldly appeal.

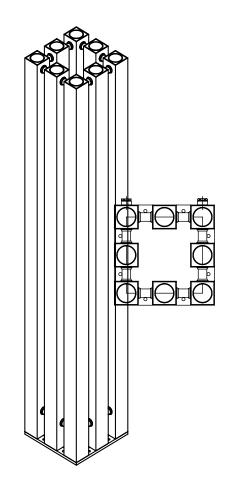
This bold radiator stands tall with its narrow square columns and smooth satin finish. They'll be talking about this innovative design across the galaxy and beyond.


		SS	SP	6		120 °C	OC	FS	20 YEARS		
				MATERIAL	FINISH	WORKING PR	ESSURE	WORKING TEMP.	OPEN/CLOSED SYSTEM	MOUNTING POS.	WARRANTY
PRODUCT NAME		DIMENSIONS	PIPE CENTRES	FUEL OPTIONS	PIPES OR SECTIONS	HEAT OUTPUT AT AT 50		AVAILABLE FINISHES			
	Height mm	Length mm	Depth mm	mm	E/H/D		BTU	Watts	Brushed Matt S		ished P
AL15	1510	250	250	190	Н	16	8202	2401	/		/
AL18	1810	250	250	190	Н	16	9430	2761	/		/
AL20	2010	250	250	190	Н	16	10917	3196	/		/



STURDY UPRIGHT COLUMNS FORMING A STRUTTED CUBOID

ALIEN TECHNICAL DRAWINGS





ECSTASY

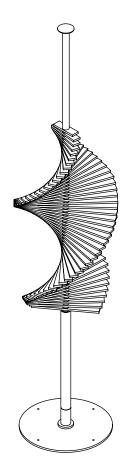
Spiralling perfection.


Who would guess this ultra-modern sculpture is also a powerful heat source? This work of art will stop you in your tracks with its inspired design and brilliant technology.

				SS MATERIAL	S FINISH	64 WORKING PRESSUI	RE WOF	120 °C RKING TEMP.	OC OPEN/CLOSED SYSTEM	FS MOUNTING POS.	20 YEARS WARRANTY
PRODUCT NAME	DIMENSIONS		PIPE CENTRES	FUEL OPTIONS	PIPES OR SECTIONS	HEAT OUTPUT AT AT 50		AV	AILABLE FINISHES		
	Height Length Depth mm mm mm		mm	E/H/D		BTU	Watts	Brushed Matt S			
ECS50	2200-3000	500	500	FS	E	45	12358	3618		/	



ECSTASY TECHNICAL DRAWINGS





SPEIRA

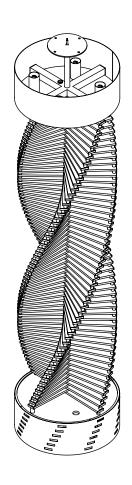
Time to turn up the heat.


This stunning sculptural light and heat installation is so much more than a radiator. Its spiral glamour exudes impact, drama and class. Once seen, never forgotten.

				SS MATERIAL	S FINISH	8 WORKING PRESSUR	E WO	120 °C RKING TEMP.	OC OPEN/CLOSED SYSTEM	FS MOUNTING POS.	20 YEARS WARRANTY
PRODUCT NAME	DIMENSIONS		PIPE CENTRES	FUEL OPTIONS	PIPES OR SECTIONS	HEAT OUTPUT AT ∆T 50		AV.	AILABLE FINISHES		
	Height mm	Length mm	Depth mm	mm	E/H/D		BTU	Watts		Brushed Matt S	
SPR120	2400 - 2750	510	510	50	Н	120	20453	5998		/	
SPR66	2400 - 2750	510	510	50	Н	66	16652	4876		~	



SPEIRA TECHNICAL DRAWING





STANZA


Hitting all the right notes.

This trendy design is perfect for lofty spaces with its striking appearance and powerful heat delivery. The perfect way to keep warm without losing your cool.

				SS MATERIAL	SP FINISH	6 WORKING PR	ESSURE	120 °C WORKING TEMP.	OC OPEN/CLOSED SYSTEM		YEARS RRANTY
PRODUCT NAME	DIMENSIONS		PIPE CENTRES	FUEL OPTIONS	PIPES OR SECTIONS		Γ OUTPUT Γ ΔΤ 50	AVAILABLE FINISHES			
	Height mm	Length mm	Depth mm	mm	E/H/D		BTU	Watts	Brushed Matt S	Polished P	
STA15	1510	260	260	160	E/H/D	8	6662	1950	/	/	
STA18	1810	260	260	160	E/H/D	8	7994	2340	/	/	
STA20	2010 260 260		160	E/H/D	8	8883	2601	/	/		



STANZA TECHNICAL DRAWINGS





TRUVA

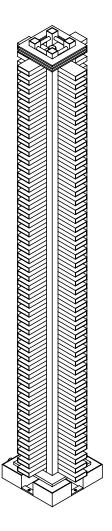
Who can build the tallest tower?

The stacked, criss-cross bars of this heated sculpture bring to mind childhood building blocks. But who says the fun has to stop when we grow up?


				SS MATERIAL	S FINISH	10# WORKING PRESSUR	E WO	120 °C RKING TEMP.	OC OPEN/CLOSED SYSTEM	FS MOUNTING POS.	20 YEARS WARRANTY
PRODUCT NAME		DIMENSIONS		PIPE CENTRES	FUEL OPTIONS	PIPES OR SECTIONS		OUTPUT AT 50	AV	AILABLE FINISHES	
	Height mm	Length mm	Depth mm	mm	E/H/D		BTU	Watts		Brushed Matt S	
TRU134	1320	400	400	160	E/H/D	60	7180	2102		/	
TRU193	1960	300	300	160	E/H/D	92	9980	2922		/	

TRUVA TECHNICAL DRAWINGS











ABACUS	110	PANACEA MIRROR	134
ACHERON	112	PEGASUS	136
ARMADA	114	PODIUM	138
ВАМВОО	116	SKUALL	140
DALYA	118	SUMELA	142
ELIXIR	120	SUPRA DOUBLE	144
GRANDUER	122	SUPRA SINGLE	146
LOKUM	124	SUPRA TRIPLE	147
MARBELLA	126	TARDIS	148
MADONNA	128	TIRENDAZ	150
MARION	129	TWISTER	152
OTTOMAN	130	WAVE	154
PANACEA E	132	ZIG ZAG	156


20 YEARS WARRANTY

ABACUS

Vibrant, colourful design; perfect for fun-lovers and children's nurseries. Bright globes contrast with sleek stainless steel tubes: a feast for the eyes.


				SS MATERIAL	FINISH WO	10 RKING PRESSURE	_	20 °C NG TEMP.	OC OPEN/CLOSED SYSTEM	W MOUNTING POS.	20 YEARS WARRANTY
PRODUCT NAME		DIMENSIONS		PIPE CENTRES	FUEL OPTIONS	PIPES OR SECTIONS		OUTPUT AT 50	A	WAILABLE FINISHES	
	Height mm	Length mm	Depth mm	mm	E/H/D		BTU	Watts		Brushed Matt S	
AB1070-SRAL	950	460	45	50-550	E/H/D	10	3349	982		1	
AB1070-SRAL-v	950	460	45	50-550	E/H/D	10	3349	982		1	
AB1070-SSIL	950	460	45	50-550	E/H/D	10	3349	982		1	
AB1070-SLUM	950	460	45	50-550	E/H/D	10	3349	982		1	
AB1070-SG	950	460	45	50-550	E/H/D	10	3349	982		1	
AB1695-SRAL	1600	460	45	50-550	E/H/D	10	5159	1513		1	
AB1695-SRAL-v	1600	460	45	50-550	E/H/D	10	5159	1513		1	
AB1695-SSIL	1600	460	45	50-550	E/H/D	10	5159	1513		1	
AB1695-SLUM	1600	460	45	50-550	E/H/D	10	5159	1513		1	
AB1695-SG	1600	460	45	50-550	E/H/D	10	5159	1513		/	

ABACUS TECHNICAL DRAWING






GOLD GLOBES SHOWN



RED GLOBES SHOWN




We recommend the 3 Bar Safety Valve for all ELECTRIC ONLY (E) products. Dual Fuel is possible either by use of "T" piece and radiator valve or by use of ONE850 or ONE851 (4 way valve)

Abacus is available in a multitude of finishes and can be fully customised to suit your preference. Abacus codes explained:

- SRAL: Globes Produced In Any One Chosen RAL Colour, On Brushed Matt Stainless Steel Tubes
- SRAL-v: Globes In A Selection/Multiples Of Any Chosen RAL Colour, On Brushed Matt Stainless Steel Tubes
- SSIL: Globes In A Silver Finish, On Brushed Matt Stainless Steel Tubes
- SLUM: Luminescent globes, On Brushed Matt Stainless Steel Tubes

MODEL SHOWN: AB1695-SRAL-vari (Brushed Matt Stainless Steel Tubes with RAL Colour Globes)





We recommend the 3 Bar Safety Valve for all ELECTRIC ONLY (E) products.





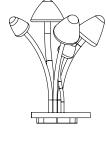
ACHERON

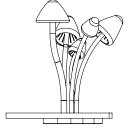
For those who love the natural touch, the Acheron makes a bold but pleasing statement in your unique environment. Dual-purpose mushroom caps provide both heat and light for your space, while expertly treated moss creates a natural carpeting.

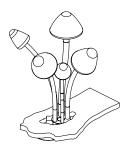
				SS MATERIAL	SP	WORKI	10#	CLIDE	120 °C WORKING TEMP.	OC OPEN/CLOSED	FS MOUNTING POS.	20 YEARS WARRANTY
				MATERIAL	TINIST	WORKII	INO FILE	SSORE	WORKING TEMP.	SYSTEM	PIOONTING FOS.	WARRANTT
PRODUCT NAME		DIMENSIONS		FUEL OPTIONS	PIPES (SECTIO		HEAT OU AT AT			AVAILABLE	FINISHES	
	Height mm	Length mm	Depth mm	E/H/D		В	зти	Watts	Brushed Matt S	Polished P	Painted RAL	Other Finishes
ACH13-RAL	1315	800	700	Fully Electric	5	3	927	1150			/	
ACH13-S	1315	800	700	Fully Electric	5	3	927	1150	/			
ACH13-P	1315	800	700	Fully Electric	5	3	927	1150		/		
WB	Wood Base											·
SSB-RAL	Stainless Ste	eel Base RAL	Colour								/	
SSB-S	Stainless Ste	eel Base Brush	ned Matt						/			
SSB-P	Stainless Ste	eel Base Polish	ned							*		
LEDDL	LED - DL (C	n/Off Switch,	LED Day L	ight, Drive)								/
LEDRGB	LED - RGB-	RM(On/Off Sv	vitch, LED-I	RGB, Remote Con	trol, Drive)							✓




ACHERON TECHNICAL DRAWINGS









ARMADA

Strike out and conquer your interior design, with this bold but practical solution to your heating needs. This versatile design allows great flexibility in the choice of length and number of columns.

						[SS	SP+		10	120 °C		o c	V H	20 YEARS
						MAT			WORKIN	IG PRESSURE	WORKING TEMP		/CLOSED M STEM	OUNTING POS	S. WARRANTY
PRODUCT NAME	D	IMENSION	S	PIPE CENTRES	FUEL OPTIONS	PIPES OR SECTIONS					AV	AILABLE FIN	NISHES		
	Height mm	Length mm	Depth mm	mm	E/H/D		BTU	Watts	Brushed Matt S	Brushed Matt PVD GS, BS, ABS, CUS, RGS	Brushed Matt PVD Black BKS	Polished P	Polished PVD GP, BP, ABP, CUP, RGP	Polished PVD Black BKP	Brushed Matt Tubes PVD Satin Gold Fins GFS
ARM1221	1200	210	95	50	E/H/D	2	1804	528	1	1	1	/	/	1	1
ARM1521	1500	210	95	50	E/H/D	2	2295	672	1	/	/	/	/	/	/
ARM1821	1800	210	95	50	E/H/D	2	2785	816	1	1	1	/	/	/	1
ARM1247	1200	470	95	50	E/H/D	4	3609	1057	1	/	/	/	/	/	/
ARM1547	1500	470	95	50	E/H/D	4	4590	1344	1	/	1	/	/	/	/
ARM1847	1800	470	95	50	E/H/D	4	5571	1631	/	/	/	/	/	/	/





ARMADA TECHNICAL DRAWINGS



BAMBOO

Brings the outdoors inside.

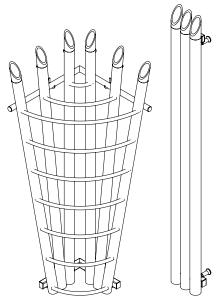
This set of stainless steel hollow tubes shoots up to the sky. Wall and corner versions introduce a touch of Eastern promise to the room.

ВА	ME	30	\bigcirc	Wall		SS MATERIAL	RIAL FINISH WORKING PRESSUR			120 °C	TEMP. OPEN/	CLOSED STEM	MOUNTING POS.	20 YEARS WARRANTY
PRODUCT NAME		DIMENSION	IS	PIPE CENTRES	FUEL OPTIONS	PIPES OR SECTIONS	HEAT OUTPUT AT ΔT 50				AVAILABLE	FINISHES		
	Height mm	Length mm	Depth mm	mm	E/H/D		BTU	Watts	Brushed Matt S	Brushed Matt PVD Finish: GS, BS, ABS, CUS, RGS	Brushed Matt PVD Black BKS	Polished P	Polished PVD Finish: GP, BP, ABP, CUP, RGP	Polished PVD Black BKP
BAW118	1800	80	60	170	E/H/D	2	1023	300	/	/	/	/	/	/
BAW218	1800	130	90	50	E/H/D	4	2043	599	/	/	/	/	/	/
BAW318	1800	200	90	50	E/H/D	6	3066	899	/	/	1	/	/	✓
BAW418	1800	270	90	50	E/H/D	8	4082	1197	/	/	1	/	/	/
BAW518	1800	340	90	50	E/H/D	10	5109	1496	/	/	1	/	/	✓
BAW618	1800	410	90	50	E/H/D	12	6133	1796	/	/	1	/	1	-
BAW818	1800	550	90	50	E/H/D	16	8179	2395	1	/	/	/	/	/
BAW812	1200	550	90	50	E/H/D	16	5442	1596	/	/	/	/	/	/

BAM	BOC) Coi	rner	SS MATERIAL	SP FINISH	10 WORKING PRE	ESSURE	120 °C WORKING TEMP.	OC OPEN/CLOSED SYSTEM	V 20 YEARS MOUNTING POS. WARRANTY
PRODUCT NAME		DIMENSIONS		PIPE CENTRES	FUEL OPTIONS	PIPES OR SECTIONS		OUTPUT ΔT 50	AVA	ILABLE FINISHES
	Height mm	Length mm	Depth mm	mm	E/H/D		BTU	Watts	Brushed Matt S	Polished P
BAC618	1800	600	600	272	E/H/D	12	6124	1796	/	/



BAMBOO TECHNICAL DRAWINGS



Available FINISHES

STANDARD FINISHES





BRUSHED MATT PVD













POLISHED PVD















We recommend the 3 Bar Safety Valve for all ELECTRIC ONLY (E) products. Dual Fuel is possible either by use of "T" piece and radiator valve or by use of ONE850 or ONE851 (4 way valve)

MODEL SHOWN: DAE866-S (Brushed Matt)

MODEL SHOWN: DAL876-S (Brushed Matt)


DALYA

Squaring the circle.

The clever combination of square sections with hollow tubular centres optimises heat output and enhances style. An attractive way to keep out the cold.

DALY	ÆΕ			SS MATERIAL	SP FINISH	10# WORKING PRI	ESSURE	120 °C WORKING TEMP.	OC OPEN/CLOSED SYSTEM	V 20 YEARS MOUNTING POS. WARRANTY
PRODUCT NAME		DIMENSIONS		PIPE CENTRES	FUEL OPTIONS	PIPES OR SECTIONS		OUTPUT AT 50	AVA	LABLE FINISHES
	Height mm	Length mm	Depth mm	mm	E/H/D		BTU	Watts	Brushed Matt S	Polished P
DAE866	600	390	70	350	E/H/D	16	2582	756	/	/
DAE1066	600	490	70	450	E/H/D	20	3245	950	/	1
DAE1266	600	590	70	550	E/H/D	24	3894	1140	/	/
DAE1466	600	690	70	650	E/H/D	28	4543	1330	/	/
DAE1666	600	790	70	750	E/H/D	32	5192	1520	/	/
DAE2066	600	990	70	950	E/H/D	40	6490	1900	1	/
DAE2466	600	1190	70	1150	Н	48	7788	2280	/	/
DAE2866	600	1390	70	1350	Н	56	9085	2660	/	✓
DAE3266	600	1590	70	1550	Н	64	10383	3040	/	/
DAE3666	600	1790	70	1750	Н	72	11681	3420	✓	✓

			SS	SP	10		120 °C	OC		EARS
DALYA			MATERIAL	FINISH	WORKING PRI	ESSURE	WORKING TEMP.	OPEN/CLOSED SYSTEM	MOUNTING POS. WARR	ANTY
PRODUCT NAME	DIMENS	IONS	PIPE CENTRES	FUEL OPTIONS	PIPES OR SECTIONS		T OUTPUT T AT 50	AVA	ILABLE FINISHES	
Hei m			mm	E/H/D		BTU	Watts	Brushed Matt S	Polished P	
DAL876 76	50 390	70	200	E/H/D	16	2661	779	/	/	
DAL1076 76	60 490	70	300	E/H/D	20	3310	969	1	/	
DAL1276 76	590	70	400	E/H/D	24	3959	1159	/	/	
DAL1476 76	690	70	500	E/H/D	28	4608	1349	1	1	
DAL1676 76	50 790	70	600	E/H/D	32	5257	1539	/	1	
DAL2076 76	60 990	70	800	E/H/D	20	6555	1919	1	1	
DAL2476 76	50 1190	70	1000	Н	48	7852	2299	/	1	
DAL71513 150	00 340	60	150	Н	14	5127	1501	1	1	
DAL51816 180	00 240	60	50	Н	10	4533	1327	/	/	
DAL61816 180	00 290	60	100	Н	12	5393	1579	1	/	
DAL52018 20	00 240	60	50	Н	10	5072	1485	1	/	



ELIXIR

The rule of three.

A functional table, a powerful radiator, and a dramatic feature.

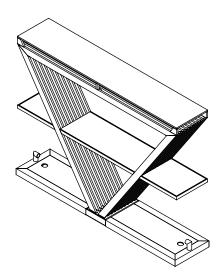
Accompanied by a co-ordinating mirror, Elixir will be the undisputed focal point of any room.

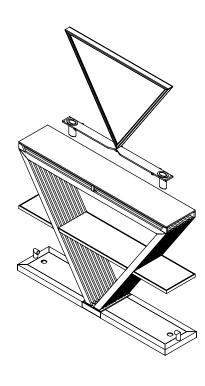
			SS MATERIAL	S FINISH	10s	_	120 °C WORKING TEMP	OC OPEN/CLOSED SYSTEM	V MOUNTING POS.	20 YEARS WARRANTY
PRODUCT NAME		DIMENSIONS		PIPE CENTRES	FUEL OPTIONS	PIPES OR SECTIONS			AVAILABLE FINISHI	ΞS
	Height mm	Length mm	Depth mm	mm	E/H/D		BTU	Watts	Brushed Matt S	
ELX120	900	1200	255	1030	Н	30	11190	3277	/	
ELX150	900	1500	255	1330	Н	30	12425	3638	/	
ELXM120 (Mirror)	630	840	60						/	
ELXM150 (Mirror)	630	1050	60						~	
ELXGS120 (Glass Shelf)	100	840	60						/	
ELXGS150 (Glass Shelf)	100	1050	60						~	




DRAMATIC TRIANGULAR MIRROR AND GLASS SHELF

ELIXIR TECHNICAL DRAWINGS







GRANDEUR

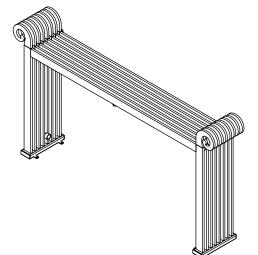
Make an entrance.

Aggrandise a bathroom. Scrolled arms evoke the timeless beauty of the Renaissance period, adding a classic twist to the linear grille of Grandeur's design.

						SS	SP+		104					
						MATERIAL	FINISH	H WOR	KING PRESSUR	E WORKS	EMP. OPENO SYS	SED TEM	MOUNTER POS.	VZ0 YEARS Y
PRODUCT NAME		IMENSION	IS	PIPE CENTRES	FUEL OPTIONS	PIPES OR SECTIONS		HEAT OUTPUT AT ∆T 50			AVAILABLE	FINISHES		
	Height mm	Length mm	Depth mm	mm	E/H/D		BTU	Watts	Brushed Matt S	Brushed Matt PVD Finish: GS, BS, ABS, CUS, RGS	Brushed Matt PVD Black BKS	Polished P	Polished PVD Finish: GP, BP, ABP, CUP, RGP	Polished PVD Black BKP
GRA106	660	965	210	630	Н	26	4317	1264	1	1	1	1	1	/
GRA126	660	1215	210	880	Н	26	4977	1457	1	/	/	-	/	/
GRA146	660	1415	210	1080	Н	26	5506	1612	1	1	,	/	1	1
GRA176	660	1715	210	1380	Н	26	6302	1845	1	·	~	-	/	·
GRA206	660	2030	210	1695	Н	26	7135	2089	1	1	1	1	1	✓







GRANDEUR TECHNICAL DRAWING



LOKUM

Retro revolution.

This funky, powerful radiator stands from floor to ceiling, doubling up as an unusual room divider. Lokum is also available as a wall-mounted radiator.

Wall	Мо	unt	ed			SS MATERIAL	OR HEAT OUTPUT		120 °C			VHFS MOUNTING POS.	20 YEARS WARRANTY	
PRODUCT NAME		DIMENSION	IS	PIPE CENTRES	FUEL OPTIONS	PIPES OR SECTIONS	HEAT Ο AT Δ				AVAILABLE	FINISHES		
	Height mm	Length mm	Depth mm	mm	E/H/D		BTU	Watts	Brushed Matt S	Brushed Matt PVD Finish: GS, BS, ABS, CUS, RGS	Brushed Matt PVD Black BKS	Polished P	Polished PVD Finish: GP, BP, ABP, CUP, RGP	Polished PVD Black BKP
LOK12	570	400	50	300	Н	12	2172	636	/	1	/	1	/	/
LOK21	1020	400	50	300	Н	21	3802	1113	1	/	/	/	/	/
LOK30	1470	400	50	300	Н	30	5431	1590	1	/	/	/	/	/
LOK36	1770	400	50	300	Н	36	5779	1692	1	/	/	/	/	/
LOK45	2220	400	50	300	Н	45	8146	2385	1	/	/	/	/	/
Integ	grat	ed ⁻	Tow	el Ra	ail									
LOK28T	1060	580	50	480	Н	28	5068	1484	1	/	/	/	/	/
Rooi			rate	or fri		ANDING								
		leight mm	Length	Depth	mm E	H/D		BTU	Watts Brus				shed Polished	Polished

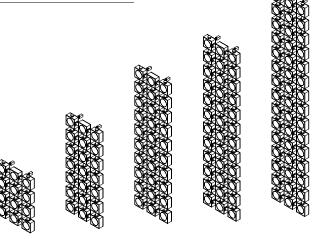


LOKUM45-SEP 247	70-2550 45	0 50	155	Н	45	8146	2385	/	/	/	/	/	/
	mm mr			E/H/D		ВІО	Walls	Matt S	PVD Finish: GS, BS, ABS, CUS, RGS	PVD Black BKS	Polished P	PVD Finish: GP, BP, ABP, CUP, RGP	PVD Black BKP



A RETRO REVOLUTION FOCAL POINT

LOKUM TECHNICAL DRAWINGS



Drawings show Lokum when wall mounted.



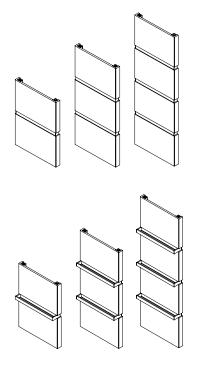
MARBELLA

A sensuous, smooth mixture of natural stone panels and stainless steel bars. The wide choice of sizes and a selection of stone finishes allow this tailored design to complement the individual's own style. Also available with intergrated towel rails.

						S		SP+	-	IO #	120 °C	oc	V	_	YEARS
						MATE	RIAL	FINISH	WORKING	S PRESSURE WOF	RKING TEMP.	OPEN/CLOSE SYSTEM	D MOUNTIN	IG POS. WA	ARRANTY
PRODUCT NAME	D	IMENSION	NS	PIPE CENTRES	FUEL OPTIONS	PIPES OR SECTIONS		OUTPUT 20 Ta			AVAILA	BLE FINISHES			
	Height mm	Length mm	Depth mm	mm	E/H/D		BTU	Watts	Brushed Matt S	Brushed Matt PVD GS, BS, ABS, CUS, RGS	Brushed Mat PVD Black BKS	t Polished P	Polished PVD GP, BP, ABP, CUP, RGP	Polished PVD Black BKP	Natural Stones
MAR2	845	600	60	520	E/H/D	8	1680	492	/	/	/	/	/	/	
MAR3	1285	600	60	520	E/H/D	12	2507	734	/	/	/	/	/	/	
MAR4	1725	600	60	520	E/H/D	16	3354	982	/	/	/	/	/	/	
MAR2T	845	600	120	520	E/H/D	8	1697	497	/	/	/	/	/	/	
MAR3T	1285	600	120	520	E/H/D	12	2532	741	/	/	/	/	/	/	
MAR4T	1725	600	120	520	E/H/D	16	3388	992	1		1	/	1	/	
MNA	400	600	60		Nero Assol	luto Black Gra	nite Natu	ral Stone	- Polished Fi	nish					1
MCM	400	600	60		Crema Mar	fil Beige Marb	le Natura	l - Polishe	d Finish						/
MTC	400	600	60		Travertine	Classico Beige	e Natural	Stone - Sa	atin Matt Fini	ish					/







MADONNA

Vogue.

Leave the skirting board behind and show off with this double feature piece. Madonna's quirky design will add fun and warmth to any compact space.

						SS MATERIAL	SPH	_	8# KING PRESSUR	120 °C RE WORKING	TEMP. OPEI	OC I/CLOSED YSTEM	H MOUNTING POS.	20 YEARS WARRANTY
PRODUCT NAME		DIMENSION	IS	PIPE CENTRES	FUEL OPTIONS	PIPES OR SECTIONS		OUTPUT IT 50			AVAILAB	E FINISHES		
	Height mm	Length mm	Depth mm	mm	E/H/D		BTU	Watts	Brushed Matt S	Brushed Matt PVD Finish: GS, BS, ABS, CUS, RGS	Brushed Matt PVD Black BKS	Polished P	Polished PVD Finish: GP, BP, ABP, CUP, RGP	Polished PVD Black BKP
MAD400	400	900	425	500	Н	2	1339	392	/	/	/	/	,	/













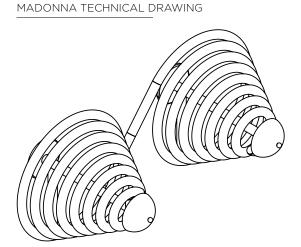












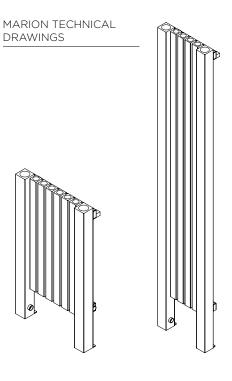
MARION

Subtle luxury.

The simple design encapsulates easy elegance and versatile performance. Marion will enhance any room of the house - no need to banish it to the kitchen or bathroom.

				SS	SP	8	ile .	120 °C	이디	V	20 YEARS
				MATERIAL	FINISH	WORKING F	PRESSURE	WORKING TEMP.	OPEN/CLOSED SYSTEM	MOUNTING POS.	WARRANTY
PRODUCT NAME		DIMENSIONS		PIPE CENTRES	FUEL OPTIONS	PIPES OR SECTIONS		OUTPUT AT 50	AVAII	LABLE FINISHES	
	Height mm	Length mm	Depth mm	mm	E/H/D		BTU	Watts	Brushed Matt S	Polis P	
MAL876	760	430	90	200	E/H/D	16	2739	802	/	-	
MAL1076	760	530	90	300	E/H/D	20	3388	992	/	_	
MAL1276	760	630	90	400	E/H/D	24	4037	1182	/	-	
MAL1476	760	730	90	500	E/H/D	28	4686	1372	/	_	
MAL1676	760	830	90	600	E/H/D	32	5335	1562	/	-	
MAL2076	760	1030	90	800	E/H/D	40	6633	1942	/	_	
MAL2476	760	1230	90	1000	Н	48	7931	2322	/	-	
MAL2876	760	1430	90	1200	Н	56	9229	2702	/	-	
MAL3276	760	1630	90	1400	Н	64	10527	3082	/	,	
MAL3676	760	1830	90	1600	Н	72	11825	3462	/	-	
MAL4076	760	2030	90	1800	Н	80	13123	3842	/	,	
MAL71513	1500	380	80	150	Н	14	5082	1488	/	-	
MAL51816	1800	280	80	50	Н	10	4471	1309	/	,	
MAL61816	1800	330	80	100	Н	12	5335	1562	/		
MAL52018	2000	280	80	50	Н	10	5011	1467	/	,	





Available FINISHES MODEL SHOWN: OTT1760-S-OGT17-LLO (Brushed Matt finish with Glass Top and LED Lighting Kit) MODEL SHOWN: OTT1760-S (Brushed Matt)

OTTOMAN

Strong and sturdy.

Evoking the powerful era of Turkish history for which it is named, this radiator will easily heat a whole room, while optional LED lights and a glass top plate create an arresting transformation after-dark.

10

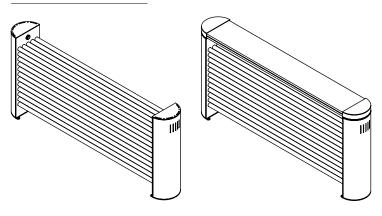
SP

SS

				MATERIAL	. FINISH	WORKING	PRESSURE	WORKING TEM	P. OPEN/CLOSED SYSTEM	MOUNTING POS.	WARRANTY
PRODUCT NAME		DIMENSIONS		PIPE CENTRES	FUEL OPTIONS	PIPES OR SECTIONS		OUTPUT 17 50	AVA	ILABLE FINISHES	
	Height mm	Length mm	Depth mm	mm	E/H/D		BTU	Watts	Brushed Matt S	Polished P	Other
OTT1027	500	970	170	710	Н	27	5356	1571	/	/	
OTT1031	500	970	170	710	Н	31	6037	1771		~	
OTT1049	500	970	170	710	Н	49	8949	2624	/	/	
OTT1060	500	970	170	710	Н	60	13423	3936	/	/	
OTT1227	500	1170	170	910	Н	27	6695	1963	/	/	
OTT1231	500	1170	170	910	Н	31	7547	2213	/	/	
OTT1249	500	1170	170	910	Н	49	11187	3281	/	/	
OTT1260	500	1170	170	910	Н	60	16779	4920	/	/	
OTT1527	500	1470	170	1210	Н	27	8703	2552	/	/	
OTT1531	500	1470	170	1210	Н	31	9811	2877	/	/	
OTT1549	500	1470	170	1210	Н	49	14543	4265	/	/	
OTT1560	500	1470	170	1210	Н	60	21812	6397	/	/	
OTT1727	500	1670	170	1410	Н	27	9372	2748	/	/	
OTT1731	500	1670	170	1410	Н	31	10504	3080	/	/	
OTT1749	500	1670	170	1410	Н	49	15565	4564	/	/	
OTT1760	500	1670	170	1410	Н	60	23351	6848	/	/	
OGT10	24	820	170	Glass Top Kit for	OTT1027 / 1	031 / 1049 / 106	50		/	/	
OGT12	24	1020	170	Glass Top Kit for	OTT1227 / 12	231 / 1249 / 1260)		/	/	
OGT15	24	1320	170	Glass Top Kit for	OTT1527 / 15	531 / 1549 / 156	0		/	·	
OGT17	24	1520	170	Glass Top Kit for	OTT1727 / 17	731 / 1749 / 1760)		·	/	
LLO				LED Light Kit for	r Ottoman Gl	ass Top (Pair)					/

The Glass Top Kits For Ottoman Comes With Either A Brushed Matt Or Polished Edging.

OTTOMAN TECHNICAL DRAWINGS



ОC

FS


PANACEA E

A cure for all your chills.

Alluring, understated elegance; the low-slung radiator sits unobtrusively against the wall, throwing out plenty of heat without feeling the need to shout about it.

				SS MATERIAL	SP FINISH	8# WORKING PF	RESSURE	120 °C WORKING TEMP.	OC OPEN/CLOSED SYSTEM	VH 20 YEARS MOUNTING POS. WARRANTY
PRODUCT NAME		DIMENSIONS		PIPE CENTRES	FUEL OPTIONS	PIPES OR SECTIONS	HEAT AT	OUTPUT AT 50	AVAII	LABLE FINISHES
	Height mm	Length mm	Depth mm	mm	E/H/D		BTU	Watts	Brushed Matt S	Polished P
PANE0504	480	400	70	340	E/H/D	10	1147	336	/	/
PANE0505	480	500	70	440	E/H/D	10	1434	420	/	,
PANE0506	480	600	70	540	E/H/D	10	1721	504	/	,
PANE0507	480	700	70	640	E/H/D	10	2008	588	·	,
PANE0508	480	800	70	740	E/H/D	10	2295	672	/	,
PANE0509	480	900	70	840	E/H/D	10	2582	756	·	,
PANE0510	480	1000	70	940	E/H/D	10	2869	840	,	,
PANE0512	480	1200	70	1140	E/H/D	10	3442	1008	·	,
PANE0514	480	1400	70	1340	E/H/D	10	4016	1176	/	,
PANE0515	480	1500	70	1440	E/H/D	10	4303	1260	· · · · · · · · · · · · · · · · · · ·	/
PANE0516	480	1600	70	1540	E/H/D	10	4590	1344	/	1
PANE0517	480	1700	70	1640	E/H/D	10	4877	1428	·	/
PANE0518	480	1800	70	1740	E/H/D	10	5163	1512	/	/
PANE0520	480	2000	70	1940	E/H/D	10	5737	1680	/	/
PANE0604	620	400	70	340	E/H/D	13	1492	437	/	/
PANE0605	620	500	70	440	E/H/D	13	1865	546	·	/
PANE0606	620	600	70	540	E/H/D	13	2238	655	/	/
PANE0607	620	700	70	640	E/H/D	13	2610	764	/	/
PANE0608	620	800	70	740	E/H/D	13	2983	874	/	/
PANE0609	620	900	70	840	E/H/D	13	3356	983	1	/
PANE0610	620	1000	70	940	E/H/D	13	3729	1092	/	/
PANE0612	620	1200	70	1140	E/H/D	13	4475	1310	/	/
PANE0614	620	1400	70	1340	E/H/D	13	5221	1529	1	7
PANE0615	620	1500	70	1440	E/H/D	13	5594	1638	·	/
PANE0616	620	1600	70	1540	E/H/D	13	5967	1747	/	/
PANE0617	620	1700	70	1640	E/H/D	13	6340	1856	1	/
PANE0618	620	1800	70	1740	E/H/D	13	6713	1966	1	/
PANE0620	620	2000	70	1940	E/H/D	13	7458	2184	1	/
PANE1004	1035	400	70	340	E/H/D	22	2524	739	1	/
PANE1005	1035	500	70	440	E/H/D	22	3155	924	✓	/
PANE1006	1035	600	70	540	E/H/D	22	3787	1109	1	v
PANE1204	1175	400	70	340	E/H/D	25	2869	840	/	/
PANE1205	1175	500	70	440	E/H/D	25	3586	1050	/	/
PANE1206	1175	600	70	540	E/H/D	25	4303	1260	·	/
PANE1504	1500	400	70	340	E/H/D	32	3672	1075	/	/
PANE1505	1500	500	70	440	E/H/D	32	4590	1344	·	/
PANE1506	1500	600	70	540	E/H/D	32	5508	1613	/	/
PANE1804	1825	400	70	340	E/H/D	39	4475	1310	/	,
PANE1805	1825	500	70	440	E/H/D	39	5594	1638	✓	/

PRODUCT NAME		DIMENSIONS		PIPE CENTRES	FUEL OPTIONS	PIPES OR SECTIONS		OUTPUT 20 Tz	AVAILABLE	EFINISHES
	Height mm	Length mm	Depth mm	mm	E/H/D		BTU	Watts	Brushed Matt S	Polished P
PANE1806	1825	600	70	540	E/H/D	39	6713	1966	/	/
PANE2004	2015	400	70	340	E/H/D	43	4934	1445	/	/
PANE2005	2015	500	70	440	E/H/D	43	6167	1806	/	/
PANE2006	2015	600	70	540	E/H/D	43	7401	2167	/	/





PANACEA MIRROR

Need heat? And light? And reflection?

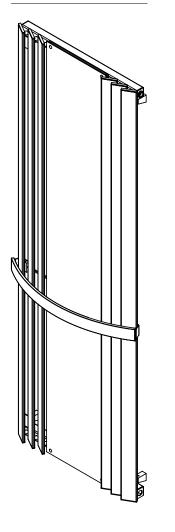
Meet Panacea Mirror - your universal solution. Combining a full-length mirror with attractive louvre-style heated bars and LED lights, this statement piece is perfect for bathrooms, bedrooms and getting ready for a great night out.

Middle Mirror wit	h White	LED		SS MATERIAL	SP FINISH W	8# WORKING PRESSURE		0 °C NG TEMP.	OC OPEN/CLOSED SYSTEM	MOUNTING POS	20 YEARS 6. WARRANTY
PRODUCT NAME	DIMENSIONS			PIPE CENTRES	FUEL OPTIONS	PIPES OR S SECTIONS		OUTPUT 1T 50	A	WAILABLE FINISHE	ES
	Height mm	Length mm	Depth mm	mm	E/H/D		BTU	Watts	Brushed M	att	Polished P
PANM1806	1800	600	70	50-675	E/H/D	6	3002	879	/		/
PANMTR6 (Towel Rail)	650	50	95						/		/



We recommend the 3 Bar Safety Valve for all ELECTRIC ONLY (E) products. Dual Fuel is possible either by use of "T" piece and radiator valve or by use of ONE850 or ONE851 (4 way valve)

PANACEA MIRROR TECHNICAL DRAWING



Available FINISHES







SIGNATURE

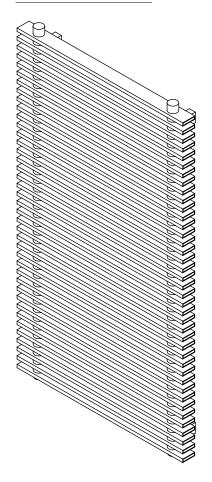
PEGASUS

Let your interior design soar with Pegasus.

Tiered against the wall to create an unusual, slimline look, uncompromising hard edges dissect gorgeously smooth poles. It's a statement piece and then some.

				SS MATERIAL	SP	10# WORKING PRE	SSURE	120 °C WORKING TEMP.	OC OPEN/CLOSED SYSTEM	VH 20 YE MOUNTING POS. WARR.	
PRODUCT NAME		DIMENSIONS		PIPE CENTRES	FUEL OPTIONS	PIPES OR SECTIONS		Γ OUTPUT Γ ΔΤ 50	AVA	ILABLE FINISHES	
	Height mm	Length mm	Depth mm	mm	E/H/D		BTU	Watts	Brushed Matt S	Polished P	
PAG50520	510	550	40	445	E/H/D	20	3039	890	/	-	
PAG51040	1010	550	40	445	E/H/D	40	6079	1780	✓	/	
PAG51560	1510	550	40	445	E/H/D	60	9118	2670	1	/	

PEGASUS TECHNICAL DRAWING



We recommend the 3 Bar Safety Valve for all ELECTRIC ONLY (E) products. Dual Fuel is possible either by use of "T" piece and radiator valve or by use of ONE850 or ONE851 (4 way valve)

MODEL SHOWN: Illustration Purposes Only

Available FINISHES







We recommend the 3 Bar Safety Valve for all ELECTRIC ONLY (E) products. Dual Fuel is possible either by use of "T" piece and radiator valve or by use of ONE850 or ONE851 (4 way valve)

PODIUM

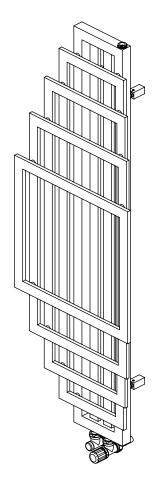
A design that wins bronze, silver and gold. This unusual, yet pleasing combination of squares and vertical lines draws the eye and lightens the mood.

				SS MATERIAL	S.P. FINISH	WORKING PRI	ESSURE	120 °C WORKING TEMP.	OC OPEN/CLOSED	MOUNTING POS.	20 YEARS WARRANTY
									SYSTEM		
PRODUCT NAME		DIMENSIONS		PIPE CENTRES	FUEL OPTIONS	PIPES OR SECTIONS		Γ ΟUTPUT Γ ΔΤ 50	AVA	ILABLE FINISHES	
	Height mm	Length mm	Depth mm	mm	E/H/D		BTU	Watts	Brushed Matt S	Po	lished P
POD412	1200	400	130	50	E/H/D	22	2288	670	/		/

A MAGNIFICENT DECORATIVE EFFECT IN **EVERY ROOM**







Available s MODEL SHOWN: SKL123-20-S (Brushed Matt)

SKUALL

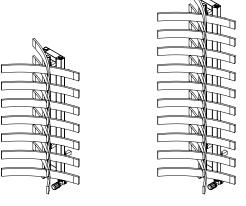
Revel in warmth as the light dances across the intersecting curves of this stunning design.

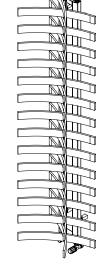
The perfect way to breathe life into any cold space.

			۸	SS MATERIAL I	S Finish wof	10# KING PRESSURE	WORKIN	O °C NG TEMP.	OC OPEN/CLOSED SYSTEM	V MOUNTING POS.	20 YEARS WARRANTY
PRODUCT NAME		DIMENSIONS		PIPE CENTRES	FUEL OPTIONS	PIPES OR SECTIONS		OUTPUT 1 50 TA	,	AVAILABLE FINISHES	
	Height mm	Length mm	Depth mm		E/H/D		BTU	Watts		Brushed Matt S	
SKL08313	770	370	260	118-50	E/H/D	13	1602	469		/	
SKL12320	1190	370	260	118-50	E/H/D	20	2449	717		/	
SKL16327	1610	370	260	118-50	E/H/D	27	3337	977		/	



SKUALL TECHNICAL DRAWINGS





DANCE THE HEAT AND LIGHT ACROSS THE ROOM

We recommend the 3 Bar Safety Valve for all ELECTRIC ONLY (E) products. Dual Fuel is possible either by use of "T" piece and radiator valve or by use of ONE850 or ONE851 (4 way valve)

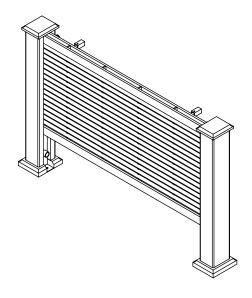


SUMELA

				SS MATERIAL	SH FINISH	10# WORKING PRI	ESSURE '	120 °C WORKING TEMP.	OC CLOSED SYSTEM	W MOUNTING POS.	20 YEARS WARRANTY
PRODUCT NAME		DIMENSIONS		PIPE CENTRES	FUEL OPTIONS	PIPES OR SECTIONS		OUTPUT AT 50	AVAI	LABLE FINISHES	
	Height mm	Length mm	Depth mm	mm	E/H/D		BTU	Watts	Brushed Matt S	0	ther
SUML710	700	945	100	715	Н	36	5533	1620	/		
SUML712	700	1090	100	860	Н	36	6640	1944	/		
SUML715	700				Н	36	8115	2376	/		
SUML718	700	1800	100	1570	Н	36	8853	2592	/		
SUML720	700	2090	100	1860	Н	36	9960	2916	/		
SPSS	Sumela Stain	less Steel Pillars	(Pair)						/		
SPNA	Sumela Black	Granite - Nero	Assoluto Pilla	rs (Pair)							/
SPTC	Sumela Beige	e Travertine - Cl	assico Pillars (I	Pair)							/
SPCM	Sumela Beige	e Marble - Crem	a Marfil Pillars	(Pair)							/
SPVB	Sumela Gree	n Granite - Verd	e Butterfly Pill	ars (Pair)							/
SPLA	Sumela Brow	n Granite - Labi	rador Antique	Pillars (Pair)							/

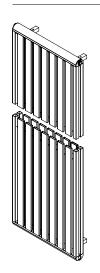



SUMELA TECHNICAL DRAWING













SUPRA DOUBLE

The perfect finishing touch to an ultra-modern bathroom - and why stop there?

This slim, dynamic design will enhance everyone's favourite room.

				SS MATERIAL	SP	10# WORKING PR	ESSURE	120 °C WORKING TEMP.	OC CLOSED SYSTEM	VH MOUNTING POS.	20 YEARS WARRANTY
PRODUCT NAME		DIMENSIONS		PIPE CENTRES	FUEL OPTIONS	PIPES OR SECTIONS		Γ OUTPUT Γ ΔΤ 50	AVAII	LABLE FINISHES	
	Height mm	Length mm	Depth mm	mm	E/H/D		BTU	Watts	Brushed Matt S	Poli:	shed
SUPD45	450	550	50	640-420	E/H/D	22	2432	712	/	,	,
SUPD46	450	660	50	750-420	E/H/D	26	2910	852	/		′
SUPD47	450	770	50	860-420	E/H/D	30	3385	991	/		,
SUPD48	450	880	50	970-420	E/H/D	34	3863	1131	/		,
SUPD64	600	440	50	530-570	E/H/D	18	2606	763	,	,	,
SUPD65	600	550	50	640-570	E/H/D	22	3241	949	,		,
SUPD66	600	660	50	750-570	E/H/D	26	3877	1135	,		,
SUPD67	600	770	50	860-570	E/H/D	30	4512	1321	,		,
SUPD84	800	440	50	530-770	E/H/D	18	3518	1030	,	,	,
SUPD85	800	550	50	640-770	E/H/D	22	4375	1281	,	,	,
SUPD86	800	660	50	750-770	E/H/D	26	5233	1532	,	,	,
SUPD103	1000	330	50	420-970	E/H/D	14	3286	962	/		,
SUPD104	1000	440	50	530-970	Н	18	4348	1273	/		,
SUPD105	1000	550	50	640-970	E/H/D	22	5407	1583	-		,
SUPD106	1000	660	50	750-970	E/H/D	26	6466	1893	/	,	,
SUPD122	1200	220	50	310-1170	Н	10	2671	782	/	,	,
SUPD123	1200	330	50	420-1170	Н	14	3945	1155	/	,	,
SUPD124	1200	440	50	530-1170	Н	18	5216	1527	/		,
SUPD125	1200	550	50	640-1170	E/H/D	22	6490	1900	/	•	,
SUPD126	1200	660	50	750-1170	E/H/D	26	7760	2272	1		<i>'</i>
SUPD152	1500	220	50	310-1470	Н	10	3340	978	1		/
SUPD153	1500	330	50	420-1470	Н	14	4929	1443	/		′
SUPD154	1500	440	50	530-1470	Н	18	6520	1909	/		,
SUPD155	1500	550	50	640-1470	E/H/D	22	8112	2375	/		′
SUPD182	1800	220	50	310-1770	Н	10	4006	1173	/		′
SUPD183	1800	330	50	420-1770	Н	14	5912	1731	/		′
SUPD184	1800	440	50	530-1770	Н	18	7818	2289	/		,
SUPD185	1800	550	50	640-1770	E/H/D	22	9728	2848	/		,
SUPD202	2000	220	50	310-1970	Н	10	4454	1304	/		<i>'</i>
SUPD203	2000	330	50	420-1970	Н	14	6572	1924	/		′
SUPD204	2000	440	50	530-1970	Н	18	8682	2542	/		<i>'</i>
SUPD205	2000	550	50	640-1970	E/H/D	22	10814	3166	-		′

We recommend the 3 Bar Safety Valve for all ELECTRIC ONLY (E) products. Dual Fuel is possible either by use of "T" piece and radiator valve or by use of ONE850 or ONE851 (4 way valve)

SUPRA SINGLE

			SS MATERIAL	SP+ FINISH	104 WORKING PRESSURE	120 °C WORKING TEMP.	OC CLOSED SYSTEM	WH MOUNTING POS.	20 YEARS WARRANTY
IMENSIONS	PIPE CENTRES	FUEL OPTIONS	PIPES OR SECTIONS	HEAT OL AT ΔT		А	VAILABLE FINISHES		

PRODUCT NAME	D	IMENSION:	S	PIPE CENTRES	FUEL OPTIONS	PIPES OR SECTIONS		AT OUTPUT AVAILABLE FINISHES AT AT 50						
	Height mm	Length mm	Depth mm	mm	E/H/D		BTU	Watts	Brushed Matt S	Brushed Matt PVD GS, BS, ABS, CUS, RGS	Brushed Matt PVD Black BKS	Polished P	Polished PVD GP, BP, ABP, CUP, RGP	Polished PVD Black BKP
SUPS63	600	315	30	405-570	E/H/D	6	943	276	/	/	/	/	/	/
SUPS64	600	425	30	515-570	E/H/D	8	1257	368	1	~	1	/	/	/
SUPS65	600	535	30	625-570	E/H/D	10	1728	506	1	/	1	/	*	✓
SUPS67	600	700	30	790-570	E/H/D	13	2043	598	1	/	1	/	/	/
SUPS68	600	810	30	900-570	E/H/D	15	2357	690	1	/	1	/	/	/
SUPS104	1000	425	30	515-970	E/H/D	8	2104	616	1	/	1	/	/	✓
SUPS105	1000	535	30	625-970	E/H/D	10	2893	847	1	/	1	1	/	1
SUPS107	1000	700	30	790-970	E/H/D	13	3419	1001	1	1	/	/	/	1
SUPS124	1200	425	30	515-1170	E/H/D	8	2541	744	1	1	/	/	/	/
SUPS125	1200	535	30	625-1170	E/H/D	10	3494	1023	1	1	/	/	/	1
SUPS127	1200	700	30	790-1170	E/H/D	13	4129	1209	1	1	/	/	/	/
SUPS153	1500	315	30	405-1470	E/H/D	6	2377	696	1	1	1	1	/	1
SUPS154	1500	425	30	515-1470	E/H/D	8	3170	928	1	1	1	1	/	1
SUPS155	1500	535	30	625-1470	E/H/D	10	4358	1276	1	1	1	1	/	1
SUPS182	1800	205	30	295-1770	Н	4	1899	556	1	1	1	1	/	1
SUPS183	1800	315	30	405-1770	E/H/D	6	2849	834	1	1	1	1	/	1
SUPS184	1800	425	30	515-1770	Н	8	3798	1112	1	1	1	1	/	1
SUPS185	1800	535	30	625-1770	Н	10	5222	1529	1	1	1	1	/	1
SUPS202	2000	205	30	295-1970	Н	4	2118	620	1	1	1	1	/	1
SUPS203	2000	315	30	405-1970	Н	6	3177	930	1	1	1	1	/	1
SUPS204	2000	425	30	515-1970	Н	8	4235	1240	1	/	1	1	/	1





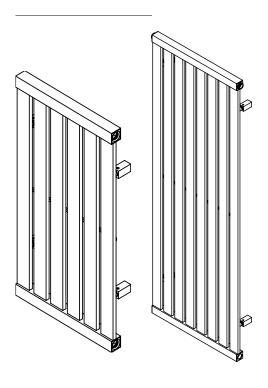




POLISHED PVD



SUPRA SINGLE TECHNICAL DRAWINGS





SUPRA TRIPLE

SS	SP	104	120 °C	OC	VH	20 YEARS
MATERIAL	FINISH	WORKING PRESSURE	WORKING TEMP.	CLOSED SYSTEM	MOUNTING POS.	WARRANTY


PRODUCT NAME	DIMENSIONS			PIPE CENTRES	FUEL OPTIONS	PIPES OR SECTIONS	NS AT AT 50		AVAILABLE FINISHES		
	Height mm	Length mm	Depth mm	mm	E/H/D		BTU	Watts	Brushed Matt S	Polished P	
SUPT45	450	550	70	640-420	Н	31	3247	951	/	/	
SUPT46	450	660	70	750-420	Н	37	3885	1137	/	·	
SUPT47	450	770	70	860-420	E/H/D	43	4520	1323	*	/	
SUPT48	450	880	70	970-420	E/H/D	49	5159	1510	/	·	
SUPT64	600	440	70	530-570	Н	25	3481	1019	*	✓	
SUPT65	600	550	70	640-570	Н	31	4329	1267	·	·	
SUPT66	600	660	70	750-570	Н	37	5177	1516	*	≠	
SUPT67	600	770	70	860-570	E/H/D	43	6025	1764	·	·	
SUPT84	800	440	70	530-770	Н	25	4697	1375	*	·	
SUPT85	800	550	70	640-770	Н	31	5843	1711	·	/	
SUPT86	800	660	70	750-770	Н	37	6986	2045	*	/	
SUPT103	1000	330	70	420-970	Н	19	4387	1284	·	/	
SUPT104	1000	440	70	530-970	Н	25	5806	1700	/	/	
SUPT105	1000	550	70	640-970	Н	31	7220	2114	,	,	
SUPT106	1000	660	70	750-970	Н	37	8633	2528	,	,	
SUPT122	1200	220	70	310-1170	Н	13	3566	1044	·	/	
SUPT123	1200	330	70	420-1170	Н	19	5268	1542	/	/	
SUPT124	1200	440	70	530-1170	Н	25	6964	2039	·	/	
SUPT125	1200	550	70	640-1170	Н	31	8664	2537	/	/	
SUPT126	1200	660	70	750-1170	Н	37	10360	3033	·	/	
SUPT152	1500	220	70	310-1470	Н	13	4460	1306	/	/	
SUPT153	1500	330	70	420-1470	Н	19	6581	1927	·	/	
SUPT154	1500	440	70	530-1470	Н	25	8706	2549	/	✓	
SUPT155	1500	550	70	640-1470	Н	31	10831	3171	·	/	
SUPT182	1800	220	70	310-1770	Н	13	5350	1566	,	/	
SUPT183	1800	330	70	420-1770	Н	19	7895	2311	·	/	
SUPT184	1800	440	70	530-1770	Н	25	10439	3056	,	/	
SUPT185	1800	550	70	640-1770	Н	31	12986	3802	·	/	
SUPT202	2000	220	70	310-1970	Н	13	5946	1741	,	,	
SUPT203	2000	330	70	420-1970	Н	19	8773	2569	,	,	
SUPT204	2000	440	70	530-1970	Н	25	11591	3394	,	/	
SUPT205	2000	550	70	640-1970	Н	31	14436	4227	,	/	

Available FINISHES





We recommend the 3 Bar Safety Valve for all ELECTRIC ONLY (E) products. Dual Fuel is possible either by use of "T" piece and radiator valve or by use of ONE850 or ONE851 (4 way valve)





We recommend the 3 Bar Safety Valve for all ELECTRIC ONLY (E) products. Dual Fuel is possible either by use of "T" piece and radiator valve or by use of ONE850 or ONE851 (4 way valve)

MODEL SHOWN: TAV1820 (Mild Steel)

The image above shows Tardis featuring the beautiful calligraphic signature of the Ottoman Sultan (Suleyman, the Magnificent) in a highly polished cracked gold. The signature shown is for illustrative purposes only. Tardis is a made to order with your very own image.

TARDIS

Blending artistry and function.

A truly bespoke radiator, top-class heating technology lies behind a glass front which can be printed with any high-quality picture of your choice. From a family portrait to a favourite view or a conceptual design, the possibilities are limitless – and the end result, glorious.

TARDIS	Stai	nless	Steel	MATER	_	S FINISH	WORKING PRESSURE	120 WORKING	_	OC OPEN/CLOSED SYSTEM	MOUNTING POS.	20 YEARS WARRANTY
PRODUCT NAME		DIMENSIONS		PIPE CENTRES	FUE OPTIC		PIPES OR SECTIONS	HEAT OU AT ΔT			AVAILABLE FINISHES	5
	Height mm	Length mm	Depth mm	mm	E/H/	D D		BTU	Watts		Brushed Matt S	
TAV1820	1820	515	90	450-50	E/H/	'D	20	9290	2720		/	

Tardis in Stainless Steel features a printed customisable glass front.

TARDIS	Milo	Steel		MATER		WORKING PRESSURE	WORKING TEMP	C OPEN/CLOSED SYSTEM	MOUNTING POS.	WARRANTY
PRODUCT NAME	DIMENSIONS			PIPE CENTRES	FUEL OPTIONS	PIPES OR SECTIONS	HEAT OUTPUT AT ΔT 50		AVAILABLE FINISHES	5
	Height mm	Length mm	Depth mm	mm	E/H/D		BTU Wat	ts	Black B	
TAT1820	1820	515	90	585-50	Н	20	9156 268	31	/	

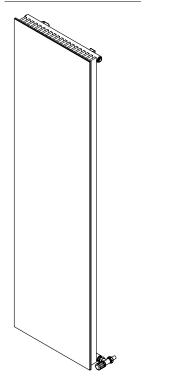
TRULY BESPOKE. THE POSSIBILITIES ARE ENDLESS

Add your own personal signature piece to any room with Tardis, exclusively Made to Order. Choose any image you desire; a family portrait, a photo montage of favourite memories, a scenic landscape, an abstract design of your own creation – anything is possible.

A glass finish vacuum seals your unique image behind a layer of shatterproof glass, and all fixings can be discreetly located behind the radiator so as not to detract from your design.

We produce each Tardis with great care, offering you the flexibility of size and attention to detail which these signature home pieces deserve.

TARDIS TECHNICAL DRAWING



Available FINISHES

STANDARD FINISH



BRUSHED MATT PVD






TIRENDAZ

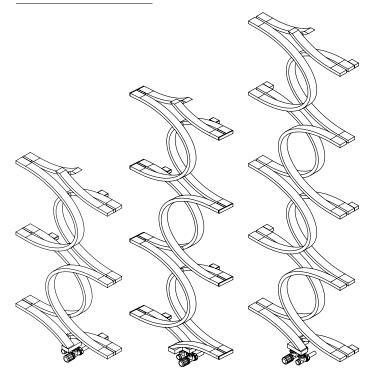
This elegant Turkish delight takes its name from the powerful accuracy of historical Ottoman archers, while the design evokes mosaic patterns from the period. This vertical, heated towel rail creates a symmetry of perfect curves that pleases the eye and settles the mind.

					SS MATERIAL	SH FINISH		PRESSURE	120°C WORKING TEMP.	OC OPEN/CLOSED SYSTEM	MOUNTING POS.	20 YEARS WARRANTY
PRODUCT NAME		DIMENSIONS		PIPE CENTRES	FUEL PIPES OR HEAT OUTPUT OPTIONS SECTIONS AT \$150		AVAILABLE FINISHES					
	Height mm	Length mm	Depth mm	mm	E/H/D		BTU	Watts	Brushed Matt S	Brushed Matt P\GS, BS, ABS, CUS,		Matt PVD Black BKS
TRZ6098	930	570	115	50	Н	8	1134	332	/	/		/
TRZ61310	1315	570	115	50	Н	10	1506	441	/	/		/
TRZ61712	1700	570	115	50	Н	12	1899	556	/	/		/



MODEL SHOWN: TRZ613-10-GS (Gold Satin)

TIRENDAZ TECHNICAL DRAWINGS








MODEL SHOWN: TW2009z720-P (Polished)

TWISTER TECHNICAL DRAWINGS



TWISTER

Unusual elegance.

A range of bold designs twisted along the entire length of the bars to reveal attractive alternating brushed and polished steel. These timeless radiators are the perfect talking point.

		SS MATERIAL	SP+ FINISH	WORKING PRESSURE	120 °C WORKING TEM	OC P. OPEN/CLOSED SYSTEM	VH MOUNTING POS.	20 YEARS WARRANTY
PRODUCT NAME		DIMENSIONS		PIPE CENTRES	FUEL OPTIONS	PIPES OR SECTIONS	HEAT OUTPU' AT Δ T 50	Г
	Height mm	Length mm	Depth mm	mm	E/H/D		BTU	Watts
TW1505z180	1500	220	55	50	Н	5	2015	590
TW1505z360	1500	220	55	50	Н	5	2015	590
TW1507z180	1500	310	55	50-400	E/H/D	7	2821	826
TW1507z360	1500	310	55	50-400	E/H/D	7	2821	826
TW1509z180	1500	400	55	50-490	E/H/D	9	3627	1062
TW1509z360	1500	400	55	50-490	E/H/D	9	3627	1062
TW1805z180	1800	220	55	50	Н	5	2384	698
TW1805z360	1800	220	55	50	Н	5	2384	698
TW1807z180	1800	310	55	50-400	E/H/D	7	3337	977
TW1807z360	1800	310	55	50-400	E/H/D	7	3337	977
TW1809z180	1800	400	55	50-490	E/H/D	9	4290	1256
TW1809z360	1800	400	55	50-490	E/H/D	9	4290	1256
TW2005z180	2000	220	55	50	Н	5	2647	775
TW2005z360	2000	220	55	50	Н	5	2647	775
TW2005z720	2000	220	55	50	Н	5	2647	775
TW2007z180	2000	310	55	50-400	E/H/D	7	3706	1085
TW2007z360	2000	310	55	50-400	E/H/D	7	3706	1085
TW2007z720	2000	310	55	50-400	E/H/D	7	3706	1085
TW2009z180	2000	400	55	50-490	E/H/D	9	4765	1395
TW2009z360	2000	400	55	50-490	E/H/D	9	4765	1395
TW2009z720	2000	400	55	50-490	E/H/D	9	4765	1395



STANDARD FINISHES



BRUSHED MATT PVD













POLISHED PVD













ALTERNATING PVD FINISHES













Twister is a hand-formed design using unique, manual twisting processes. Some variation in measurement and uniformity may occur.

All Twister size variants are available in the finishes depicted here. For more information, please contact your local AEON Representative.



WAVE

Woven loveliness.

This piece works horizontally or vertically, and brings a pleasing sense of order to the room. Sensuous and tactile, with a range of stone finishes available for the supportive pillars, this gorgeous radiator will appeal to more than just one of your senses.

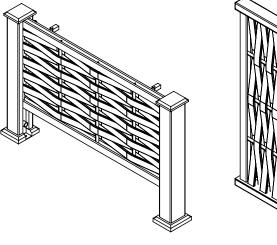
$\bigvee \triangle \bigvee$	′Е но	rizon	tal	S MATE			S PRESSURE	120 °C WORKING TEMP.	OC OPEN/CLOSED SYSTEM	H MOUNTING POS.	20 YEARS WARRANTY
PRODUCT NAME		DIMENSIONS		PIPE CENTRES	FUEL OPTIONS	PIPES OR SECTIONS	HEAT C AT Δ		AVAIL	ABLE FINISHES	
	Height mm	Length mm	Depth mm		E/H/D		BTU	Watts	Brushed Matt S	Natura	Stone
WA710h	700	1130	140	860	Н	14	3897 1141		/		
WA715h	700	1630	140	1360	Н	14	5846	1712	-		
WA720h	700	2130	140	1860	Н	14	7793	2282	1		
WPSS	Stainless Stee	el Pillars (Pair)							-		
WPNA	Black Granite	- Nero Assoluto	Pillars (Pair)								,
WPTC	Beige Travert	ine - Classico Pi	llars (Pair)								,
WPCM	Beige Marble - Crema Marfil Pillars (Pair)										,
WPVB	Green Granite - Verde Butterfly Pillars (Pair)										,
WPLA	Brown Granit	e - Labrador An	tique Pillars (Pair)							,

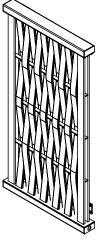
WAVE V	ertic	al		SS MATERIAL	S FINISH	WORKING PRESSI		120 °C KING TEMP.	OC OPEN/CLOSED SYSTEM	W MOUNTING POS.	20 YEARS WARRANTY
PRODUCT NAME	DIMENSIONS			PIPE CENTRES	FUEL OPTION:	PIPES OR S SECTIONS		OUTPUT 150	AV	/AILABLE FINISHES	
	Height mm	Length mm	Depth mm		E/H/D		BTU	Watts		Brushed Matt S	
WA106v	1070	550	70	50-640	Н	14	3897	1141		/	
WA166v	1570	550	70	50-640	Н	14	5846	1712		/	
WA216v	2070	550	70	50-640	Н	14	7793	2282		/	





MODEL SHOWN: WA106v-S (Brushed Matt)

WAVE TECHNICAL DRAWINGS











MODEL SHOWN ABOVE: ZigZag K ZK155-S (Brushed Matt)

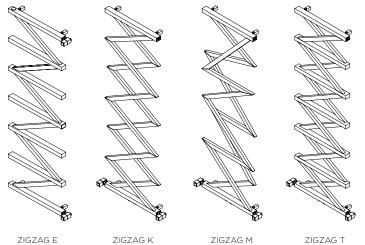
ZIGZAG

Super symmetry or conscious chaos? You decide. The geometric variations of Zig Zag introduce arresting patterns and sleek forms into your space - as well as comfort and warmth.

					SS MATERIAL	SH FINISH	WORKING	PRESSURE	120°C WORKING TEMP.	OC OPEN/CLOSED SYSTEM	MOUNTIN	20 YEARS WARRANTY
PRODUCT NAME		DIMENSIONS		PIPE CENTRES	FUEL OPTIONS	PIPES OR SECTIONS		OUTPUT 1 50	AVAILABLE FINISHES			
	Height mm	Length mm	Depth mm	mm	E/H/D		BTU	Watts	Brushed Matt Brushed Matt PVD B GS, BS, ABS, CUS, RGS		att PVD Black BKS	
ZE155	1500	500	40	1470	E	13	1264	370	·	/		/
ZK155	1500	500	40	590-50	E/H/D	14	1296	380	~	/		/
ZT155	1500	500	40	590-50	E/H/D	19	1742	510	/	/		1
ZM155	1500	500	40	590-50	E/H/D	14	1,296	380	/	·		/



ZIGZAG TECHNICAL DRAWINGS



These signature radiators are designed as an opportunity to experiment with unique shapes in the home. The 4 geometric shape ranges E, K, T and M each introduce an individual pattern, to frame any room while delivering the comfort and warmth we all desire.

MODEL SHOWN: ZigZag M ZM155-S (Brushed Matt)

We recommend the 3 Bar Safety Valve for all ELECTRIC ONLY (E) $\,$ products. Dual Fuel is possible either by use of "T" piece and radiator valve or by use of ONE850 or ONE851 (4 way valve)











ARAT E	160	MYSTIC E	171
ARAT L	162	MYSTIC L	172
IMZA	164	RENDE	174
KARE	166	SOFI	176
LUNAR	168	STRIA	178
MERIDIEN	170	VENETIAN	180

20 YEARS WARRANTY



ARAT E

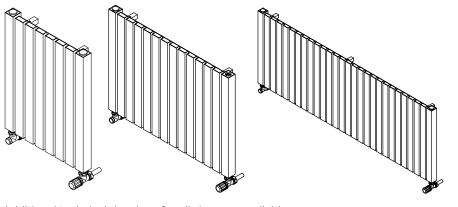
Discretion meets elegance.

Practicality meets style. With more than 40 different sizes across the range, Arat offers total versatility, with a heat kick that belies its subtle appearance.


						SS	SP+		10	120 °C		OC	VH	20 YEARS
						MATERIAL	FINISH	WOR	KING PRESSUR	E WORKING	TEMP. (OPEN/CLOSED SYSTEM	MOUNTING POS.	WARRANTY
PRODUCT NAME		DIMENSION	15	PIPE CENTRES	FUEL OPTIONS	PIPES OR SECTIONS	HEAT ΟΙ AT ΔΊ				AVAI	LABLE FINISHE	es .	
	Height mm	Length mm	Depth mm	mm	E/H/D		BTU	Watts	Brushed Matt S	Brushed Matt PVD Finish: GS, BS, ABS, CUS, RGS	Brushed PVD Bli BKS	ack P	Polished PVD Finish: GP, BP, ABP, CUP, RGP	Polished PVD Black BKP
ARE855	500	390	40	350	E/H/D	8	1441	422	/	1	/	/	/	/
ARE1055	500	490	40	450	E/H/D	10	1790	524	/	-	/	1	/	/
ARE1255	500	590	40	550	E/H/D	12	2138	626	/	1	/	1	/	/
ARE1455	500	690	40	650	E/H/D	14	2493	730	/	-	/	1	/	/
ARE1655	500	790	40	750	E/H/D	16	2835	830	/	1	/	/	/	/
ARE2055	500	990	40	950	E/H/D	20	3532	1034	/	1	/	/	/	/
ARE2455	500	1190	40	1150	Н	24	4229	1238	/	1	1	/	/	/
ARE2855	500	1390	40	1350	Н	28	4925	1442	/	/	/	/	/	/
ARE3255	500	1590	40	1550	Н	32	5622	1646	/	/	1	/	/	/
ARE3655	500	1790	40	1750	Н	36	6319	1850	1	1	/	/	/	/
ARE4055	500	1990	40	1950	Н	40	7016	2054	/	1	1	/	/	/
ARE866	600	390	40	350	E/H/D	8	1730	506	1	1	/	/	/	/
ARE1066	600	490	40	450	E/H/D	10	2148	629	/	1	1	/	/	/
ARE1266	600	590	40	550	E/H/D	12	2566	751	1	1	/	/	/	/
ARE1466	600	690	40	650	E/H/D	14	2992	876	/	/	/	/	/	/
ARE1666	600	790	40	750	E/H/D	16	3402	996	/	/	/	/	/	/
ARE2066	600	990	40	950	E/H/D	20	4238	1241	/	/	/	/	/	/
ARE2466	600	1190	40	1150	Н	24	5074	1486	1	1	/	/	/	/
ARE2866	600	1390	40	1350	Н	28	5910	1730	/	/	1	/	/	
ARE3266	600	1590	40	1550	Н	32	6746	1975	1	1	/	,	/	/
ARE3666	600	1790	40	1750	Н	36	7583	2220	1	/	1	,	/	/
ARE4066	600	1990	40	1950	Н	40	8419	2465	/	/	/	/	,	/



ARAT E TECHNICAL DRAWINGS



Additional technical drawings for all sizes are available.



ARAT L

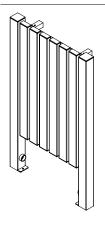
Discretion meets elegance.

Practicality meets style. With more than 40 different sizes across the range, Arat offers total versatility, with a heat kick that belies its subtle appearance.

						SS	SP+		10	120	9	OC	V	20 YEARS
						MATERIAL	FINISH	WOF	RKING PRESSUR	E WORKING	TEMP. C	PEN/CLOSED SYSTEM	MOUNTING POS.	WARRANTY
PRODUCT NAME		DIMENSION	IS	PIPE CENTRES	FUEL OPTIONS	PIPES OR SECTIONS	HEAT ΟΙ AT ΔΤ				AVAIL	ABLE FINISHES		
	Height mm	Length mm	Depth mm	mm	E/H/D		BTU	Watts	Brushed Matt S	Brushed Matt PVD Finish: GS, BS, ABS, CUS, RGS	Brushed I PVD Bla BKS		Polished PVD Finish: GP, BP, ABP, CUP, RGP	Polished PVD Black BKP
ARL865	660	390	40	200	E/H/D	8	1551	454	1	/	/	/	/	/
ARL1065	660	490	40	300	E/H/D	10	1899	556	/	/	/	/	/	/
ARL1265	660	590	40	400	E/H/D	12	2247	658	1	/	/	/	/	/
ARL1465	660	690	40	500	E/H/D	14	2596	760	/	/	/	/	/	/
ARL1665	660	790	40	600	E/H/D	16	2944	862	1	/	/	/	/	/
ARL2065	660	990	40	800	E/H/D	20	3641	1066	1	1	/	/	/	/
ARL2465	660	1190	40	1000	Н	24	4338	1270	/	1	/	/	/	/
ARL2865	660	1390	40	1200	Н	28	5427	1589	1	1	/	/	/	/
ARL3265	660	1590	40	1400	Н	32	5731	1678	/	/	/	/	/	/
ARL3665	660	1790	40	1600	Н	36	6428	1882	/	1	/	/	/	/
ARL4065	660	1990	40	1800	Н	40	7125	2086	/	/	/	/	/	/
ARL876	760	390	40	200	E/H/D	8	1861	545	/	1	/	/	-	/
ARL1076	760	490	40	300	E/H/D	10	2279	667	/	1	/	/	/	/
ARL1276	760	590	40	400	E/H/D	12	2697	790	/	1	/	/	/	~
ARL1476	760	690	40	500	E/H/D	14	3115	912	/	/	/	/	/	/
ARL1676	760	790	40	600	E/H/D	16	3533	1034	/	1	/	/	-	/
ARL2076	760	990	40	800	E/H/D	20	4369	1279	/	1	/	/	1	/
ARL2476	760	1190	40	1000	Н	24	5205	1524	/	1	/	/	-	/
ARL2876	760	1390	40	1200	Н	28	6513	1907	/	1	1	/	1	/
ARL3276	760	1590	40	1400	Н	32	6878	2014	/	1	/	/	-	-
ARL3676	760	1790	40	1600	Н	36	7714	2258	/	1	/	/	/	/
ARL4076	760	1990	40	1800	Н	40	8550	2503	/	/	/	/	/	,



ARAT L TECHNICAL DRAWING



IMZA

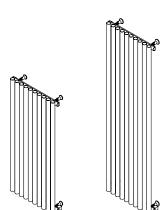
Reliable and beautiful, created from top quality materials.

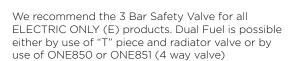
With a towel bar option for added versatility, this slim radiator will become an invaluable part of your home in no time at all.

						SS MATERIAL	SP+ FINISH	-	10# KING PRESSUR	120 °C	TEMP. OPE	OC :N/CLOSED SYSTEM	VH MOUNTING POS.	20 YEARS WARRANTY
PRODUCT NAME	D	IMENSION	S	PIPE CENTRES	FUEL OPTIONS	PIPES OR SECTIONS	HEAT C				AVAILAE	BLE FINISHES		
	Height mm	Length mm	Depth mm	mm	E/H/D		BTU	Watts	Brushed Matt S	Brushed Matt PVD Finish: GS, BS, ABS, CUS, RGS	Brushed Mai PVD Black BKS		Polished PVD Finish: GP, BP, ABP, CUP, RGP	Polished PVD Black BKP
IMZ100	1000	470	50	433	E/H/D	10	2978	872	/	1	/	/	/	/
IMZ150	1500	470	50	433	E/H/D	10	4485	1313	/	/	/	1	/	/
IMZ180	1800	470	50	433	E/H/D	10	5362	1570	/	1	/	1	/	/
IMZ200	2000	470	50	433	E/H/D	10	5960	1745	/	/	/	1	/	/
ITB10	32	420	60						/	1	/	1	/	/



IMZA TECHNICAL DRAWINGS









165

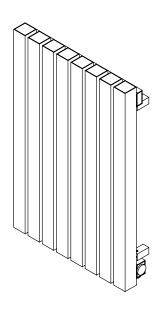


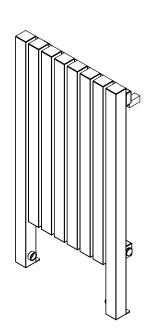






KARE TECHNICAL DRAWINGS







MODEL SHOWN: KRL876-S (Brushed Matt)

KARE

A traditional, square design, Kare is equally suitable for the home or workspace.

This compact radiator offers smooth lines and superb heat delivery. Easy to install; effortless to live with.

KARE	Е			SS MATERIA	SP AL FINISH	10e	_	120 °C WORKING TEMP.	OC OPEN/CLOSED SYSTEM	VH MOUNTING POS.	20 YEARS WARRANTY
PRODUCT NAME		DIMENSIONS		PIPE CENTRES	FUEL OPTIONS	PIPES OR SECTIONS	HEAT C		AVAIL	ABLE FINISHES	
	Height mm	Length mm	Depth mm	mm	E/H/D		BTU	Watts	Brushed Matt S	Polis P	
KRE866	600	390	70	350	E/H/D	8	1885	552	/	/	
KRE1066	600	490	70	450	E/H/D	10	2357	690	/	/	
KRE1266	600	590	70	550	E/H/D	12	2828	828	/	/	
KRE1466	600	690	70	650	E/H/D	14	3299	966	/	1	
KRE1666	600	790	70	750	E/H/D	16	3771	1104	/	/	
KRE2066	600	990	70	950	E/H/D	20	4714	1380	/	1	
KRE2466	600	1190	70	1150	Н	24	5656	1656	/	1	
KRE2866	600	1390	70	1350	Н	28	6599	1932	/	1	
KRE3266	600	1590	70	1550	Н	32	7542	2208	/	/	
KRE3666	600	1790	70	1750	Н	36	8484	2484	/	1	

	- 1			SS	SP	10	i)	120 °C		V	20 YEARS
KARI				MATERIAL	FINISH	WORKING F	PRESSURE	WORKING TEMP.	OPEN/CLOSED SYSTEM	MOUNTING POS.	WARRANTY
PRODUCT NAME		DIMENSIONS		PIPE CENTRES	FUEL OPTIONS	PIPES OR SECTIONS		OUTPUT AT 50	AVAIL	ABLE FINISHES	
	Height mm	Length mm	Depth mm	mm	E/H/D		BTU	Watts	Brushed Matt S	Polis F	
KRL876	760	390	70	200	E/H/D	8	1988	582	/	,	
KRL1076	760	490	70	300	E/H/D	10	2459	720	/	,	
KRL1276	760	590	70	400	E/H/D	12	2931	858	/		
KR L1476	760	690	70	500	E/H/D	14	3402	996	/		
KRL1676	760	790	70	600	E/H/D	16	3873	1134	/		
KRL2076	760	990	70	800	E/H/D	20	4816	1410	/		
KRL2476	760	1190	70	1000	Н	24	5759	1686	/		
KRL2876	760	1390	70	1200	Н	28	6701	1962	/		
KRL3276	760	1590	70	1400	Н	32	7644	2238	/		
KRL3676	760	1790	70	1600	Н	36	8587	2514	/		
KRL71513	1500	340	60	150	Н	7	3720	1089	/		
KRL51816	1800	240	60	50	Н	5	3299	966	/		
KRL61816	1800	290	60	100	Н	6	3928	1150	/	,	
KRL52018	2000	340	60	150	Н	5	3692	1081	/		

LUNAR

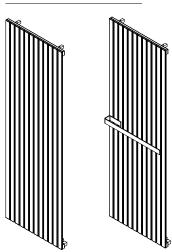
Space-age sophistication.

Vertical columns reach for the stars in this visually-stunning radiator that's guaranteed to banish the chill. With a sleek towel bar and AEON's stunning Infini mirror available as accessories, Lunar really is out of this world.

						SS MATERIAL	SIPI+ FINISH	WORK	8. KING PRESSUR	120 °C E WORKING		CLOSED	MOUNTING POS.	20 YEARS WARRANTY
											SYS	STEM		
PRODUCT NAME		IMENSION	IS	PIPE CENTRES	FUEL OPTIONS	PIPES OR SECTIONS	HEAT O				AVAILABL	E FINISHES		
	Height mm	Length mm	Depth mm	mm	E/H/D		BTU	Watts	Brushed Matt S	Brushed Matt PVD Finish: GS, BS, ABS, CUS, RGS	Brushed Matt PVD Black BKS	Polished P	Polished PVD Finish: GP, BP, ABP, CUP, RGP	Polished PVD Black BKP
LUN1505	1500	240	30	200	Н	5	1985	582	/	/	/	/	/	/
LUN1507	1500	340	30	300	Н	7	2779	815	1	/	1	/	1	-
LUN1510	1500	490	30	450	Н	10	3969	1164	1	/	1	/	/	-
LUN1515	1500	740	30	700	Н	15	5954	1746	1	/	1	/	1	1
LUN1520	1500	990	30	950	Н	20	7938	2328	1	/	1	1	1	1
LUN1805	1800	240	30	200	Н	5	2380	698	1	/	1	/	1	1
LUN1807	1800	340	30	300	Н	7	3332	977	1	1	1	1	1	1
LUN1810	1800	490	30	450	Н	10	4760	1396	1	1	1	1	1	-
LUN1812	1800	590	30	550	Н	12	5712	1675	1	1	1	1	1	1
LUN2005	2000	240	30	200	Н	5	2646	776	/	/	1	/	/	*
LUN2007	2000	340	30	300	Н	7	3703	1086	1	1	1	1	1	1
LUN2007T	2000	320	30	280	Н	7	3683	1080	1	1	1	1	1	-
LUN2010	2000	490	30	450	Н	10	5292	1552	1	1	1	1	1	1
LUN2012	2000	590	30	550	Н	12	6349	1862	1	1	1	/	1	1
LUNTB5	40	240	60						1	1	1	/	1	1
LUNTB7	40	340	60						1	/	1	/	1	1
LUNTB10	40	490	60						1	/	1	/	1	/

- Infini Mirror is compatible with Lunar.
 LUNTB10, LUNTB5 and LUNTB7 are Lunar Towel Bar Accessories.

LUNAR TECHNICAL DRAWINGS









MERIDIEN

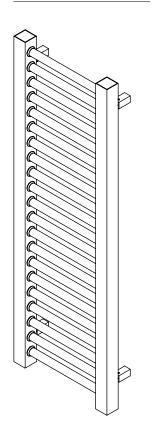
Strike a course for this tall, ladder-style radiator, which doubles as a towel rail.

Its super narrow dimensions make it perfect for rooms with high ceilings and limited wall space.

						SS MATERIAL	SPH FINISH		104 KING PRESSUR	120°C E WORKING	TEMP. OPI	OC EN/CLOSED SYSTEM	MOUNTING POS.	20 YEARS WARRANTY
PRODUCT NAME	С	DIMENSION	CENTRES OPTIONS SECTIONS AT AT 50											
	Height mm	Length mm	Depth mm	mm	E/H/D		BTU	Watts	Brushed Matt S	Brushed Matt PVD Finish: GS, BS, ABS, CUS, RGS	Brushed Ma PVD Black BKS		Polished PVD Finish: GP, BP, ABP, CUP, RGP	Polished PVD Black BKP
MER10	1000	330	40	290	E/H/D	21	1766	517	/	/	/	/	/	/
MER15	1500	330	40	290	E/H/D	32	2497	731	/	1	/	1	/	/
MER18	1800	330	40	290	E/H/D	39	3173	929	1	1	1	1	/	/
MER20	2000	330	40	290	E/H/D	43	3532	1034	/	✓	1	/	/	/




MERIDIEN TECHNICAL DRAWING



We recommend the 3 Bar Safety Valve for all ELECTRIC ONLY (E) products. Dual Fuel is possible either by use of "T" piece and radiator valve or by use of ONE850 or ONE851 (4 way valve)











MODEL SHOWN: MER100-S (Brushed Matt)

MYSTIC L


This is no illusion.

The cleverly designed tubular columns appear to hang in the air, while the heat generated is nothing short of miraculous. Ethereal elegance meets stylish stainless steel.

						SS MATERIAL	SP+ FINISH		104 KING PRESSUF	120 °C RE WORKING	TEMP. OPE	OC N/CLOSED SYSTEM	MOUNTING POS.	20 YEARS WARRANTY
PRODUCT NAME	D	IMENSION	S	PIPE CENTRES	FUEL OPTIONS	PIPES OR SECTIONS	HEAT C				AVAILAE	LE FINISHES		
	Height mm	Length mm	Depth mm	mm	E/H/D		BTU	Watts	Brushed Matt S	Brushed Matt PVD Finish: GS, BS, ABS, CUS, RGS	Brushed Mat PVD Black BKS	t Polished P	Polished PVD Finish: GP, BP, ABP, CUP, RGP	Polished PVD Black BKP
MYL808	780	550	90	320	E/H/D	16	2842	832	/	/	/	/	/	/
MYL809	780	620	90	390	E/H/D	18	3197	936	/	/	/	/	/	/
MYL810	780	690	90	460	E/H/D	20	3552	1040	/	/	/	/	/	/
MYL812	780	830	90	600	E/H/D	24	4263	1248	/	/	/	/	/	/
MYL814	780	970	90	740	E/H/D	28	4973	1456	/	/	/	/	/	/
MYL816	780	1110	90	880	Н	32	5684	1664	/	/	/	/	/	/
MYL820	780	1390	90	1160	Н	40	7104	2080	1	/	1	/	/	/



MYSTIC L TECHNICAL DRAWING



We recommend the 3 Bar Safety Valve for all ELECTRIC ONLY (E) products. Dual Fuel is possible either by use of "T" piece and radiator valve or by use of ONE850 or ONE851 (4 way valve)

MODEL SHOWN: MER100-S (Brushed Matt)



MYSTIC E

Add the perfect finishing touch to any room.

The vertical stainless steel tubes create a soft aesthetic appeal. Designed for style with a superb heat output.

						SS MATERIAL	SP# FINISH	WOR	10# KING PRESSUR	120 °C E WORKING	TEMP. OPEN,	CLOSED STEM	VH MOUNTING POS.	20 YEARS WARRANTY
PRODUCT NAME	D	IMENSION	S	PIPE CENTRES	FUEL OPTIONS	PIPES OR SECTIONS	HEAT OU AT ΔT				AVAILABLE	FINISHES		
	Height mm	Length mm	Depth mm	mm	E/H/D		BTU	Watts	Brushed Matt S	Brushed Matt PVD Finish: GS, BS, ABS, CUS, RGS	Brushed Matt PVD Black BKS	Polished P	Polished PVD Finish: GP, BP, ABP, CUP, RGP	Polished PVD Black BKP
MYE405	400	340	90	280	E/H/D	10	1127	330	/	/	/	/	/	1
MYE406	400	410	90	350	E/H/D	12	1353	396	/	/	,	/	/	/
MYE407	400	480	90	420	E/H/D	14	1578	462	/	1	/	1	/	1
MYE408	400	550	90	490	E/H/D	16	1803	528	/	/	/	/	/	/
MYE409	400	620	90	560	E/H/D	18	2029	594	/	1	/	1	/	1
MYE410	400	690	90	630	E/H/D	20	2254	660	/	/	/	/	1	/
MYE412	400	830	90	770	E/H/D	24	2705	792	1	1	/	1	/	1
MYE414	400	970	90	910	E/H/D	28	3156	924	/	/	/	/	1	/
MYE416	400	1110	90	1050	E/H/D	32	3607	1056	1	1	/	1	1	1
MYE605	600	340	90	280	E/H/D	10	1691	495	/	/	/	/	1	/
MYE606	600	410	90	350	E/H/D	12	2029	594	/	/	/	/	/	/
MYE607	600	480	90	420	E/H/D	14	2367	693	/	/	/	/	/	/
MYE608	600	550	90	490	E/H/D	16	2705	792	1	1	/	/	/	1
MYE609	600	620	90	560	E/H/D	18	3043	891	/	1	/	/	1	/
MYE610	600	690	90	630	E/H/D	20	3381	990	/	/	/	/	/	/
MYE612	600	830	90	770	E/H/D	24	4058	1188	/	/	/	/	/	/
MYE614	600	970	90	910	E/H/D	28	4734	1386	/	/	/	/	/	/
MYE616	600	1110	90	1050	E/H/D	32	5410	1584	/	/	/	/	/	/
MYE154	1500	270	90	210	E/H/D	8	3429	1004	/	/	/	/	/	/
MYE155	1500	340	90	280	E/H/D	10	4287	1255	/	/	/	/	/	/
MYE156	1500	410	90	350	E/H/D	12	5144	1506	/	/	/	/	/	/
MYE158	1500	550	90	490	E/H/D	16	6859	2008	/	/	/	/	·	/
MYE184	1800	270	90	210	E/H/D	8	4085	1196	1	/	/	/	/	1
MYE185	1800	340	90	280	E/H/D	10	5106	1495	/	/	/	/	·	/
MYE204	2000	270	90	210	E/H/D	8	4550	1332	/	/	/	1	/	1
MYE205	2000	340	90	280	E/H/D	10	5687	1665	/	/	/	/	·	/
MYE206	2000	410	90	350	E/H/D	12	6824	1998	/	/	/	/	/	1
MYE207	2000	480	90	420	E/H/D	14	7962	2331	/	/	/	/	·	/
MYE208	2000	550	90	490	E/H/D	16	9099	2664	/	/	/	/	1	1

We recommend the 3 Bar Safety Valve for all ELECTRIC ONLY (E) products. Dual Fuel is possible either by use of "T" piece and radiator valve or by use of ONE850 or ONE851 (4 way valve)



RENDE


Reach for the sky.

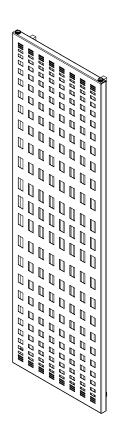
Reminiscent of the high-rise silhouettes of a New York skyline, the modulating cut-outs create the illusion of a rolling convex curve. Modern art meets up-to-the minute technology as this dramatic super-size radiator commands prime position in your space.

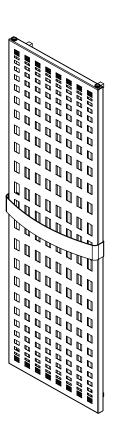
			SS MATE			IO# NG PRESSURE	120 °C WORKING		OC OPEN/CLOSED SYSTEM	VH MOUNTING POS.	20 YEARS WARRANTY
PRODUCT NAME		DIMENSIONS		PIPE CENTRES	FUEL OPTIONS	PIPES OR SECTIONS	HEAT C	OUTPUT 17 50		AVAILABLE FINISHE	S
	Height mm	Length mm	Depth mm	mm	E/H/D		BTU	Watts	5	Brushed Matt S	
RENV518	1800	560	33	50-520	E/H/D	11	2367	693		1	
RENV520	2000	560	33	50-520	E/H/D	11	2606	763		/	
RENH518	1800	560	33	50-520	E/H/D	27	2261	662		/	
RENH520	2000	560	33	50-520	E/H/D	27	2489	729		/	
RENTB50	80	560	100							/	

RENDE TECHNICAL DRAWINGS

NEW YORK SKYLINE INSPIRATION. **DRAMATIC ILLUSION**









STANDARD FINISHES



POLISHED PVD















MODEL SHOWN: SS2005-P (Polished)



SOFI

The wisdom of this design is its simplicity.

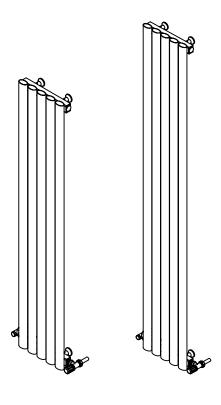
Sofi generates a large amount of heat, while its soaring poles - available in brushed or polished stainless steel - leave a curiously soft impression.

	SS	P +	104	120 °C	OC	VΗ	20 YEARS
1	MATERIAL	FINISH	WORKING PRESSURE	WORKING TEMP.	OPEN/CLOSED SYSTEM	MOUNTING POS.	WARRANTY

PRODUCT NAME	DIMENSIONS			PIPE CENTRES	FUEL OPTIONS	PIPES OR SECTIONS	HEAT OUTPUT AT ∆T 50		AVAILABLE FINISHES		
	Height mm	Length mm	Depth mm	mm	E/H/D		BTU	Watts	Polished P	Polished PVD GP, BP, ABP, CUP, RGP	Polished PVD Black BKP
SS1505	1500	292	60	382-1590	E/H/D	5	1878	550	/	/	/
SS2005	2000	292	60	382-1590	E/H/D	5	2507	734	1	/	/



SOFI TECHNICAL DRAWINGS







STRIA

The kitchen is the hub of the home.

Make it warm and cosy with this stainless-steel beauty, designed to perch elegantly on the wall while emitting its welcome heat.

PRODUCT PROPER PROPER PROPER PROPER PROPERT PROPERT					SS MATERIAI	SP	106 WORKING F	_	120 °C WORKING TEMP.	OC CLOSED SYSTEM	VH 20 YEARS MOUNTING POS. WARRANTY
STRIGGE GOO		DIMENSIONS								AVAIL	ABLE FINISHES
STREQU 600 525 70 495-615 E/H/D 20 3183 932 , , STREQU 600 625 70 595-715 E/H/D 24 3812 1116 , , STREQU 600 925 70 895-105 E/H/D 42 6680 1944 , , STREAR 600 1075 70 1045-1165 E/H/D 42 6680 1944 , , STREAR 600 1375 70 1345-1465 E/H/D 48 7583 2240 , , STRIOLI 1000 1375 70 245-365 E/H/D 16 4276 1252 , , , STRIOLI 1000 425 70 245-365 E/H/D 10 2698 790 , , , STRIOLI 1000 425 70 495-615 E/H/D 20 5538 1560					mm	E/H/D		BTU	Watts		Polished P
STR024 600 625 70 595-715 E/H/D 24 3812 TITIGO 7 7 7 895-715 E/H/D 24 3812 TITIGO 7 7 40 1045-1165 E/H/D 36 5697 1668 7 7 7 7 1045-1165 E/H/D 42 6640 1944 7 7 7 7 1195-1315 E/H/D 48 7583 2220 7 7 7 7 1345-1465 E/H/D 54 8529 2496 7 7 7 7 245-1365 E/H/D 54 8529 2496 7 7 7 245-1365 E/H/D 10 2896 790 7 7 495-1015 E/H/D 10 2896 790 7 7 7 245-1615 E/H/D 10 4276 1252 7 7 245-1615 E/H/D 10 4276 1252 7 245-1615 E/H/D 10	STR616	600	425	70	395-515	E/H/D	16	2555	748	/	/
STR636 600 925 70 895-1015 E/H/D 36 5697 1668 . . STR642 600 1075 70 1045-1165 E/H/D 42 6640 1944 . . STR648 600 1225 70 1195-1315 E/H/D 48 7583 2220 . . STR648 600 1375 70 1345-1465 E/H/D 54 8525 2496 . . . STR010 1000 425 70 245-365 E/H/D 10 2698 790 . . . STR1010 1000 425 70 245-365 E/H/D 10 2698 790 . . . STR1010 1000 625 70 495-615 E/H/D 24 6380 1968 . . . STR1024 1000 625 70 245-865 E/H/D 24	STR620	600	525	70	495-615	E/H/D	20	3183	932	~	/
STR642 600 1075 70 1045-1165 E/H/D 42 6640 1944 , , STR648 600 1225 70 195-1315 E/H/D 48 7583 2220 , , STR648 600 1375 70 1345-1465 E/H/D 54 8525 2496 , , STR1010 1000 275 70 245-365 E/H/D 16 4276 1252 , , STR1010 1000 425 70 395-515 E/H/D 16 4276 1252 , , STR1020 1000 525 70 495-615 E/H/D 20 5328 1560 , , STR1024 1000 625 70 395-715 E/H/D 20 5328 1360 , , STR1030 1000 625 70 245-865 E/H/D 30 7958 2330 , , </td <td>STR624</td> <td>600</td> <td>625</td> <td>70</td> <td>595-715</td> <td>E/H/D</td> <td>24</td> <td>3812</td> <td>1116</td> <td>,</td> <td>/</td>	STR624	600	625	70	595-715	E/H/D	24	3812	1116	,	/
STR648 600 1225 70 1951-315 E/H/D 48 7583 2220 , , STR654 600 1375 70 1345-1465 E/H/D 54 8525 2496 , , STR1010 1000 275 70 245-365 E/H/D 16 4276 1252 , , STR1010 1000 425 70 495-615 E/H/D 16 4276 1252 , , STR1020 1000 525 70 495-615 E/H/D 20 5328 1560 , , STR1024 1000 625 70 495-615 E/H/D 20 5328 1560 , , , STR1030 1000 775 70 495-615 E/H/D 8 3238 948 , , , STR1030 1500 275 70 295-415 E/H/D 10 4024 1178	STR636	600	925	70	895-1015	E/H/D	36	5697	1668	,	/
STRES4 600 1375 70 1345-1465 E/H/D 54 8525 2496 / / STRIOIO 1000 275 70 245-365 E/H/D 10 2698 790 / / STRIOIG 1000 425 70 395-515 E/H/D 16 4276 1252 / / / STRIO20 1000 525 70 495-615 E/H/D 20 5328 1560 / / / STRIO24 1000 625 70 495-615 E/H/D 24 6380 1868 / / / STRIO30 1000 775 70 745-865 E/H/D 8 2330 / / / / STRISIO8 1500 225 70 195 E/H/D 12 4809 1408 / / / STRISIO 1500 325 70 295-415 E/H/D	STR642	600	1075	70	1045-1165	E/H/D	42	6640	1944	/	/
STRIOIO 1000 275 70 245-365 E/H/D 10 2698 790 . . STRIOIG 1000 425 70 395-515 E/H/D 16 4276 1252 . . STRIO2O 1000 525 70 495-615 E/H/D 20 5328 1560 . . STRIO2A 1000 625 70 595-715 E/H/D 24 6380 1868 . . STRIO3O 1000 775 70 745-865 E/H/D 30 7958 2330 . . . STRISOB 1500 225 70 195 E/H/D 8 3238 948 . . . STRISIO 1500 325 70 245-365 E/H/D 10 4024 1178 . . . STRISIO 1500 325 70 295-15 E/H/D 10 403 <t< td=""><td>STR648</td><td>600</td><td>1225</td><td>70</td><td>1195-1315</td><td>E/H/D</td><td>48</td><td>7583</td><td>2220</td><td>-</td><td>/</td></t<>	STR648	600	1225	70	1195-1315	E/H/D	48	7583	2220	-	/
STR1016 1000 425 70 395-515 E/H/D 16 4276 1252 . . STR1020 1000 525 70 495-615 E/H/D 20 5328 1560 . . STR1024 1000 625 70 595-715 E/H/D 24 6380 1868 . . STR1030 1000 775 70 745-865 E/H/D 30 7958 2330 . . . STR1508 1500 225 70 195 E/H/D 8 3238 948 . . . STR1510 1500 275 70 245-365 E/H/D 10 4024 1178 . . . STR1512 1500 325 70 295-415 E/H/D 16 6380 1868 . . . STR1516 1500 425 70 195 E/H/D 20 79	STR654	600	1375	70	1345-1465	E/H/D	54	8525	2496	/	/
STRIOZO 1000 525 70 495-615 E/H/D 20 5328 1560 . . STRIOZA 1000 625 70 595-715 E/H/D 24 6380 1868 . . STRIOZA 1000 775 70 745-865 E/H/D 30 7958 2330 . . . STRISOR 1500 225 70 195 E/H/D 8 3238 948 . . . STRISOR 1500 275 70 245-365 E/H/D 10 4024 1178 . . . STRISIO 1500 325 70 295-415 E/H/D 16 6380 1868 . . . STRISIO 1500 525 70 495-615 E/H/D 20 7952 2328 . . . STRIBOR 1800 225 70 495-615 E/H/D <th< td=""><td>STR1010</td><td>1000</td><td>275</td><td>70</td><td>245-365</td><td>E/H/D</td><td>10</td><td>2698</td><td>790</td><td>/</td><td>/</td></th<>	STR1010	1000	275	70	245-365	E/H/D	10	2698	790	/	/
STRI024 1000 625 70 595-715 E/H/D 24 6380 1868 . . . STRI030 1000 775 70 745-865 E/H/D 30 7958 2330 . . . STRI508 1500 225 70 195 E/H/D 10 4024 1178 . . . STRI510 1500 275 70 245-365 E/H/D 10 4024 1178 . . . STRI512 1500 325 70 295-415 E/H/D 12 4809 1408 STRI516 1500 425 70 395-515 E/H/D 16 6380 1868 STRI816 1500 425 70 495-615 E/H/D 8 3832 1122 	STR1016	1000	425	70	395-515	E/H/D	16	4276	1252	/	/
STRIO3O 1000 775 70 745-865 E/H/D 30 7958 2330 . . . STRI5O8 1500 225 70 195 E/H/D 8 3238 948 . . . STRI510 1500 275 70 245-365 E/H/D 10 4024 1178 . . STRI512 1500 325 70 295-415 E/H/D 12 4809 1408 . . . STRI516 1500 425 70 395-515 E/H/D 16 6380 1868 . . . STR1820 1500 525 70 495-615 E/H/D 20 7952 2328 . . . STR1820 1800 225 70 495-615 E/H/D 10 4761 1394 . . . STR1812 1800 325 70 295-415 E/H	STR1020	1000	525	70	495-615	E/H/D	20	5328	1560	/	/
STRISOR 1500 225 70 195 E/H/D 8 3238 948 . . . STRISIO 1500 275 70 245-365 E/H/D 10 4024 1178 . . . STRISI2 1500 325 70 295-415 E/H/D 12 4809 1408 . . . STRISIG 1500 425 70 395-515 E/H/D 16 6380 1868 . . . STRISOR 1500 525 70 495-615 E/H/D 20 7952 2328 . . . STRIBOR 1800 225 70 195 E/H/D 8 3832 1122 . . . STRIBOR 1800 275 70 245-365 E/H/D 10 4761 1394 . . . STRIBOR 1800 425 70 395-515	STR1024	1000	625	70	595-715	E/H/D	24	6380	1868	·	/
STRISIO 1500 275 70 245-365 E/H/D 10 4024 1178 / / STRISI2 1500 325 70 295-415 E/H/D 12 4809 1408 / / STRISI6 1500 425 70 395-515 E/H/D 16 6380 1868 / / STRISO 1500 525 70 495-615 E/H/D 20 7952 2328 / / / STRIBO8 1800 225 70 195 E/H/D 8 3832 1122 / / / STRIBIO 1800 275 70 245-365 E/H/D 10 4761 1394 / / / STRIBIO 1800 325 70 295-415 E/H/D 12 5690 1666 / / / STRIBIO 1800 525 70 495-615 E/H/D 20 <t< td=""><td>STR1030</td><td>1000</td><td>775</td><td>70</td><td>745-865</td><td>E/H/D</td><td>30</td><td>7958</td><td>2330</td><td>/</td><td>/</td></t<>	STR1030	1000	775	70	745-865	E/H/D	30	7958	2330	/	/
STRISI2 1500 325 70 295-415 E/H/D 12 4809 1408 . . STRISI6 1500 425 70 395-515 E/H/D 16 6380 1868 . . STRIS20 1500 525 70 495-615 E/H/D 20 7952 2328 . . . STRIB08 1800 225 70 195 E/H/D 8 3832 1122 . . . STR1810 1800 275 70 245-365 E/H/D 10 4761 1394 . . . STR1812 1800 325 70 295-415 E/H/D 12 5690 1666 STR1816 1800 425 70 395-515 E/H/D 16 7548 2210 . . . STR2008 2000 225 70 195 E/H/D<	STR1508	1500	225	70	195	E/H/D	8	3238	948	/	/
STRISIG 1500 425 70 395-515 E/H/D 16 6380 1868 . . . STRIS20 1500 525 70 495-615 E/H/D 20 7952 2328 . . . STRIB08 1800 225 70 195 E/H/D 8 3832 1122 . . STRIB10 1800 275 70 245-365 E/H/D 10 4761 1394 . . STR1812 1800 325 70 295-415 E/H/D 12 5690 1666 . . . STR1816 1800 425 70 395-515 E/H/D 16 7548 2210 . . . STR1820 1800 525 70 495-615 E/H/D 20 9407 2754 . . . STR2010 2000 225 70 195 E/H/D 10	STR1510	1500	275	70	245-365	E/H/D	10	4024	1178	/	/
STRIS2O 1500 525 70 495-615 E/H/D 20 7952 2328 . . . STRIB08 1800 225 70 195 E/H/D 8 3832 1122 . . . STRIB10 1800 275 70 245-365 E/H/D 10 4761 1394 . . . STRIB12 1800 325 70 295-415 E/H/D 12 5690 1666 . . . STRIB12 1800 425 70 395-515 E/H/D 16 7548 2210 . . . STR1820 1800 525 70 495-615 E/H/D 20 9407 2754 . . . STR2008 2000 225 70 195 E/H/D 10 5356 1568 . . . STR2010 2000 325 70 295-415	STR1512	1500	325	70	295-415	E/H/D	12	4809	1408	/	/
STRIBO8 1800 225 70 195 E/H/D 8 3832 1122 / / STRIBIO 1800 275 70 245-365 E/H/D 10 4761 1394 / / STRIBI2 1800 325 70 295-415 E/H/D 12 5690 1666 / / STRIBIG 1800 425 70 395-515 E/H/D 16 7548 2210 / / STRIB2O 1800 525 70 495-615 E/H/D 20 9407 2754 / / STR2008 2000 225 70 195 E/H/D 8 4310 1262 / / STR2010 2000 275 70 245-365 E/H/D 10 5356 1568 / / STR2012 2000 325 70 295-415 E/H/D 12 6401 1874 / /	STR1516	1500	425	70	395-515	E/H/D	16	6380	1868	/	/
STRIBIO 1800 275 70 245-365 E/H/D 10 4761 1394 . . . STRIBI2 1800 325 70 295-415 E/H/D 12 5690 1666 . . . STRIBI6 1800 425 70 395-515 E/H/D 16 7548 2210 . . . STRIB2O 1800 525 70 495-615 E/H/D 20 9407 2754 . . . STR2008 2000 225 70 195 E/H/D 8 4310 1262 . . . STR2010 2000 275 70 245-365 E/H/D 10 5356 1568 . . . STR2012 2000 325 70 295-415 E/H/D 12 6401 1874 . . . STR2016 2000 425 70 395-515<	STR1520	1500	525	70	495-615	E/H/D	20	7952	2328	/	/
STR1812 1800 325 70 295-415 E/H/D 12 5690 1666 Y Y STR1816 1800 425 70 395-515 E/H/D 16 7548 2210 Y Y STR1820 1800 525 70 495-615 E/H/D 20 9407 2754 Y Y STR2008 2000 225 70 195 E/H/D 8 4310 1262 Y Y STR2010 2000 275 70 245-365 E/H/D 10 5356 1568 Y Y STR2012 2000 325 70 295-415 E/H/D 12 6401 1874 Y Y STR2016 2000 425 70 395-515 E/H/D 16 8491 2486 Y Y	STR1808	1800	225	70	195	E/H/D	8	3832	1122	/	/
STRIBIG 1800 425 70 395-515 E/H/D 16 7548 2210 . . . STRIB20 1800 525 70 495-615 E/H/D 20 9407 2754 . . . STR2008 2000 225 70 195 E/H/D 8 4310 1262 . . . STR2010 2000 275 70 245-365 E/H/D 10 5356 1568 . . . STR2012 2000 325 70 295-415 E/H/D 12 6401 1874 . . . STR2016 2000 425 70 395-515 E/H/D 16 8491 2486 . . .	STR1810	1800	275	70	245-365	E/H/D	10	4761	1394	/	/
STR1820 1800 525 70 495-615 E/H/D 20 9407 2754 . . . STR2008 2000 225 70 195 E/H/D 8 4310 1262 . . . STR2010 2000 275 70 245-365 E/H/D 10 5356 1568 . . . STR2012 2000 325 70 295-415 E/H/D 12 6401 1874 . . . STR2016 2000 425 70 395-515 E/H/D 16 8491 2486 . . .	STR1812	1800	325	70	295-415	E/H/D	12	5690	1666	/	/
STR2008 2000 225 70 195 E/H/D 8 4310 1262	STR1816	1800	425	70	395-515	E/H/D	16	7548	2210	✓	/
STR2010 2000 275 70 245-365 E/H/D 10 5356 1568	STR1820	1800	525	70	495-615	E/H/D	20	9407	2754	1	/
STR2012 2000 325 70 295-415 E/H/D 12 6401 1874 / STR2016 2000 425 70 395-515 E/H/D 16 8491 2486 / /	STR2008	2000	225	70	195	E/H/D	8	4310	1262	1	/
STR2016 2000 425 70 395-515 E/H/D 16 8491 2486 /	STR2010	2000	275	70	245-365	E/H/D	10	5356	1568	✓	/
	STR2012	2000	325	70	295-415	E/H/D	12	6401	1874	✓	/
STR2020 2000 525 70 495-615 E/H/D 20 10582 3098 /	STR2016	2000	425	70	395-515	E/H/D	16	8491	2486	✓	/
	STR2020	2000	525	70	495-615	E/H/D	20	10582	3098	/	✓





MODEL SHOWN ABOVE: VENTB10-S Clip-on Towel Bar (Brushed Matt)

A CONVENIENT BUILT-IN BLEND OF EXQUISITE DESIGN AND PRACTICAL PURPOSE

> We recommend the 3 Bar Safety Valve for all ELECTRIC ONLY (E) products. Dual Fuel is possible either by use of "T" piece and radiator valve or by use of ONE850 or ONE851 (4 way valve)

> Venetian is available in a brushed matt and polished finishes.

MODEL SHOWN: VEN2010-S with INM2026-S Infini Mirror (Brushed Matt)

VENETIAN

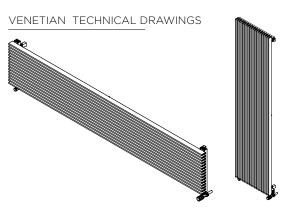
Good, old-fashioned glamour.

Like the city that inspired it, this radiator is stylish and, above all, cosmopolitan. Install it in the hall for your guests to admire - or in the bathroom, with the optional towel bar and mirror, for your guests to admire themselves.

				SS MATERIAL	SP	104 WORKING PR	ESSURE	120 °C WORKING TEMP.	OC OPEN/CLOSED SYSTEM	VH 20 YEARS MOUNTING POS. WARRANTY
PRODUCT NAME		DIMENSIONS		PIPE CENTRES	FUEL OPTIONS	PIPES OR SECTIONS		OUTPUT ΔT 50	AVAI	ILABLE FINISHES
	Height mm	Length mm	Depth mm	mm	E/H/D		BTU	Watts	Brushed Matt S	Polished P
VEN720	700	505	70	450-595	E/H/D	20	3621	1060	/	/
VEN725	700	630	70	575-720	E/H/D	25	4526	1325	/	/
VEN730	700	755	70	700-845	E/H/D	30	5431	1590	/	/
VEN1015	1000	380	70	325-470	E/H/D	15	3919	1148	·	/
VEN1020	1000	505	70	450-595	E/H/D	20	5226	1530	/	/
VEN1025	1000	630	70	575-720	E/H/D	25	6532	1913	/	/
VEN1510	1500	255	70	200-345	E/H/D	10	3928	1150	/	/
VEN1515	1500	380	70	325-470	E/H/D	15	5892	1725	/	/
VEN1520	1500	505	70	450-595	E/H/D	20	7856	2300	/	≠
VEN1525	1500	630	70	575-720	E/H/D	25	9820	2875	/	/
VEN1805	1800	130	70	75	Н	5	2323	680	/	/
VEN1810	1800	255	70	200-345	E/H/D	10	4645	1360	/	/
VEN1815	1800	380	70	325-470	E/H/D	15	6968	2040	/	/
VEN1820	1800	505	70	450-595	E/H/D	20	9290	2720	/	/
VEN1825	1800	630	70	575-720	E/H/D	25	11611	3400	/	/
VEN2005	2000	130	70	75	Н	5	2613	765	/	/
VEN2008	2000	205	70	150	Н	8	4181	1224	/	/
VEN2010	2000	255	70	200-345	Н	10	5226	1530	/	/
VEN2015	2000	380	70	325-470	E/H/D	15	7839	2295	/	/
VEN2020	2000	505	70	450-595	E/H/D	20	10450	3060	/	/
VEN 2025	2000	630	70	575-720	E/H/D	25	13062	3825	/	/
VENTB10 (Towel Bar)	40	255	100						/	/
VENTB15 (Towel Bar)	40	380	100						/	/
VENTB20 (Towel Bar)	40	505	100						/	/

⁻ Infini Mirror is compatible with Venetian. - VENTB10, VENTB15 and VENTB20 are Venetian Towel Bar Accessories.













FLUENT 184 SESRIEM 188
PLANET MOON 186 STARGATE 190

10 YEARS WARRANTY



FLUENT

Undulating waves bring a sense of calm to this beautiful radiator. Fluent's fascinating, organic design and anodised finish will ensure it does not fade into the background.

			MATE	_	TB FINISH		10# NG PRESSURE	95 °C	EEMD	CLOSED SYSTEM	VH MOUNTING POS.	10 YEARS WARRANTY
			MATE	RIAL	FINISH	WORKII	NG PRESSURE	WORKING	I EMP.	CLUSED SYSTEM	MOUNTING POS.	WARRANTY
PRODUCT NAME		DIMENSIONS		PIPE CENTR		FUEL OPTIONS	PIPES OR SECTIONS	HEAT OU AT AT			AVAILABLE FINISHES	5
	Height mm	Length mm	Depth mm	mm		E/H/D		BTU	Watts	And	odised - Textured Bro TB	inze
FLU186	1810	605	45	50-70	0	E/H/D	15	9055	2651		/	

ECHOES OF TRANQUILLITY BRING A SENSE OF CALM TO THIS BEAUTIFUL RADIATOR

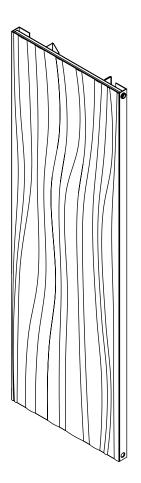
Much like the longitudinal textured pattern seen in woodgrain, the natural channels of Fluent meander continuously from one end to another. As the name suggests, Fluent is graceful and effortless in its pure and simple appearance.

Almost like a freehand line, rich strokes present themselves organically,

weaving their journey over the calm aluminium surface.

As with the treasure of the patten hidden inside a tree, the grooves are free-flowing and unbroken. Fluent can be mounted vertically or horizontally to complement the style of a room.

FLUENT TECHNICAL DRAWING







PLANET MOON

Take a giant leap into sculptural heating with this stunning show-stopper. With some top spec technology providing homely heating, moon crater details in an anodised grey finish lift this design out of this world. One of our most unusual, eye-catching radiators.

			[AL MATER			IG PRESSURE	95 °C WORKING TEMP	C CLOSED SYSTEM	VH 1 MOUNTING	10 YEARS POS. WARRANTY
PRODUCT NAME		DIMENSIONS		PIPE CENTRES	FUEL OPTIONS	PIPES OR SECTIONS	HEAT OUTP AT ΔT 50		AVAILABLE F	INISHES
	Height mm	Length mm	Depth mm	mm	E/H/D		BTU	Vatts	Anodised - Tex TG	tured Grey
PLAM186	1810	605	45	50-700	E/H/D	15	9055	2651	/	

MOON CRATER DETAILS BRING THE GALACTIC THEME VIVIDLY TO LIFE IN ONE OF THE MOST UNUSUAL RADIATORS

Travel to the moon's surface with Planet Moon. A showstopper in the AEON Collection, Planet Moon allows you to take home your very own piece of outer space.

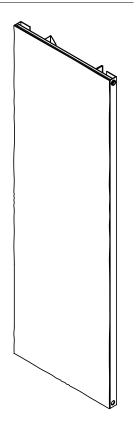
A direct replica of our moon's surface, we have perfected unique techniques to recreate the intricate rocky appearance you see in the night sky.

Craters from asteroid and comet impacts,

dead volcanoes and lava flows litter the moon's facade and are portrayed here as an accurate representation.

Constructed from a solid aluminium plate and milled using seven different blades, it takes more than 40 hours to meticulously craft each individual Planet Moon radiator. The detail can be felt in the texture of the radiator's surface.

PLANET MOON TECHNICAL DRAWING



Planet Moon in anodised textured grey is available from stock. Other finishes including anodised matt silver and gold are available by a bespoke special order only.



SESRIEM

Flowing luxury.

Feel yourself relax as you look at this fabulously fluid design - then imagine how wonderful the enveloping heat will make you feel. With top class technology and beautiful satin gold finish, Sesriem lets you sink into liquid heaven.

			[.	AL	AG		10	95 °C		C	VH	10 YEARS
			MAT	ERIAL	FINISH	WORKIN	NG PRESSURE	WORKING "	TEMP.	CLOSED SYSTEM	MOUNTING POS.	WARRANTY
PRODUCT NAME		DIMENSIONS		PIPE CENTR		FUEL OPTIONS	PIPES OR SECTIONS	HEAT Ο AT Δ'			AVAILABLE FINISHES	6
	Height mm	Length mm	Depth mm	mm		E/H/D		BTU	Watts	5	Anodised Gold AG	
SES186	1810	605	45	50-70	00	E/H/D	15	9055	2651		/	

BE MESMERISED BY THE ORGANIC DESERT PATTERNS CRAFTED INTO THE **ALUMINIUM SURFACE**

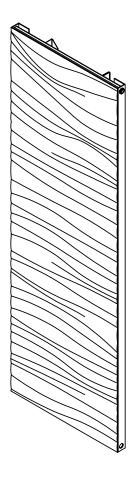
Sesriem reflects the patterns left behind by the natural motion of drifting sands across the desert.

Organic strokes replicate the unique, smooth ridges left after the storm has blown across the expanse of an otherwise undisturbed sandscape.

The understated metallic satin gold finish provides you with an elegant accessory for any interior. Escape to your place of peace and tranquillity with the calm and warming presence of Sesriem.



SESRIEM TECHNICAL DRAWING





STARGATE

Peace, indefinitely.

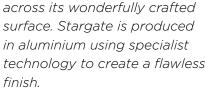
Look into the expanding concentric circles of this restful aluminium design to be transported beyond the stars - just without the spatial chill. With the added reassurance of AEON's quality craftsmanship, we defy you not to relax in front of Stargate's flawless finish.


			AL MATERIAL	TS L FINISH		PRESSURE	95 °C WORKING TEMP.	C CLOSED SYSTEM	WH MOUNTING POS.	10 YEARS WARRANTY
PRODUCT NAME		DIMENSIONS		PIPE CENTRES	FUEL OPTIONS	PIPES OR SECTIONS	HEAT OUTF AT ∆T 50		AVAILABLE FINISH	ES
	Height mm	Length mm	Depth mm	mm	E/H/D		BTU	Watts	Anodised - Textured : TS	Silver
STA186	1810	605	45	50-700	E/H/D	15	9055	2651	/	

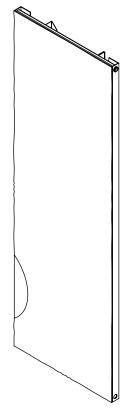
GAZE INTO THE EVER EXPANDING RIPPLES OF THIS SOFT DESIGN TO BE TRANSPORTED BEYOND THE STARS

Stargate captures that unique moment when a droplet hits a calm pool of water. The ripple effect travels outwards spreading to the very edges of this beautiful radiator.

It is easy to become drawn to Stargate with all of your senses, as you experience the curious urge to run your fingers surface. Stargate is produced in aluminium using specialist technology to create a flawless finish.







STARGATE TECHNICAL DRAWING

VALVES & **ACCESSORIES**

AEON valves and accessories come recommended for our incredible range of designer radiators. Contact us for more information or support in helping you choose the best accessory.

MANUAL VALVES



ANGLE

BCH850M Blade Cross Angle Manual Rad. Valve + L/S set Finishes Available: Chrome Brushed Matt



CUB840C Cube - Manual Angle Valve Pair Complete with 15mm Tube Connectors Finish Available: Chrome



ANGLE

CUB840S Cube - Manual Angle Valve Pair Complete with 15mm Tube Connectors Finish Available. Brushed Matt



CUL850MC

Cubic-25- Angle Manual Rad. Valve + L/S set Finish Available:



CYL850MC Cylindrical-30 Angle Manual Rad. Valve + L/S set Finish Available:



CYL850MS Cylindrical-30 Angle Manual Rad. Valve + L/S set Finish Available:



CYL850MB Cylindrical-30 Angle Manual Rad. Valve + L/S set Finish Available Matt Black RAL 9005



CYL850MA Cylindrical-30 Angle Manual Rad. Valve + L/S set Finish Available: Matt Anthracite RAL 7016



QUA850MC Finish Available:



ANGLE

QUA850MS Quartz-30 Angle Manual Rad. Valve + L/S set Finish Available: Brushed Matt



ANGLE

TLR850MC Finish Available:



TLB850MS Finish Available: Brushed Matt



STRAIGHT

Blade Cross Straight Manual Rad. Valve + L/S set Finish Available: Chrome



CUB841C CUBMATIC
Cube - Manual Straight Valve Pair Complete with 15mm
Tube Connectors
Finish Available:
Chrome



CUB841S Cube - Manual Straight Valve Pair Complete with 15mm Tube Connectors Finish Available: Brushed Matt



CUH851MC Cubic-30 Straight Manual Rad. Valve + L/S set Finish Available:



CUH851MS Cubic-30 Straight Manual Rad. Valve + L/S set Finish Available: Brushed Matt



CUL851MC Cubic-25 Straight Manual Rad. Valve + L/S set Finish Available: Chrome



STRAIGHT

QUA851MC Quartz-30 Straight Manual Rad. Valve + L/S set Finish Available: Chrome



CYH851MC Cylindrical-30 Straight Manual Rad. Valve + L/S set Finish Available: Chrome



CYH85IMS Cylindrical-30 Straight Manual Rad. Valve + L/S set Finish Available: Brushed Matt



CYL851M Cylindrical-25 Straight Manual Rad. Valve + L/S set Finishes Available: Chrome Brushed Matt



CYL851MB Cylindrical-25 Straight Manual Rad. Valve + L/S set Finish Available: Matt Black RAL 9005



STRAIGHT

CYL851MA Cylindrical-25 Straight Manual Rad. Valve + L/S set Finish Available: Matt Anthracite RAL 7016



ANGLE

CHRVG Criss Head Manual Radiator Valve Set With Sleeves Finish Available: Gold Polished



ANGLE

CHRVC Cross Head Manual Radiator Valve Set With Sleeves Finish Available: Chrome



ANGLE

CYH850MC Cylindrical-30 Angle Manual Rad. Valve + L/S set Finish Available: Chrome



ANGLE

CYH850MS Cylindrical-30 Angle Manual Rad. Valve + L/S set Finish Available: Brushed Matt



CUH853MC Cubic-30 Corner Manual Rad. Valve + L/S set Finish Available: Chrome



CUH853MS Cubic-30 Corner Manual Rad. Valve + L/S set Finish Available: Brushed Matt



CYH853M Cylindrical-30 Corner Manual Rad. Valve + L/S set Finishes Available: Chrome White RAI 9016



CYH853M Cylindrical-30 Corner Manual Rad. Valve + L/S set Finishes Available: Brushed Matt Matt Black RAL 9005 Matt Anthracite RAL 7016

THERMOSTATIC VALVES



TWIN ANGLE/STRAIGHT

TWU850T r vi Cudu I Twin Valve TRV Angle/Straight (6 ports) with TRV Liquid Sensor Head, Couplings and Reducers Finishes Available: Chrome White RAL 9016



TWU850TS I WUBSOTS
Twin Valve TRV Angle/Straight (6 ports) with TRV
Liquid Sensor Head, Couplings and Reducers
Finish Available:
Brushed Matt



TWU850TB Twin Valve TRV Angle/Straight (6 ports) with TRV Liquid Sensor Head, Couplings and Reducers Finish Available: Matt Black RAL 9005



TWIN ANGLE/STRAIGHT

TWU850TA
Twin Valve TRV Angle/Straight (6 ports) with TRV Liquid
Sensor Head, Couplings and Reducers Finish Available: Matt Anthracite RAL 7016



TWIN ANGLE/STRAIGHT

TWU850TG Twin Valve TRV Angle/Straight (6 ports) with TRV Liquid Sensor Head, Couplings and Reducers Finish Available: Matt Gold



UAW850TC Eco Angle Thermostatic Valve Finish Available: Chrome



ANGLE

UAW850NTW Eco Angle Thermostatic Valve & TRV Head Finish Available: White RAL 9016



UAW850NLTW

Eco Angle Thermostatic Valve & TRV Head/LS Twin Pack Finish Available: White RAL 9016



CTHASUTC
Cylindrical-30 Angle GB TRV 30mm Body +
Cylindrical L/S with TRV Liquid Sensor Head
Finish Available:
Chrome



CYH850TS Cylindrical-30 Angle GB TRV 30mm Body + Cylindrical L/S with TRV Liquid Sensor Head Finish Available: Brushed Matt



ANGLE

CYH850TW Cylindrical-30 Angle GB TRV 30mm Body + Cylindrical L/S with TRV Liquid Sensor Head Finish Available: White RAL 9016



СҮН850ТВ CY H850 TB Cylindrical-30 Angle GB TRV 30mm Body + Cylindrical L/S with TRV Liquid Sensor Head Finish Available: Matt Black RAL 9005



ANGLE

CYH850TA

Cylindrical-30 Angle GB TRV 30mm Body + Cylindrical L/S with TRV Liquid Sensor Head

RETAIL PRICE EX. VAT: Matt Anthracite RAL 7016 - £72.75 RETAIL PRICE INC. VAT: Matt Anthracite RAL 7016 - £87.30



ANGLE

CYH850TG

Cylindrical-30 Angle GB TRV 30mm Body + Cylindrical L/S with TRV Liquid Sensor Head

RETAIL PRICE EX. VAT: Matt Gold - £77.82 RETAIL PRICE INC. VAT: Matt Gold - £93.38



UAW851NLTW

Eco Straight Thermostatic Valve & TRV Head/ LS Twin Pack

RETAIL PRICE EX. VAT: White RAL 9016 - £47.50 RETAIL PRICE INC. VAT: White RAL 9016 - £57.00



UAW851TC

Eco Straight Thermostatic Valve
RETAIL PRICE EX. VAT: Chrome - £19.95
RETAIL PRICE INC. VAT: Chrome - £23.94



UAW851NTW Eco Straight Thermostatic Valve & TRV Head Finish Available: White RAL 9016



CYH851T Cylindrical-30 Straight GB TRV 30mm Body + Cylindrical L/S with TRV Liquid Sensor Head Finishes Available: Chrome Brushed Matt



CYH851TW Cylindrical-30 Straight GB TRV 30mm Body + Cylindrical L/S with TRV Liquid Sensor Head Finish Available:



CYH851TB Cylindrical-30 Straight GB TRV 30mm Body + Cylindrical L/S with TRV Liquid Sensor Head Finishes Available: Matt Black RAL 9005



CYH851TA Cylindrical-30 Straight GB TRV 30mm Body + Cylindrical L/S with TRV Liquid Sensor Head

Finish Available: Matt Anthracite RAL 7016



CYH851TG Cylindrical-30 Straight GB TRV 30mm Body + Cylindrical L/S with TRV Liquid Sensor Head Finish Available: Matt Gold



CYH853TW

Cylindrical-30 Corner TRV & 30mm Lockshield with TRV Liquid Sensor Head and O-Ring Tail (Set) Finish Available: White RAL 9016



CYH853T Cylindrical-30 Corner TRV & 30mm Lockshield with TRV Liquid Sensor Head and O-Ring Tail (Set) Finishes Available: Matt Black RAL 9005 Matt Anthracite RAL 7016



UAW853TC Eco Corner Thermostatic Valve & TRV Head Finish Available:



UAW853TS Eco Corner Thermostatic Valve & TRV Head Finish Available. Brushed Matt



ANGLE

UDW850 DÉCOR Angle Valve Pair Complete with 15mm Tube Connectors

Finish Available White RAL 9016



ANGLE

UDC850 DÉCOR Angle Valve Pair Complete with 15mm Tube Connectors

Finish Available. Chrome

AVAILABLE WHILE STOCKS LAST



ANGLE

MIN840C Minimalist - Manual Angle Valve Pair Complete with 15mm Tube Connectors Finish Available: Chrome



ANGLE

CYL84OC
Cylinder - Manual Angle Valve Pair Complete with
ISmm Tube Connectors
Finish Available:
Chrome



ANGLE

CYL84OS Cylinder - Manual Angle Valve Pair Complete with I5mm Tube Connectors Finish Available: Brushed Matt



TWIN ANGLE

TWI85OS
Twin - Thermostatic Angle Valve Complete with Ismm Tube Connectors
Finish Available:
Brushed Matt



TWIN STRAIGHT

TWI851
Twin - Thermostatic Straight Valve Complete with I5mm Tube Connectors
Finishes Available:
Chrome
Brushed Matt



STRAIGH1

ONE851C
One - Thermostatic Straight Valve Complete with Ismm Tube Connectors
Finish Available:
Chrome



STRAIGHT

ONE851S
One - Thermostatic Straight Valve Complete with
I5mm Tube Connectors
Finish Available:
Brushed Matt



STRAIGHT

UDS851 DÉCOR Straight Valve Pair Complete with 15mm Tube Connectors Finish Available: Brushed Matt



STRAIGHT

VHS-str Danfoss Undermount Thermostatic Valve -Straight White Finish Available: White RAL 9016



SWIVEL

UDC860 DÉCOR Swivel Valve Pair Complete with 15mm Tube Connectors Finish Available: Chrome



SWIVEL

UDC927
INTERAXIAL Swivel 50 Valve Pair Complete with
15 Tube Connectors & Domignon Sensor
Finish Available:
Chrome



WIVEL

UDS927 INTERAXIAL Swivel 50 Valve Pair Complete with 15 Tube Connectors & Domignon Sensor Finish Available: Brushed Matt



SWIVEL

UDW927 INTERAXIAL Swivel 50 Valve Pair Complete with 15 Tube Connectors & Domignon Sensor Finish Available: White RAL 9016



CORNER

COR850C Corner - Thermostatic Angle Valve Pair Complete with 15mm Tube Connectors Finish Available: Chrome



A409C Liquid Metal Sensor Finish Available: Chrome



A409S Liquid Metal Sensor Finish Available: Brushed Matt



A574 Manual Knob for Thermostatic Radiator Valves (TRV) Finish Available: Brushed Matt



UA109 TRV Head Finishes Available: Chrome Gold



UA109S TRV Head Finish Available: Brushed Matt



UA109W TRV Head Finish Available: White RAL 9016



UA109B TRV Head Finish Available: Matt Black RAL 9005



UA109A TRV Head *Finish Available:* Matt Anthracite RAL 7016



UD109L Domignon Liquid Plastic Sensor Finishes Available: Chrome White RAL 9016



UDS109L Domignon Liquid Plastic Sensor *Finish Available:* Brushed Matt



STRAIGHT

UAWH851T
Eco Straight TRV + White/Chrome Senso TRV Head
Finish Available:
Chrome



UAWH850T Eco Angle TRV + White/Chrome TRV Head Finish Available: Chrome



H7760 Herz Sensor - Standard *Finish Available:* White RAL 9016



DRASW Danfoss Sensor Finish Available: White RAL 9016



H9260 Herz Sensor - Porsche Finish Available: White RAL 9016



D13G Danfoss Thermostatic Insert With Pre-Setting Finish Available: Nickel



RTAVW Close Coupled TRV with W/H & L/S Valves and 2m Capillary Tube Finish Available: White RAL 9016

H VALVES



STRAIGHT

P925 Straight "H" Valve Without By-Pass - Nickel Plated Finish Available: Brushed Matt



ANGLE

P926 Angle "H" Valve Without By-Pass - Nickel Plated Finish Available: Brushed Matt



STRAIGHT

P915 Straight "H" Valve With By-Pass - Nickel Plated Finish Available: Brushed Matt



ANGLE

P916 Angle "H" Valve With By-Pass - Nickel Plated Finish Available: Brushed Matt

ADAPTING SETS, TUBE CONNECTORS & REDUCING KITS



P3015SC14 3/4°xl8xl0xl4 Complete Adapting Set For Multi-Layer Pipe Finish Available:



P3015SS14 3/4"xl8xl0x14 Complete Adapting Set For Multi-Layer Pipe Finish Available: Brushed Matt



P3015SC16 3/4"xl8xl0xl6 Complete Adapting Set For Multi-Layer Pipe Finish Available: Chrome



P3015SS16 3/4"x18x10x16 Complete Adapting Set For Multi-Layer Pipe Finish Available: Brushed Matt



P3625S 3/4°BSP x 15mm Copper Tube Connector In Brushed Matt Plated Finish Available:



P.3625N 3/4"BSP x 15mm Copper Tube Connector In Nickel Plated Finish Available: Nickel



P3625C 3/4"BSP x 15mm Copper Tube Connector In Chrome Plated Finish Available: Chrome



P3015S 3/4"BSP x 18 x 13 x 16mm Plastic Tube Connector in Brushed Matt Finish Available: Brushed Matt



A335 Copper Pipe Adaptor ISmm 3/4" EK Finish Available: Chrome



10RP5 10mm Reducing Kit (pack of 5) Finish Available: Brass



P99SP Drain Device - Brass



16PEX
16mm PEX couplings - Pack of 2
Finishes Available:
White RAL 9016
Chrome
Brushed Matt
Matt Anthracite RAL 7016
Matt Black RAL 9005
Matt Gold
Matt Bronze

HEAT TRANSFER LIQUID

Only Available to Purchase as Part of an Electrical Product Order

PRODUCT NAME	DESCRIPTION	AVAILABLE
7HTL	Heat Transfer Liquid For Up To 750mm High Rails	/
9HTL	Heat Transfer Liquid For Up To 900mm High Rails	/
11HTL	Heat Transfer Liquid For Up To 1200mm High Rails	/
17HTL	Heat Transfer Liquid For Up To 1800mm High Rails	/
20HTL	Heat Transfer Liquid For Up To 2000mm High Rails	·



HEATING ELEMENTS

Class I or Class II Standard Heating Elements 70C Thermostat, 128C Thermal fuse

PRODUCT NAME	DESCRIPTION	FINISH
		Nickel N
HE90	90W Heating Element With 70°C Thermostat, 127°C Thermal Fuse, Cable Length: 1.5m, 205mm Rod Length	/
HE150	150W Heating Element With 70°C Thermostat, 127°C Thermal Fuse, Cable Length: 1.5m, 300mm Rod Length	✓
HE300	300W Heating Element With 70°C Thermostat, 127°C Thermal Fuse, Cable Length: 1.5m, 450mm Rod Length	✓
HE400	400W Heating Element With 70°C Thermostat, 127°C Thermal Fuse, Cable Length: 1.5m, 550mm Rod Length	✓
HE600	600W Heating Element With 70°C Thermostat, 127°C Thermal Fuse, Cable Length: 1.5m, 760mm Rod Length	/
HE900	900W Heating Element With 70°C Thermostat, 127°C Thermal Fuse, Cable Length: 1.5m, 1050mm Rod Length	✓
HE250d	200W Dry Heating Element Kit With 150°C Thermostat, 185°C Thermal Fuse, Cable Length: 1.5m, 550mm Rod Length	/
HE300d	300W Dry Heating Element Kit With 150°C Thermostat, 185°C Thermal Fuse, Cable Length: 1.5m, 650mm Rod Length	/
HE400d	400W Dry Heating Element With Kit 150°C Thermostat, 185°C Thermal Fuse, Cable Length: 1.5m, 850mm Rod Length	/
HE600d	600W Dry Heating Element With Kit 150°C Thermostat, 185°C Thermal Fuse, Cable Length: 1.5m, 1500mm Rod Length	/
HES340	340W Heating Element, Ptc Self Regulation, Cable Length: 1.5m, 240mm Rod Length	/
HES400	400W Heating Element, Ptc Self Regulation, Cable Length: 1.5m, 240mm Rod Length	/

Analogue Heating Elements - Set Of Two Parts (The Rod & The Control Box) Class I Only

PRODUCT NAME	DESCRIPTION		FINISH	
		White RAL 9016 W	Chrome C	Nickel N
POS400	400W Poseidon Heating Element With 70°C Thermostat, 127°C Thermal Fuse, Cable Length: 150cm, 550mm Rod Length	/	/	/
POS600	600W Poseidon Heating Element With 70°C Thermostat, 127°C Thermal Fuse, Cable Length: 150cm, 760mm Rod Length	/	/	/

PRODUCT DESCRIPTION FINISH NAME

		White RAL 9016 W	Chrome C	Nickel N
AQ300	300W Aquarius Heating Element With 70°C Thermostat, 127°C Thermal Fuse, Cable Length: 150cm, 450mm Rod Length	/	/	✓
AQ600	600W Aquarius Heating Element with 70°C Thermostat, 127°C Thermal Fuse, Cable Length: 150cm, 760mm Rod Length	✓	✓	/



Analogue Heating Elements - The Contol Box And Rod Joint As One Piece, Stainless Steel Class I Only

PRODUCT NAME	DESCRIPTION	FINISH	4
		Chrome C	Nickel N
AES400	400W Dimhead Heating Element - Straight Type	/	/
AES600	600W Dimhead Heating Element - Straight Type	/	✓



Analogue Heating Elements - The Control Box And Rod Joint As One Piece, Class I Only: Mobus

PRODUCT NAME	DESCRIPTION	FINI	SH
		White RAL 9016 W	Chrome C
MB150	150W Mobus PTC Heating Element, Cable Length: 90cm, Class I Insulation	/	/
MB300	300W Mobus PTC Heating Element, Cable Length: 90cm, Class I Insulation	/	/
MB600	600W Mobus PTC Heating Element, Cable Length: 90cm, Class I Insulation	/	/



Digital Heating Elements - Set Of Two Parts (The Rod & The Control Box) Class I & Class II

PRODUCT NAME	DESCRIPTION		FINISH	
		White RAL 9016 W	Chrome C	Nickel N
STCN-1	Stoke Control Box, Bluetooth Low Energy, Class I Insulation (for UK +)	/	/	
STCN-2	Stoke Control Box, Bluetooth Low Energy, Class II Insulation (for France)	/	/	
ST150-1	150W Stoke Heating Element Rod For Stoke Control Unit, Class I Insulation (for UK+)			/
ST400-1	400W Stoke Heating Element Rod For Stoke Control Unit, Class I Insulation (for UK+)			/
ST600-1	600W Stoke Heating Element Rod For Stoke Control Unit, Class I Insulation (for UK+)			/
ST900-1	900W Stoke Heating Element Rod For Stoke Control Unit, Class I Insulation (for UK+)			/
ST150-2	150W Stoke Heating Element Rod For Stoke Control Unit, Class II Insulation (for France)			/
ST400-2	400W Stoke Heating Element Rod For Stoke Control Unit, Class II Insulation (for France)			1
ST600-2	600W Stoke Heating Element Rod For Stoke Control Unit, Class II Insulation (for France)			1
ST900-2	900W Stoke Heating Element Rod For Stoke Control Unit, Class II Insulation (for France)			/



Enables Standard Element To Be Contolled

NAME	DESCRIPTION	FINISF	1
		White RAL 9016 W	Chrome C
WPC600	600w Wall Plate Controller for Standard Heating Cartridge	/	/
P1300	16mm Pattresse Box (Supplied Min 10pcs in a Carton)	/	
P1400	25mm Pattresse Box (Supplied Min 10pcs in a Carton)	/	





PRODUCT NAME	DESCRIPTION	FINISH
		Chrome C
3BV	1/2" BSP 3Bar Valve for Electric Only Towel Rails - Nickel Plated Only	/

DUAL FUEL COMPONENTS

PRODUCT NAME DESCRIPTION RETAIL PRICE £

		White RAL 9016 W	Chrome C	Nickel N
TP	1/2" BSP T Piece For Dual Fuel Operation	/	/	✓
4w-TRV+	4 Way Radiator Valve With Thermostatic Control (White Sensor And Nickel Plated Body)			

FITTINGS

PRODUCT NAME	DESCRIPTION	RETAIL PRICE £						
		Brushed Matt S	Brushed Matt PVD GS, BS, ABS, CUS, RGS	Brushed Matt PVD Black BKS	Polished P	Polished PVD GP, BP, ABP, CUP, RGP	Polished PVD Black BKP	
90MF12	1/2" BSP Male To Female Stainless Steel Square Elbow	/	/	/	1	/	/	
180MF12S	1/2" BSP Male To Female Stainless Steel Straight 10mm (Short)	/	✓	✓	1	/	/	
180MF12L	1/2" BSP Male To Female Stainless Steel Straight 30mm (Long)	/	/	✓	1	/	✓	
180MF34S	3/4" BSP Male To Female Stainless Steel Straight 10mm	/	/	/	/	/	/	
180MF34L	3/4" BSP Male To Female Stainless Steel Straight 30mm	/	/	/	1	/	/	
180FF1234	3/4" BSP Female To 1/2" Female Stainless Steel Straight	/	✓	✓	1	/	/	
90SL	100 + 100mm Long 15mm In Diameter Elbow Stainless Steel Tube	/	/	/	/	/	1	
180SL	200mm Long 155 In Diameter Straight Stainless Steel Tube	/	/	✓	/	/	✓	

AIRVENTS & ACCESSORIES















SJA 1/2" Standard Airvent with "O" Ring -Nickel Plated Finish Available: Nickel



SJA-W 1/2" Standard Nickel Airvent with "O" Ring and White Plastic Water Diverter Finish Available: Nickel

















SJP154 1/2" Type157 Nickel Plug Flat D26 Hex 8 1/2" EPDM Finish Available: Nickel



SJPC-h 1/2" Designer Chrome Plug with "O" Ring, Finish Available: Chrome

SJA157 1/2" Type157 Nickel Airvent Flat D26 Hex 8 1/2" EPDM Nickel

C1574
Plastic Cup For Type 157 Airvent and 154 Plug 154 Plug 154 Plug 154 Plug 154 Plug 164 Plug 165 P



SPF 1/2" BSP Straight Male to 15mm Pipe Push Fit - Nickel Plated Only Finish Available: Nickel

INFINI MIRROR

Pair your beautiful Venetian or Lunar radiator with AEON's Infini Mirror, featuring a sophisticated LED inlay to create that iconic 'infinite' effect. The Infini Mirror attachment turns your vertical radiator into a multipurpose focal point, for added comfort and style.

SP+

l N

MOUNTING POS.

20 YEARS

Infinity Reflective Glass Surrounded by Blue LED Lights

PRODUCT NAME		DIMENSIONS		WALL TO FACE			AVAILABLE	FINISHES		
	Height mm	Length mm	Depth mm	mm	Brushed Matt S	Brushed Matt PVD GS, BS, ABS, CUS, RGS	Brushed Matt PVD Black BKS	Polished P	Polished PVD GP, BP, ABP, CUP, RGP	Polished PVD Black BKP
INM1826	1800	260	50	95-110	/	/	/	/	/	/
INM1836	1800	360	50	95-110	1	/	/	/	/	/
INM2026	2000	260	50	95-110	1	1	/	1	/	/
INM2036	2000	360	50	95-110	/	/	/	/	/	/



MODEL SHOWN: VEN2010-S with INM2026-S Infini Mirror (Brushed Matt)



MODEL SHOWN: LUN2005-S with INM2026-S Infini Mirror (Brushed Matt)



CLIP-ON ACCESSORIES



BHC Button Robe Hanger (Pair) Finish Available: Chrome



BHW Button Robe Hanger (Pair) Finish Available: White RAL 9016



4TB 400mm Clip-on Towel Bar for Straight Shape Multi-Rail Towel Warmer

5TB 500mm Towel Bar Straight Multi-Rail Towel Warmer

6TB 600mm Clip-on Towel Bar for Straight Shape Multi-Rail Towel Warmer

Finishes Available for all: White RAL 9016 Chrome



5TABW 500mm Towel Bar Arched Multi-Rail Towel Warmer

6TABW 600mm Clip-on Towel bar for Arched Multi-Rail Towel Warmer

Finish Available for all: White RAL 9016



5TABC 500mm Towel Bar Arched Multi-Rail Towel Warmer

6TABC 600mm Clip-on Towel bar for Arched Multi-Rail Towel Warmer

Finish Available for all: Chrome



VHW V Hook (Pair) Finish Available: White RAL 9016



VHC V Hook (Pair) Finish Available: Chrome



TPH Toilet Paper Holder Finishes Available: White RAL 9016 Chrome



TR Towel Ring Finishes Available: White RAL 9016 Chrome



DESCRIPTION

TD Towel Dryer Finishes Available White RAL 9016

BRACKETS

PRODUCT NAME White RAL 9016 W Chrome C Brushed Matt Polished MB4-st Set Of Wall Brackets For Straight Type Towel Rail (Windsor) MAB4-st Set Of Wall Brackets For Arched Type Towel Rail (Windsor) TRI4 Triangular Type: Set of 4 Brackets CIR4 Circular Type: Set of 4 Brackets Square Type: Set of 4 Brackets SQU4

FINISH

CLIP-ON ACCESSORIES

BATHROOM COLLECTION CHART

D/ (11		O 1 1		'	1011	01 17	\		
¥	TR	TD	ТРН	ВН	6TB	5TB	4TB	ACCESSORY	
•*	•*	•*	•*	•*			•*	ATILLA	
•	•		•	•*				FRONT BAR ROUP	ВС
•*	•*		•*	•*				REAR BAR GROUP, CENTRE	BOLERO
•	•	•	•	•			•	CAPADDOCIA	
•	•	•	•	•		•	•	CAT LADDER	
•*	•*	•*	•*	•*		•*	•*	COMBE	
•*	•*	•*	•*	•*		•*	•*	FATIH	
•*	•*		•*	•*				GALLANT	
•*	•*	•*	•*	•*				GALLIPOLI	
•	•		•	•				KAPTAN	
•*	•*	•*	•*	•*		•*	•*	LABREN	
•	•	•	•	•		•	•	LINX	
•	•		•	•		•	•	PETIT	
•	•		•	•				PODIUM	
•	•	•	•	•			•	POPLAR	
•*	•*	•*	•*	•*	•*	•*	•*	S-TYPE	
•	•	•	•	•			•	550mm LENGTH	SEI
•	•	•	•	•		•	•	650mm LENGTH	SEREN
•	•	•	•	•		•	•	SERHAD	
•*	•*	•*	•*	•*		•*	•*	SERIF	
•	•	•	•	•			•	SIESTA	
•*	•*	•*	•*	•*		•*	•*	TEMPEST	
•	•		•	•				400mm LENGTH	77
•	•	•	•	•			•	500mm LENGTH	TORA
•	•	•	•	•		•	•	TROGON	
•*	•*	•*	•*	•*			•*	TUBO	
•*	•*	•*	•*	•*			•*	WINDSOR	
•	•		•	•				380mm LENGTH	ZE
•	•	•	•	•			•	480mm LENGTH	ZENITH

The Accessory Is Compatible With This Radiator Or Bathroom Rail

* Accessory Requires 2M5X65S+B Pack To Fit

SSCIV PRECEIVES AND COMMENT OF THE C

2M5X65S+B is a fixing pack and is provided free of charge to specified radiators.

COMPATIBILITY CHART

SIGNATURE COLLECTION CHART

ITR ID IPH BB 6TB ITR ITPH BB 6TB ITR ITPH ITPH ITPH ITPH ITPH ITPH ITPH ITPH	4TB	ACCCESSORY ARAT E ARAT L BAMBOO WALL
•* •* •*		ARAT L
•* •* •*		BAMBOO WALL
		_, T.,
•* •* •*		DALYA E
•* •* •*		DALYA L
•* •* •*	•*(9)	VERTICAL MOUNT
•* •* •* •* •*	•*	HORIZONTAL MOUNT
•* •* •*		KARE E
•* •* •*		KARE L
• • • •		VERTICAL MOUNT
	•	HORIZONTAL MOUNT
• • • •		MADONNA
•* •* •*		MARION L
• • • • •		MERIDIEN
•* •* •*		MYSTIC E
•* •* •*		MYSTIC L
• • • • • • •	•	OTTOMAN (27 PIPES)
•* •* •* •*	•*	PEGASUS
• • •		SOFI
•* •* •* •* •*(19)		VERTICAL MOUNT
•* •* •* •* •*	•*	HORIZONTAL MOUNT
		VERTICAL MOUNT <8 PIPES/SECTIONS
• • •	•(8)	VERTICAL MOUNT >8 PIPES/SECTIONS
	•	HORIZONTAL MOUNT
•* •* •* •* •*(19)		VERTICAL MOUNT
•* •* •* •* •*	•*	HORIZONTAL MOUNT

The Accessory Is Compatible With This Radiator Or Bathroom Rail

Accessory Requires Minimum Number Of Sections (N) To Fit

2M5X65S+B is a fixing pack and is provided free of charge to specified radiators. Accessory Requires Minimum Number Of Sections (N) and 2M5X65S-B Pack To Fit

IMZA

STRIA

SUPRA Single

VENETIAN

AEON clip-on accessories come in a range of designs, and in white and chrome finishes to give you excellent choices to accessorise a radiator

FULLY ELECTRIC READY HEATED TOWEL RAIL INFORMATION

Does your space need heating but have no immediate access to an existing water-supply? AEON is proud to present our delicately designed electric towel rails - your quick and easy solution.

WHAT'S INCLUDED

Our electric towel rails are provided pre-filled with a heat transfer liquid and fitted with a compatible heating element - all that's required from your space is a standard electrical outlet.

THE PERFECT LOCATION

The AEON electric towel rail range is perfect for conservatories, listed buildings and flats, and can be fitted anywhere - from the kitchen to the bathroom.

THE 3 BAR SAFETY METHOD

At AEON, we implement a 3 Bar Safety Method for all our Electric Towel Rails.

A 3BV - 3 Bar valve is provided with every product in this range. Installing this valve will eliminate the risk of the towel rail bursting due to high pressure when heated.

The 3BV replaces the plug fitted on top of one of your towel rail's uprights. You should not remove this plug until the towel rail is fitted upright onto the wall, to avoid leakage. Fit the 3BV before heating your towel rail for the first time.

Upgrade a Fully Electric Ready Towel Rail with a heating element or wall plate.

UPGRADE ACCESSORIES:

Mobus Heating Element MB-C Chrome MB-W White Stoke Heating Element ST-C Chrome ST-W White 600 Wall Plate Controller For Standard Heating Element WPC600C Chrome WPC600W White





STAINLESS STEEL FINISHES

We have expanded our range of Stainless Steel finishes to include some beautiful Physical Vapour Deposition (PVD) options, all available in both Brushed Matt and Polished formats.



Brushed Matt Stainless Steel Finish



Polished Stainless Steel Finish



GS Gold Brushed Matt PVD Stainless Steel Finish



BKS Black Brushed Matt PVD Stainless Steel Finish



Bronze Brushed Matt PVD Stainless Steel Finish



Antique Bronze Brushed Matt PVD Stainless Steel Finish



CUS Copper Brushed Matt PVD Stainless Steel Finish



RGS Rose Gold Brushed Matt PVD Stainless Steel Finish



GΡ Gold Polished PVD Stainless Steel Finish



BKP Black Polished PVD Stainless Steel Finish



ВР Bronze Polished PVD Stainless Steel Finish



ABP Antique Bronze Polished PVD Stainless Steel Finish



Copper Polished PVD Stainless Steel Finish



RGP Rose Gold Polished PVD Stainless Steel Finish

The colours depicted on this chart are for guidance only. The displayed colour will depend on the print.

Not all colours and finishes can be shown accurately; however, we have tried to provide a good representation. The finished colour, therefore, may not be as shown here.

Finish Represented On Opposite Page: Stile ST512-7-ABS (Antique Bronze Brushed Matt Plated)

BASIC HEAT LOSS CALCULATOR

The AEON Basic Heat Loss Calculator is provided as a guideline to estimate a suitable radiator output that will keep your room at an efficient yet comfortable temperature.

According to EN442, inlet water temperature of 75°C, outlet water temperature of 65°C, and room temperature of 20°C are assumed. All heat output figures shown in our publications are aligned to EN442.

The total heat output of the radiator you choose must compensate for the heat loss of your room, so that it will maintain the interior temperature at 20°C. The following calculation will give you an indication of your heat loss. If you have limited wall space or a very large room, you can install more than one radiator per room.

It is advisable to locate radiators near windows and doors, where heat loss is highest.

MEASURE YOUR LIVING ROOM IN METRES:

Height _m: Length_m: Depth_m

ie: H:2.64m, L:3.65m, D:4.94m

CALCULATE THE VOLUME OF THE ROOM:

 $H \times L \times D = cubic metres$

ie: $2.64 \times 3.65 \times 4.94 = 47.60$ cubic metres

MULTIPLY BY A COEFFICIENT FOR EACH DESIRED ROOM TEMPERATURE:

42: bedrooms (to achieve 18°C)

52: bathrooms, wc, living, study, dining etc (to achieve 21°C)

IN OUR FXAMPLE:

The living room (52): $47.60 \times 52 = 2475$ watts

The heat loss in the living room is 2475 watts, but we need to consider the following factors for a better result - we need to add 10% for every factor given here below:

- Outside walls: if it is a corner room, calculate two outside walls, which means (10% and 10%)
- Northern aspect room
- Ceiling height more than 2.7m
- Excessively large windows
- Single glaze
- Outside temperature assumed as -1°C, but if you would like to assume -2°C add 10%, -4°C add another 10%, -10°C add another 10%

IN OUR EXAMPLE, WE HAVE:

One outside wall, and one excessive window.

 $2475 \times 1.1 \times 1.1 = 2970$ watts or 2554 kcal or 10144 btu - the final heat loss calculation.

QUALITY & PERFORMANCE

QUALITY AND TECHNOLOGY

AEON towel radiators are manufactured using the most technically advanced, modern equipment and tested to EN442, the harmonised European Standard.

Heat outputs in this brochure are certified by the independent testing authority - HKL Laboratories of Stuttgart in Germany.

CERTIFICATION

AEON radiators carry the BS kitemark, which certifies independent approval of heat output to BS EN442 and verifies production under BS ISO 9000 quality system.

ENERGY AND ENVIRONMENT

The efficient use of energy and materials is a constant objective of AEON and a highly qualified team of design and production engineers constantly reviews opportunities for improvement.

WATER TREATMENT

The manufacturer's warranty will only be valid if radiators are installed in accordance with BS 5449 section 5 'Commissioning'.

Please call for further AEON terms and conditions of sale.

THE AEON COLLECTION

All the products are manufactured out of 100% stainless steel* ensuring that the AEON Collection will keep their good looks for as long as the name suggests.

Our commitment to quality is backed by a 20-year warranty for the stainless steel collection and 10-year warranty for the aluminium collection.

Radiators are supplied with brackets, blanking plugs, airvents, fixing screws, rawl plugs, airvent key and 1/2" connections.

*Not applicable to Rende (mild steel core)

Heat output listed in this brochure as 75/65/20°C with Delta T of 50°C, means 75°C inlet water temperature, 65°C outlet water temperature and 20°C room temperature.

AEON stainless steel radiators can be used in both direct (open circuit) and indirect (closed circuit) applications. Open systems are supplied by special order only at a small additional cost. Closed systems are available from stock.

Radiators are finished in brushed satin chrome stainless steel with no coating or treatment.

AEON POLICY

Ownership and property rights of the designs in this publication belong to AEON and are registered in the UK and major trade mark and design registry offices worldwide.

The complete AEON range is not limited to the content of this brochure, additional products launched between publications will appear on our website: www.aeon.uk.com

DELIVERY AND RECEIPT OF YOUR GOODS

Do not book your plumber until goods have been delivered and checked.

DATE OF DELIVERY

For items in stock, a suitable delivery date should be arranged at time of order.

For out-of-stock items, an estimated delivery time will be stated on the invoice/receipt.

Please note that the estimated delivery date does not form part of the contract.

TIME OF DELIVERY

Standard service is any time between 9am and 5pm. Timed deliveries can be made but at an extra cost.

In some instances it may therefore be more convenient to have items delivered to a work address where someone is present to sign for them. In the unlikely event that goods do not arrive before 5pm (for standard service, or the relevant time for a timed delivery), please let us know the following or same day.

MEETING THE DELIVERY

Someone will need to be at the delivery address on the day of delivery.

Outside packaging should be inspected before signing the delivery note*. If there is no-one available to sign for delivery, arrangements will be made to re-deliver at an additional cost to the customer.

*If parcels are damaged or have been tampered with in any way they should not be signed for unless marked 'DAMAGED' or 'SHORT DELIVERED'.

No claim for damage in transit or shortage will be accepted if signed for 'RECEIVED IN GOOD CONDITION' or 'UNCHECKED' or 'NOT EXAMINED'.

Please note that, due to Health and Safety legislation, the driver is only allowed to deliver radiators to the nearest hard standing (pavement or driveway) and is not required to carry the radiators up any steps.

Where a radiator is too large or heavy for one man to handle safely, please ensure someone is available at the delivery address to assist the driver.

WITHIN 24 HOURS OF RECEIVING RADIATORS

Please unwrap and thoroughly inspect goods. Any visible fault or imperfection (or missing parts) must be reported to AEON within one working day (24 hours) of receipt to enable us to send a replacement, otherwise goods shall be deemed to be acceptable.

A content sheet will be enclosed in the box with the radiator to enable you to check that all parts are present.

In the unlikely event that your radiator is visibly faulty, please ensure that you retain all the original packaging. We cannot accept back any radiator on the grounds of visible damage or visible fault if it has been plumbed in.

PIPE CENTRES

We can provide information on the exact position of pipework for any of our radiators.

This means the pipework can be installed before you receive your radiators. Please call if you require these measurements.

GLOSSARY

BTU	The BTU (British Thermal Unit) is the standard measurement used to define the amount of heat output of any heating appliance.
WATTS	Is another measurement for heat output, 1-watt converts to 3.412 BTU per hour.
Δ T 50	Delta T or Δ T 50 represents the difference between two temperatures - e.g. between a radiator and a room. It is is the current European testing standard.
HEAT LOSS	Is the measure of heat a room loses, which is consequently an important calculation when determining what sized radiator is required to heat a space to the correct level.
WARRANTY	Our commitment to quality is backed by a 20-year warranty for the stainless steel collection, a 10-year warranty for the aluminium collection and 12-months for the Fully Electric Ready collection. Further details available on request.
PRODUCT CODE	Is the unique identification code for all AEON products - this is used when ordering or inquiring about products.
RAL	A European wide colour matching system. Where this symbol is displayed, radiators are available in RAL colour chart options.
FINISH	The finish refers to the appearance of the stainless steel radiator. This finish is stated on the catalogue product page. The back surface of the "Polished Radiators" which are only mounted onto the wall is always Brushed Matt as the backside faces the wall except for Free Standing models.
TECHNICAL DRAWING	The technical drawing refers to the outlined illustration for each radiator size. The technical data illustrates how the radiator needs to be fitted including dimension, distance and bracket information. Please note, not all technical drawings for every radiator is in this catalogue. Please contact us for specific technical drawings.
EN 442	EN 442 is the European standard which defines the manufacturing standards for radiators and convectors which operate at temperatures of less than 120°C. The standard defines the type of steel which must be used, the type of pressure testing which must be carried out and the accuracy of the heat outputs quoted in all AEON literature.
ISO 9001	Is a set of International regulations related to quality management systems.
ISO 14001	Is a set of International regulations related to the environment.
FULLY ELECTRIC	Provided pre-filed with a heat transfer liquid and fitted with a compatible heating element.
Е	Electric Only towel rail or radiator.
Н	Hot Water only towel rail or radiator.
D	Dual Fuel; which is both electric in summer and central heating hot water in winter.
DELIVERY	Special Made To Order and bespoke items: These are hand-made with a lead time of 6-8 weeks. Stocked items are available with faster delivery.
PIPE CENTRE	Pipe centre measurements are incorporating pair of valve distance of 45mm each where applicable.

TERMS & CONDITIONS OF SALE

The Buyer's attention is in particular drawn to the provisions of condition 10

- Interpretation
 The definitions and rules of interpretation in this condition apply in these conditions.
 Buyer: the person, firm or company who purchases the Goods from the Seller.
 Contract any contract between the Seller and the Buyer for the sale and purchase of the Goods, incorporating these conditions. Delivery Point: the place where delivery of the Goods is to take place under conditions.

 Delivery Point: the place where delivery of the Goods is to take place under condition 4. Goods: any goads agreed in the Contract to be supplied to the Buyer by the Seller (inclusion any part or parts of them).

 Seller: Place: Limited trading as Illinatives American Sellers (inclusions).
- only part of parts of them). Seller: Pitass Limited trading as Ultraheat, Aeon, or TIME, TIME Cables, TIME LED, TIME Cable Clips, TIME panel light, et as well as trading as TIME (registered in England and Wales with company number 02:005-544).
- . on: any specification for the Goods, including any related plans and drawings, that

- 1.7 Specification: any specification for the Goods, including any related plans and drawings, that is agreed by the Buyer and the Seller.

 1.8 Words in the singular include the plural and in the plural include the singular.

 1.9 Areference to one gender includes a reference to the other gender.

 1.10 Condition headings do not affect the interpretation of these conditions.

 1.11 Areference to a statular or statulary provision is a reference to such statule or provision as amended or re-enacted. A reference to a statular or statulary provision, as amended or re-enacted.

 1.12 Any phrase introduced by the terms including, include, in particular or similar expression shall be construed as illustrative and shall not limit the sense of the words preceding those terms.

 1.13 A reference to writing or written includes faxes and e-mails.

- Application of these conditions
 Subject to any variation under conditions 2.3 the Contract shall be on these conditions to the exclusion of
 all other terms and conditions (including any terms or conditions which the Buyer purports to apply under
 any purchase order, confirmation of order, Specification or other document) or which are implied by trade,
 costom or course of dealing.
 No terms or conditions endoses on, delivered with or contained in the Buyer's purchase order,
 confirmation of order, Specification or other document shall form part of the Contract.
 These conditions apply to all the Selfer's sales and any variation to these conditions and any
 representations about the Goods shall have no effect unless expressly appear in writing and signed by
 a director of the Selfer. The Buyer acknowledges that it has not relied on any statement, promise
 or representation made or given by or on barder of the Selfer which is not set out in the Contract.
 Each order or acceptance of a quotation for Goods by the Buyer from the Selfer shall be deemed to be and
 first by the Buyer to tay Goods subject to these conditions.
 No other placed by the Selfer or of earning the Selfer delivers the Goods to the Buyer.
 The Buyer shall ensure that the terms of its order and any applicable Specification are complete and
 accurate.
- 2.5
- accurate.
 Any quotation is given on the basis that no Contract shall come into existence until the Seller despatches an acknowledgement of order to the Buyer or (if earlier) the Seller delivers the Goods to the Buyer. Any quotation is valid for a period of 30 days only from its date, provided that the Seller has not previously withind any.
- The quantity and description of the Goods shall be as set out in the Seller's quotation or acknowledgement
- The quantity and description of the Goods shall be as set out in the Seller's quotation or acknowledgement of order.

 The quantity and description of the Goods shall be as set out in the Seller's quotation or acknowledgement of order.

 All samples, drawings, descriptive matter, Specifications and advertising issued by the Seller and any descriptions or illustrations contained in the Seller's catalogues or brochuses are issued or published for the selle purpose of giving an approximate idea of the Goods described in them. They shall not form part of the Contract and no sale is a sale by sample.

 To the eatent that the Goods are to be manufactured in accordance with a Specification supplied by the Buyer, the Buyer shall indemnify the Seller against all liabilities, costs, expenses, diamages and lossess (including any direct, indirect or consequential losses, loss of profit, loss of reputation and illustrates, penalties and legal and other professional costs and expenses justified or incurred by the Seller is connection with any claim made against the Seller for actual or allegal entire to the Specification. This condition 3.3 stall survive termination of the Contract.

 The Seller reserves the right to amend the Specification if required by any applicable statutory or requisitor regularement. If such amendments will materially change the nature or quality of the Goods, the Seller shall notify the Buyer who may then terminate the Contract.

- Delivery
 Unless otherwise agreed in writing by the Seller, delivery of the Goods shall take place at the
 Seller's place of business.
 Delivery is completed on the completion of loading of the Goods at the Delivery Point.
 The Buyer shall take delivery of the Goods within 10 days of the Seller giving notice that the
 Goods are ready for delivery.
 Any dates specified by the Seller for delivery of the Goods are intended to be an estimate (and
 not of the assence) and time for delivery shall not be made of the essence by notice. If no dates are so
 specified, delivery shall be within a reasonable time.
 Subject to the other provisions of these conditions, the Seller shall not be lable for any direct,
 indirect or consequential loss (all times of which terms include, without limitation, pure
 economic loss, loss of profits, loss of husiness, depletion of goodwill and similar loss), costs,
 damages, charges or expenses caused directly or indirectly by any delay in the delivery of the Goods
 (even if caused by the Seller's negligence), nor shall any delay entitle the Buyer to terminate or rescribt the
 Contract unless such delay exceded 150 days.
 If for any reason the Buyer falls to take or accept delivery of my of the Goods within 10 days of the Seller
 giving in notice that the Goods are ready for delivery, or the Seller is unable to deliver the Goods on time
 because the Buyer has not provided appropriate
- instructions, documents, licences or authorisations: risk in the Goods shall pass to the Buyer (including for loss or damage caused by the Seller's

- I was in use booos shall pass to the Buyer (including for loss or damage caused by the Seller's negligenoch; the Goods hall be deemed to have been delivered at 9.00 am on the tenth day after the day on which the Seller most line the Buyer that the Goods were ready for delivery, and the Seller may store the Goods until delivery, whereupon the Buyer shall be label for all related costs and expenses (including, without limitation, storage and insurance). If 10 days after the day on which the Seller most light begiver that the Goods were ready for delivery the Buyer has not taken or accepted delivery of them, the Seller mays, as an alternative or in addition this rights under condition 4.6(c), reader of ortherwise dispose of part or all of the Goods and, after deductin reasonable storage and selling costs, account to the Buyer for any excess over the price of the Goods.

 The Buyer shall provide at the Delivery Point and at its expense adequate and appropriate equipment and manual labour for loading the Goods. The Seller's exhelic for for loading the Goods. The Seller's exhelic for, nor carry Goods up staps.

- (b) carry Goods up steps. 4.9 The Seller may deliver the Goods by separate instalments. Each separate instalment shall be invoiced and paid for in accordance with the provisions of the Contract. Any delay in delivery or defect in an instalment shall not entitle the Buyer to cancel any other instalment. 4.10 Each instalment shall be a separate Contract and no cancellation or termination of any one Contract.
- relating to an installment shall entitle the Buyer to repudiate or cancel any other Contract or installment shall entitle the Buyer to repudiate or cancel any other Contract or inst fulless the Buyer has ordered and paid for a special timed delivery at a time and place agreed by the Seller, the time of delivery shall be at any time on the date of delivery between 8am and 5pm.
- 4.12 The Buyer or its representative shall attend at the Delivery Point on the date and at the time of delivery and shalt.

 (a) forthwith inspect the outside of all packages before signing the delivery note on which note the inspector shall record all and any damage or short delivery; and (b) within 24 hours of delivery;

 (i) unpack and thoroughly inspect the Goods received; and (d) check the Goods received; and (ii) report forthwith to the Seller any visible faults or imperfections and any missing Goods or parts thereof; and

- retain the packaging and delivery documentation of any faulty or imperfect Goods for inspection by the Seller: and
- uy une seiner, alm on the property of the person to install, adapt, sell or dispose of) any Goods which the Buyer and/or the person inspecting the delivered Goods has found to be faulty, imperfect or incomplete.
- Non-delivery
 The quantity of any consignment of Goods as recorded by the Seller on despatch from the Seller's place
 of business shall be conclusive evidence of the quantity received by the Buyer on delivery unless the Buyer
 can provide conclusive evidence proving the contrary.
 The Seller shall nobe Islaide for any non-delivery of Goods (even if caused by the Seller's negligence)
 unless the Buyer gives written notice to the Seller of the non-delivery within 4 days of the date when the
 Goods would in the ordinary course of events have been received.
 Any liability of the Seller for non-delivery of the Goods shall be limited to replacing the Goods within a
 reasonable time or issuing a credit note at the pro rata Contract rate against any invoice raised for such
 Conds.

- Risk/title
 The Goods are at the risk of the Buyer from the time of delivery.

 All Goods supplied by the Seller free of charge remain at all times the property of the Seller unless and until the Seller has agreed in writing to sell such Goods to the Buyer and has received payment in full in accordance with sub-condition of Sellow's. Samples supplied by the Seller free of transp may be used for display purposes only and shall be returned (at the Buyer's expense) to the Seller complete and in sales condition within 3 months of delivery unless a langer period has been agreed in writing by the Seller.

 Ownership of the Goods shall not pass to the Beyer until the Seller has received in full (in cash the Goods), and all owner due to it in respect of:

 the Goods, and all owner due to it in respect of:

- the Goods; and all other sums which are or which become due to the Seller from the Buyer on any account. Until ownership of the Goods has passed to the Buyer, the Buyer shall: hold the Goods on a fluciary basis as the Seller's baller; store the Goods (at no cost to the Seller) separately from all other goods of the Buyer or any third party in such a way that they remain readily identifiable as the Seller's property; not destory, deface or obscure any identifying mark or packaging on or relating to the Goods; maintain the Goods in satisfactory condition and keep them insured on the Seller's behalf for their full price against all risks to the reasonable satisfaction of the Seller from the date of delivery. On request the Buyer shall produce the policy of insurance to the Seller; notify the Seller immediately if it becomes subject to any of the events listed in condition 6.6; and give the Seller such information relating to the Goods as the Seller may require from time to time. The Buyer may resell the Goods before ownership has passed to it solely on the following conditions:

- any sale shall be effected in the ordinary course of the Buyer's business at full market value;
 It does so as principal and not as the Selier's apent; and
 ownership of the Goods shall pass from the Selier to the Buyer immediately before the time
 at which resale by the Buyer occurs.
 The Buyer's right proposession of the Goods shall terminate immediately before the time at which resale by the Buyer or cours.
 The Buyer's right proposession of the Goods shall terminate immediately before the state of the Buyer shall be considered to the Selier to Sel

- 10 require reliabyer to exercise of a social sin spossession time ratio to seen resout, or invokacily incorporated into another product, and 10.1 If the Boyer fails to do so promptly, either any premises of the Boyer or of any third party where the Goods Sin Tes Seller shall be entitled for recover payment for the Goods notwithstanding that ownership of any of the Goods not a passed from the Seller.

 8.3 The Seller sharts the Seller, its gents and employees an irrevocable lecence at any time to enter any permises where the Goods are or may be stored in order to inspect them, or, where the Buyer's right to possession has terminated, the Deury and the Buyer's right to possession that the reminated, the Buyer are shall be offerent of have sold all goods of the kind odd by the Seller's to the Buyer in the order in which they were involced to the Buyer.

 6.11 On termination or the Contract, howevour caused, the Seller's but not the Buyer's rights contained in this

- Price
 Unless otherwise agreed by the Seller in writing, the price for the Goods shall be the price set
 out in the Seller's price list published on the date of delivery or deemed delivery.
 The price for the Goods shall be:

- The price for the Goods shall be:

 exclusive of any value added tax (VAT), which the Buyer shall additionally be liable to pay to
 the Seller at the prevailing rate, subject to the receipt of a vail VAT invoice; and
 exclusive of all costs or charges in relation to parkaging, loading, unleading, carriage and neurance, all of
 which amounts the Buyer shall pay in addition when it is even to pay for the Goods provided that in respect
 of Goods delivered within Great British the price of Goods shall include:
 packaging, loading, unloading, and an element of insurance cover (for details of which cover please
 contact the Seller; and

- contact the Seller); and (for each order that is confirmed by the Seller to exceed its minimum order quantity in spece of that product type and delivery destination) the cost of carriage. The Seller may, by giving notice to the Buyer at any time before delivery, increase the price of the Goods to reflect any increase in the cost of the Goods to the data on increase in the cost of the Goods that is due to:
 any request by the Buyer to change the delivery date(s), quantities or types of Goods ordered, or the Specification; or
- Specification; or any delay caused by any instructions of the Buyer or failure of the Buyer to give the Seller adequate or accurate information or instructions.

- Payment
 Lines otherwise agreed, the Buyer shall pay in full the price for the Goods in pounds sterling
 (ISBP) or other currency as indicated on the invoice or proforms at the time of placing its order
 with the Seller. Any payment deferral, rectin repront payment discount terms granted
 to the Buyer by the Seller may be changed or cancelled at any time.
 Sulpict to condition 8.4, payment of the full balance of the price for the Goods is due in pounds sterling on
 the due date as stated on the invoice.
 Time for payment shall be of the essence.
 No payment shall be deemed to have been received until the Seller has received cleared funds.
 All payments payable to the Seller under the Contract shall become due immediately on its termination,
 howsoever caused, despite any other provision.
 The Buyer shall make all payments due under the Contract in full without any deduction whether by
 way of set-off, countercisim, discount, abatement or otherwise unless the Buyer has a valid court order
 requiring an amount equal to such deduction to be paid by the Seller to the Buyer. The Seller may at any
 time, without limiting any other rights or remedies it may have, set-off any amount owing to it by the
 Buyer against any amount payable by the Seller to the Buyer, and any amount payable by the Seller to the Buyer against any amount payable by the Seller to the Buyer against any amount payable by the Seller to the Buyer.
- time, without limiting any other rights or remedies it may have, set-off any amount owing to it by the Buyer against any amount payable by the Seller to the Buyer. If the Buyer fails to pay the Seller any sum due pursuant to the Contract, the Buyer shall be liable to pay interest to the Seller on such sum from the due date for poyment at the annual rate of 4% above the base lending rate from time to time of Barciaps Bank, accruing on a daily basis until payment is made, whether before or after any judgment. The Buyer shall pay he interest beginer with the overeid amount. The Seller reserves the right to elect to claim interest and late payment compensation under the Late Payment of Commercial Debts; lettered jet 4198.
- Should the Seller be required to enforce the terms of the Contract against the Buyer (including, without limitation, to recover the price of the Goods) then the Buyer will inder the Seller against all costs and expenses (including professional and legal costs and exp the Seller against all costs and expenses (including professional and legal costs and expenses on a full indemnity basis) suffered or incurred by the Seller arising out of or in connection with the Seller enforcing the terms of the Contract.
- 9. 9.1
- Quality
 Where the Seller is not the manufacturer of the Goods, the Seller shall endeavour to transfer to the Buyer
 the benefit of any warranty or guarantee given to the Seller.

 The Seller warrants that (subject to the other provisions of these conditions):
 on delivery, and for a period of 12 consists from the date of delivery (Warranty Period), the Goods shall:
 conform in all material respects with their description and any applicable Specification;
 be fee the form entired defects in design, material and overdamenship;
 be of satisfactory quality within the meaning of the Sale of Goods Act Pelny Quality within the meaning of the Sole of Goods Act Pelny Quality within the meaning of the Cooks are being Dought if the Buyer had made
 her escandable if the any particular purpose for which the Goods are being Dought if the Buyer had made

- be of satisfactory quality within the meaning of the Sale of Goods A 1979; and be reasonably fire Army particular purpose for which the Goods are being bought if the Buyer had made known that purpose to the Seller in writing and the Seller has confirmed in writing that it is reasonable for the Buyer to rely on the skill and judgement of the Seller; and on delivery, the products shall be free from material defects resulting from faulty manufacture or workmarship; for the following periods:

 Bectrical only or due the advanture and excellent accessories: 1, 2, 3 or 5 years, as stated in the literature provided with

- LED lamps, fittings and associated accessories: 1, 2, 3 or 5 years, as stated in the illerature provided with the product at the point of sale, but the product at the point of sale, Water Treatment Products Magnetic Filter and Electories Scale Reducer 2 Years and elleway, and for a period of 5 years from the date of delivery, Ultraheat Premier Range, (excluding Coods falling within the foregoing conditions 9.2(b)) shall be free from material defects resulting from faulty manufacture or verofinanchip; and on delivery, and for a period of 10 years from the date of delivery, Ultraheat Compact 4, and Ultraheat Premier Alumnium radaturs, (excluding Goods falling within the foregoing conditions 9.2(b) or (c)) shall be free from material defects resulting from faulty manufacture or verofinanchip; and on delivery, and for a period of 20 years from the date of delivery, conditional warranty on Aeon Stainless steel products (excluding Goods falling within the foregoing conditions 9.2(b), (c) or (d) shall be free from leidage resulting from material defects due to faulty manufacture or verofinanchip; (Conditional means we would need to be informed if the system is an open system that is fed by mains water or direct hot vater cylinders.
- www. water cylinder).

 on delivery, and for a period of 10 years from the date of delivery, conditional warranty on Aeon Alumini products (excluding Goods falling within the foreigning conditions 9.2(b), (c), (d) or (e) shall be free from leakage resulting from material defects due to faulty manufacture or workmanship (Conditional measure we would need to be informed if the system is an open system that is fed by mains water or direct hot water cylinder).

 The Selter shall not be liable for a harvesh of according

- water cylinder). The Seler shall not be liable for a breach of any of the warranties in condition 9.2 unless: the Buyer has compiled with its obligations under these terms and conditions, in particular without limitation the Buyer's obligations pursuant to condition 4.12 solve to inspect all Goods upon and immedi ately following delivery and notify the Seller promptly and in full of faulty, imperfect or incompilete Goods;
- seep nouvernal secured and usual value seems promptly and in us or launy, imperiest of incomplete shoots; and the Buyer gives written notice of the decent to the Seller during the applicable work of condition 9.2 and, if the effect to the Seller during the applicable work of comply with the warranties in condition 9.2, and, if the defect is as a result of damage in transit to the carrier, within 3 days of the time when the Buyer discovers or cought to have discovered the defect, and the Seller's agree are associated opportunity after receiving the notice of examining such Goods and the buyer (if asked to do so by the Seller's please of business at the Seller's scost for the examination to take place there.

 The Seller shall not be labele for a breach of any of the warranties in condition 9.2 if: the Buyer makes any further use of such Goods after giving such notice; or the defect arises because the Buyer falled to follow the Seller's or or or written instructions as to the storage, installation, commissioning, use or maintenance of the Goods or (if there are none) good trade practice; or

- good trade practice; or the serial numbers on the Goods have been removed, erased, concealed or for any other reason are

- unavailable; or the defect in question arises in whole or in part from reasonable wear and tear, wilful damage, negligence or abnormal storage or working conditions; or the Goods have not been installed with reasonable competence and in accordance with the best industry standards in the UK for professional installation of heating and plumbing goods; or the Buyer alters or repairs and, bodde without the written consent of the Seller; or the delict arises as a result of the Seller following any drawing, design of Specification supplied by the
- Buyer, or the Goods differ from their description or the Specification as a result of changes made to ensure they comply with applicable statutory or regulatory requirements. Subject to condition 9.4 and or of the Goods of not conform with either of the warrantie in condition 9.5 and so the sold of the Goods of the defective party or return the price of such Goods of the part of such Goods at the por rata Contract rate provided that, if the Seller's sorquests, the Buyer of the Seller's sorgeness, return the Goods of the part of such Goods which is
- .., ective to the Seller. detective to the Seller.

 9.6 If the Seller compiles with condition 9.5 it shall have no further liability for a breach of any of the warranties in condition 9.2 in respect of such Goods.

 9.7 Any Goods replaced shall be

- on these terms for the unexpired portion of the applicable warranty period set out in condition 9.2.

 The terms implied by sections 13 to 15 of the Sale of Goods Act 1979 are, to the fullest extent pe by law, excluded from the Contract.

 9.9 These conditions shall also by bar wreaired or replacement Goods supplied by the Seller.

- Limitation of liability
 Subject to condition 4, condition 5 and condition 9, the following provisions set out the entire
 financial liability of the Seller (including any liability for the acts or omissions of its employees,
 agents and sub-contractors) to the Buyer in respect of:
 any treach of these conditions;
 any use made or resale by the Buyer of any of the Goods, or of any product incorporating any of the
- any representation, statement or tortious act or omission including negligence arising under or in connection with the Contract.
- or in connection with the Contract.

 All warranties, conditions and other terms implied by statute or common law (save for the conditions implied by section 12 of the Sale of Goods Act 1979) are, to the fullest extent permitted by law, excluded from the Contract.
- 10.3 Nothing in these conditions excludes or limits the liability of the Seller:
 (a) for death or personal injury caused by the Seller's negligence, or the negligence of its employees, agents or sub-contractors; or

- (a) for death or personal injury caused by the Seller's negligence, or the negligence of its employees, agents or sub-contractors or (
) under section 2(3) of the Consumer Protection Act 1987; or (
) to ray matter which it would be illegal for the Seller to exclude or attempt to exclude its liability; or (
) for fraud or fraudulent misrepresentation. (
) Seller to southin 102 and control to (103 diding) engligence or breach of statutory duty), misrepresentation to the control to (103 diding) engligence or breach of statutory duty), misrepresentation to the control to (103 diding) engligence or breach of statutory duty), misrepresentation to the control to (103 diding) engligence or breach of statutory duty), misrepresentation to the control to (103 diding) engligence) and (103 diding) engligence) with carried to the Control to (103 diding) engligence), breach of statutory duty, or otherwise. (
) The Buyer schowoldeges and agrees that it is a business customer by virtue of the Goods being received by it for business purposes.

 (A) If he Buyer schowoldeges and agrees that:

 (a) It has read and fully understood the limitations and exclusions of the obligations and liabilities of the Selfer select of three courties of the Selfer select of three coordinates.

- shad read who halfy shoot-allood is unamanded in the Selfer set out it here conditions; it has firely agreed to the here conditions; it has firely agreed to the here of the Selfer set of the S
- Assignment

 The Seller may at any time assign, transfer, mortgage, charge, sub-contract, declare a trust over or deal in any other manner with any or all of its rights or obligations under the Contract or any part of it to any person, firm or company.

 21 the Buyer shall not be entitled to assign, transfer, mortgage, charge, sub-contract, declare a trust over or otherwise deal in any other manner with any or all of its rights or obligations under the Contract or any part of it without the prior written consent of the Seller.
- Termination
 Without liming its other rights or remedies, the Selier may terminate the Contract with immediate effect
 by glying written notice to the Buyer if:
 the Buyer commits a material breach of any term of the Contract and (if such breach is remediable) fails to
 remedy that breach within 14 days of the Buyer being notified in writing to do so;
 the Buyer takes any step or action in connection with those events set out in condition 6.6;
 the Buyer takes any step or action in inconnection with those events and curry on all or a substantial
 the Buyer suspends, threatens to suspend, cases or threatens to dease the curry on all or a substantial

- (c) the Buyer suspends, threatens to suspend, ceases or threatens to cease to carry on all or a substantial part of its business; or (d) the Buyer's financial position deteriorates to such an extent that in the Seller's opinion the Buyer's capability to deequalety fulfill its obligations under the Contract has been placed in joopardy.

 12.2 Without limiting its other rights or remedies, the Seller may terminate the Contract with immediate effect by giving written notice to the Buyer's it the Buyer lists to pay any amount due under the Contract on the due date for payment.

 12.3 Termination of the Contract shall not affect any of the parties' rights and remedies that have accrued as at a remedien of the Contract to be called damages in respect of any breach of this Contract that existed at or before the date of termination.

 12.4 Any provision of the Contract that expressly or by implication is intended to come into or continuation in force on or after termination shall remain in full force and effect.

- Force majeure

 The Seller reserves the right to defer the date of delivery or to cancel the Contract or reduce the volume
 of the Goods ordered by the Buyer (without liability to the Buyer) if it is prevented from or delayed in
 the carrying on of the business due to circumstances beyond the reason also control of the Seller including
 without limitation, acts of God, governmental actions, war or national emergency, acts of terrorism,
 protests, frict, civil commotion, fire, opelosion, flood, optientic, job'c-utils, strikes or other labour disputes
 (whether or not relating to either party's workforce), or restraints or delays affecting carriers or inability
 (whether or not relating to either party's workforce), or restraints or delays affecting carriers or inability
 or delay in obtaining, apupties of designate or autilate materials, provided that, the event in question
 continues for a continuous period in excess of 90 days, the Buyer shall be entitled to give notice in writing
 to the Seller to terminate the Corrizact.
- Entire agreement
 The Contract constitutes the entire agreement between the parties and supersedes and extinguishes
 all previous agreements, promises, assurances, warranties, representations and understandings between
 them, whether written or oral, relating to its subject matter.
- 15. General
 15. General
 16.1 Each right or remedy of the Seller under the Contract is without prejudice to any other right or remedy of the Seller whether under the Contract or not.
 15.2 If any provision or part-provision of the Contract is found by any court, tribunal or administrative body of competent jurisdiction to be wholly or party lilegal, invalid, void, voidable, unenforceability or unreasonable it shall to the extent of such lilegality, invalidity, voidness, voidability, unenforceability or unreasonable issues of severable and the remaining provision or the Contract and the remainder of such provision shall continue in full force and effect. In such circumstances, the parties shall negotiate in good faith to amend such provision or part-provisions on that, as amended, it is legal, valid and enforceable and, to the greatest extent possible, achieves the intended commercial result of the original provision or part-provision.
- enforceable and, to the greatest extent possible, achieves the intended commercial result of the original provision or part-provision. Failure or delay by the Seller in enforcing or partially enforcing any provision of the Contract shall not be construed as a walver of any of its rights under the Contract, nor shall it prevent or restrict the further exercise of that or any other right or remedy. Any valver by the Seller of any breach of, or any default under, any provision of the Contract by the Buyer shall not be deemed a walver of any subsequent breach or default and shall in no way affect the other tense of the Contract.
- shall not be deemed a waiver of any subsequent breach or offsatul and shall in no way affect the other terms of the Contract.

 15.5 The parties to the Contract of not intend that any term of the Contract shall be enforceable by virtue of the Contracts (Rights of Third Parties) Act 1999 by any person that is not a party to it.

 15.6 The formation, existence, construction, performance, validity and all aspects of the Contract shall be governed by Egnish haw and the parties submit to the excitive jurification of the English courts in relation to the settlement of any dispute or claim (including non-contractual disputes or claims) arising out of or in connection with the Contract.

- Communications

 1. All communications between the parties about the Contract shall be in writing and delivered by hand or sent by pre-paid first class post or sent by fax or e-mail:
 (in case of communications to the Seller) to far registered office or such changed address as shall be notified to the buyer by the Seller; (in the case of the communications the Buyer) to the registered office of the addresses (if it is a (in the case of the communications the Buyer) to the registered office of the addresses (if it is a not be contract or such changed and any address of the Buyer set out in any document which forms part of the Contract or such other address as a hable the ordified to the Seller by the Buyer.

 2. Communications shall be reemed to have been received:
 if sent by pre-paid first class post, but does leave the paid of the seller by the S

Terms and conditions are available as a PDF file upon request. Alternatively, they can be downloaded f





NEON

AEON is the heating division of Pitacs Limited

Bradbourne Point, Bradbourne Drive, Tilbrook, Milton Keynes Buckinghamshire, MK7 8AT United Kingdom

> T: +44 (0)1908 271155 F: +44 (0)1908 640017 E: aeon@pitacs.com W: www.aeon.uk.com



AEON-CAT-AUG2021